

Eryn

113 lbs / 51 kg

MODEL 267

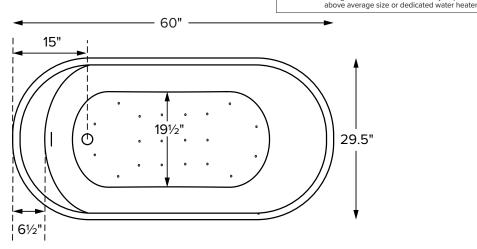
60" x 29.5" x 22"

FREESTANDING 53 gal to overflow

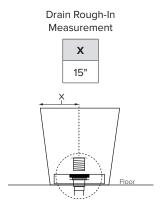
100 lbs / 45 kg

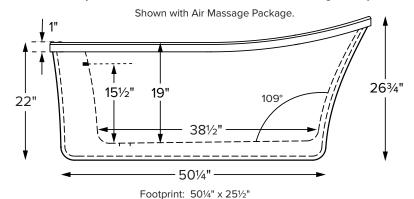
Acrylic CXL™ DoloMatte™ <SOAKER>

Filling this tub to the maximum may require an



The Eryn features a flat deck on the drain side for mounting faucetry.





ELECTRICAL COMPONENTS & SPECIFICATIONS

Hydrotherapy Package	Components Included	110V GFCI	
Air Massage	heated blower	1-15 amp	
Air Massage Elite	heated blower, chromatherapy	1-15 amp	

Electrical requirements may change with the addition of optional therapy components.

See specific option details or installation information. CSA Certified C/US; ANSI Z124.1 and ANSI 112.19.7

Before discarding tub packaging, check for accessories that may be packaged inside.
 All product measurements are ±1/2".
 Specifications and configurations are subject to change without notice.
 Measurements herein supersede all others published prior to publication date below.

IMPORTANT ORDERING & INSTALLATION INFORMATION:

- Before ordering or installing, please consider future access to equipment.
- · No access panel. Tub features slotted integrated overflow with toe tap drain.
- Space between tub walls and underneath for installation of valves and toe tap drain.
- Hydrotherapy equipment may ship loose for remote installation depending on tub model. See bullets at the top of the next page for details.
- Radiance placed on floor locations will affect placement of air jets.
- All tubs are in accordance with CSA B45.5/IAPMO Z124 standard and compliant with ASTM C 1028-07 coefficient of friction. Dolomatte meets ANSI A137.1/A326.3 coefficient of friction and AS HB198:2014 pendulum slip resistance testing.

See the Installation & Operation Manual for more details. MTI's Customer Service: Monday-Friday 8am-6pm EST 800-783-8827 or service@mtibaths.com



- Airbath system components ship loose for remote installation on site.
- Secondary remote check valve must be installed higher than the rim of the tub.
- See the Installation & Operation Manual for more details.

Eryn MODEL 267 60" x 29.5" x 22"

Hydrotherapy Package Contents		Acrylic CXL™		DoloMatte™	
Packages	rackage contents	Part #	MSRP	Part #	MSRP
Soaker	Soaking bath - no jets; includes a pre-leveled foam base and integrated slotted overflow with toe-tap drain kit in chrome. Overall height at the backrest is 26.75" and step in height is 22".	S267	\$6,270	S267DM	\$7,070
Air Massage	20 air jets, heated air blower, pre-leveled foam base and integrated slotted overflow with toe-tap drain kit in chrome. Overall height at the backrest is 26.75" and step in height is 22".	AST267	\$9,920	AST267DM	\$10,720
Air Massage Elite	30 air jets, heated air blower, Chromatherapy LED lighting, Spa Mode, pre-leveled foam base. and integrated slotted overflow with toe-tap drain kit in chrome. Overall height at the backrest is 26.75" and step in height is 22".	AE267	\$11,820	AE267DM	\$12,620

RECOMMENDED SENSORY THERAPIES

Chromatherapy

(LE) \$800 underwater lighting 2 LED lights included

Audiotherapy Not Available with Chromatherapy

(STEREOBT) \$1,390 2 transducers with bluetooth and amplifier (BTREMOTE) \$600 bluetooth remote (STEREOH202) \$1,575 4 transducers amplifier not included

Thermaltherapy (RAD100) \$1,595 Radiance® 2 heated zones included (HTISOAK) **\$825**

Options Must be ordered at time of purchase				
Standard Colors White (CWH) DoloMatte available in matte white only. Biscuit (CBS) Not available for DoloMatte. Please call for availability of special colors.				
Quick Ship reduces lead time (QSPRI) \$430 Please call for availability				
Textured, Slip-Resistant Bottom (TXTBTM) \$105				

Virtual Spout high-flow integrated tub filler (FPMJ) \$450 Access panel required

Accessories				
Pillows from \$180 Teak Bath Mat (TKMAT3018) \$815				
Teak Tub Tray				
Slatted (TK-TRAY1) \$500	Solid (TK-TRAY2) \$570			

Drains & Overflow Kits *Must be ordered at time of purchase*

Integrated Overflow with Toe Tap Slotted Overflow

PVC drain - Chrome (SLOTIOC) included

Finish Upcharge

White (SLOTIOWHU) **\$65** Brushed Nickel (SLOTIOBNU) \$65 Polished Nickel (SLOTIOPNU) \$105 Brass Tailpiece (WIOBS) \$85 May be ordered separately

Quick Connect Drain - (WOQ) \$460

Rev. 05 25 2022

CSA # MTDS-267 CSA # MTDS-267DM