



Melinda 4

MODEL 88

65.5" x 35" x 23.5"

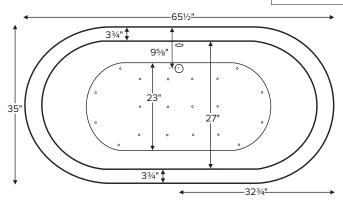
Optional pedestal: 50" x 35.25" x 3"

FREESTANDING

80 gal to overflow

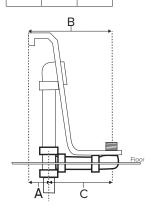
Acrylic CXL™ DoloMatte™ 121 lbs / 55 kg <SOAKER> 136 lbs / 62 kg

Filling this tub to the maximum may require an above average size or dedicated water heater

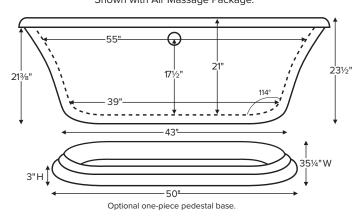


Drain Rough-In Measurements

Α	В	С	
41/8"	95/8"	51/2"	



Requires use of a wall-mounted or freestanding tub filler. Shown with Air Massage Package.





ELECTRICAL COMPONENTS & SPECIFICATIONS

Hydrotherapy Package	Components Included	110V GFCI	
Air Massage	heated blower	1-15 amp	
Air Massage Elite	heated blower, chromatherapy	1-15 amp	

Electrical requirements may change with the addition of optional therapy components.

See specific option details or installation information.

CSA Certified C/US; ANSI Z124.1 and ANSI 112.19.7

- Before discarding tub crate, check for accessories that may be packaged inside.
 All product measurements are +1/2".
 Specifications and configurations are subject to change without notice.
 Measurements herein supersede all others published prior to publication date below.

IMPORTANT ORDERING & INSTALLATION INFORMATION:

- · Before ordering or installing, please consider future access to equipment.
- Comes equipped with an access panel on the drain side for installation of waste and overflow.
- Optional pedestal ring does not increase the height of the tub.
- Air baths require job site preparations for remote mounting the blower.
- Hydrotherapy equipment may ship loose for remote installation depending on tub model. See package content on the following page for details.
- MTI will eliminate the access panel upon request. Installation will be more difficult.
- Radiance placed on floor locations will affect placement of air jets.
- Faucet valves cannot be installed on this tub model.
- All tubs are in accordance with CSA B45.5/IAPMO Z124 standard and compliant with ASTM C 1028-07 coefficient of friction. Dolomatte meets ANSI A137.1/A326.3 coefficient of friction and AS HB198:2014 pendulum slip resistance testing.

See the Installation & Operation Manual for more details. MTI's Customer Service: Monday-Friday 8am-6pm EST 800-783-8827 or service@mtibaths.com



©2021 by MTI Baths, Inc. Modification Rights Reserved

Melinda 4 MODEL 88 65.5" x 35" x 23.5"

Hydrotherapy Packages	Package Contents	Acrylic CXL™		DoloMatte™	
		Part #	MSRP	Part #	MSRP
Soaker	Soaking bath - no jets; includes a pre-leveled foam base.	S88	\$5,450	S88ADM	\$6,250
		With pedestal S88B	\$6,605	With pedestal S88BDM	\$7,505
/\ir \/\accado	20 air jets, heated air blower, pre-leveled foam base. Blower and control boxes must be remote located.	AST88	\$8,810	AST88ADM	\$9,610
		With pedestal AST88B	\$9,965	With pedestal AST88BDM	\$10,865
Air Massage Elite	30 air jets, heated air blower, Chromatherapy LED lighting, Spa Mode, pre-leveled foam base. Blower and control boxes must be remote located.	AE88	\$10,700	AE88ADM	\$11,500
		With pedestal AE88B	\$11,855	With pedestal AE88BDM	\$12,755

RECOMMENDED SENSORY THERAPIES

Chromatherapy

(LE) **\$730** underwater lighting 2 LED lights included

Audiotherapy

(STEREOBT) **\$1,260** 2 transducers with bluetooth and amplifier (BTREMOTE) **\$515** bluetooth remote

(STEREOH202) **\$1,525** 4 transducers amplifier not included

Thermaltherapy

(RAD100) **\$1,470** Radiance® 2 heated zones included

Options

Must be ordered at time of purchase.

Standard Colors White (CWH) DoloMatte available in matte white only.

Biscuit (CBS) Not available for DoloMatte.

Please call for availability of special colors.

Integral Pedestal

Acrylic (BASEXX) \$000, Dolomatte (BASEXX-DM) \$000

Quick Ship reduces lead time (QSPRI) \$400

Please call for availability

Textured, Slip-Resistant Bottom (TXTBTM) \$105

Virtual Spout high-flow integrated tub filler (FPMJ) \$405

Grab Bars from \$315 (1 set of 2)

Grab bars are factory installed to the left and right of the overflow. Go to Acrylic Tub Options on mtibaths.com_ for details before ordering.

Color and finish selections vary.

Decorative Towel Bar

Chrome (CHTOWEL) \$545, Brushed Nickel (BNTOWEL) \$545

Accessories

Pillows from \$150

Teak Bath Mat (TKMAT3018) \$740

Custom sizes also available. Contact MTI for details and pricing.

Floor-Mounted High-Flow Tub Filler two designs available

Contemporary

Chrome (FILLC) \$1,480

Brushed Nickel (FILLBN) **\$1,710**

Traditional

Chrome (FILLTC) **\$1,505**Brushed Nickel (FILLTBN) **\$1,745**

Faucet Stand SculptureStone® Standard

Small 3-hole capacity **14½" w x 21¾" h** Matte (STAND) **\$670** Large 5-hole capacity
22" w x 21¾" h

Matte (STANDL) \$790

+\$400 gloss finish upcharge (SSGLOSSSNK)

Melinda 4 MODEL 88 65.5" x 35" x 23.5"

Cable Driven

Turn the overflow knob clockwise to open the drain, then counterclockwise to close the drain.



Drain Finishes - PVC Drain Kit White/Bone/Biscuit (WOCDW) \$440 Chrome (WOCD) \$410 Brushed Nickel (WOCDBN) \$415 Polished Nickel (WOCDPN) \$540 Oil-Rubbed Bronze' (WOCDOR) \$550 Polished Brass (WOCDBR) \$520 Special Finishes* (WOCDSF) \$1,135

Lift & Turn

Simple lift & turn to open. Lift, turn & release to close.



Drain Finishes - PVC Drain Kit Chrome (WOC) **\$185** White (WOW) **\$245** Brushed Nickel (WOBN) **\$305**

MTI does not offer a brass body cable drain kit.

Toe Tap Push down on drain cover to open and close.



Round Overflow - PVC Drain Kit Chrome (WOTTC) \$380 Brushed Nickel (WOTTBN) \$385 Polished Nickel (WOTTPN) \$385 Special Finishes* (WOTTSF) \$1,090



Rectangular Overflow - PVC Drain Kit Chrome (WOTRC) \$400 Brushed Nickel (WOTRBN) \$410 White (WOTRW) \$440



Round Overflow - Solid Brass Drain Chrome (WOTTSBC) **\$810** Brushed Nickel (WOTTSBBN) **\$810** Polished Nickel (WOTTSBPN) **\$810**

Rectangular Overflow kit must be specified when the tub is ordered.

Slim-Line Overflow with Toe Tap Drain

Sleek low profile overflow is factory installed $\, \cdot \,$ Overflow measures 4.5" x 1" Provides a deeper soak $\, \cdot \,$ Not available for commercial applications



Must be specified when the tub is ordered.

Available for select Designer Collection tubs only.

'Oil Rubbed Bronze finishes vary among manufacturers.
MTI has selected a finish that is compatible with many available.
To ensure best match, order as a Special Finish and submit a sample.

Slim-Line Overflow with Toe-Tap PVC Drain

Chrome (SLOTC) **\$500**Brushed Nickel (SLOTBN) **\$530**Polished Nickel (SLOTPN) **\$555**White (SLOTW) **\$420**



Slim-Line Overflow with Toe-Tap Solid Brass Drain

Chrome (SLOTSBC) **\$930**Brushed Nickel (SLOTSBBN) **\$935**Polished Nickel (SLOTSBPN) **\$935**White (SLOTSBW) **\$965**

See individual tub specification sheets for availability.

NOTE:

MTI does not warrant drain kits or finishes, though drain kits may carry a direct factory warranty from the manufacturer. Proper drain installation is the responsibility of the installer. MTI's tub warranty does not cover drain leakage.

^{*} Allow 2-4 weeks lead time for Special Finishes. Send sample for best match.