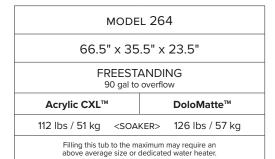
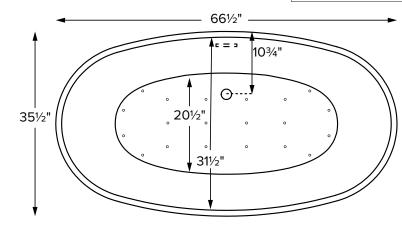


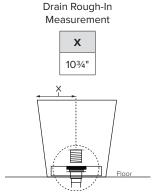
Features an integrated slotted overflow

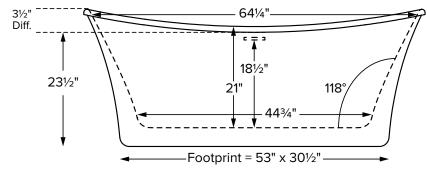
Loretta 2





Shown with Air Massage Package.







ELECTRICAL COMPONENTS & SPECIFICATIONS

Hydrotherapy Package	Components Included	110V GFCI	
Air Massage	heated blower	1-15 amp	
Air Massage Elite	heated blower, chromatherapy	1-15 amp	

Electrical requirements may change with the addition of optional therapy components.

See specific option details or installation information. CSA Certified C/US; ANSI Z124.1 and ANSI 112.19.7

IMPORTANT ORDERING & INSTALLATION INFORMATION:

Before ordering or installing, please consider future access to equipment.

- Comes equipped with an access panel on the drain side for installation of toe tap drain.
- Air baths require job site preparations for remote mounting the blower and required check valve. Check valve must be installed higher than the rim of the tub.
- Hydrotherapy equipment may ship loose for remote installation depending on tub model. See package content on the following page for details.
- Radiance placed on floor locations will affect placement of air jets.
- Faucet valves cannot be installed on this tub model.
- All tubs are in accordance with CSA B45.5/IAPMO Z124 standard and compliant with ASTM C 1028-07 coefficient of friction. Dolomatte meets ANSI A137.1/A326.3 coefficient of friction and AS HB198:2014 pendulum slip resistance testing.

- Before discarding tub crate, check for accessories that may be packaged inside.
 All product measurements are +1/2".
 Specifications and configurations are subject to change without notice.
 Measurements herein supersede all others published prior to publication date below.

See the Installation & Operation Manual for more details. MTI's Customer Service: Monday-Friday 8am-6pm EST 800-783-8827 or service@mtibaths.com



Loretta 2 MODEL 264 66.5" x 35.5" x 23.5"

Hydrotherapy	Package Contents	Acrylic CXL™		DoloMatte™	
Packages Package Contents		Part #	MSRP	Part #	MSRP
Soaker	Soaking bath - no jets; includes a pre-leveled foam base and integrated slotted overflow with toe-tap drain kit in chrome.	S264	\$5,565	S264DM	\$6,365
Air Massage	20 air jets, heated air blower, pre-leveled foam base and integrated slotted overflow with toe-tap drain kit in chrome. Blower, control boxes, and keypad must be remote located.	AST264	\$8,925	AST264DM	\$9,725

RECOMMENDED SENSORY THERAPIES

Thermaltherapy

(RAD100) **\$1,470** Radiance® 2 heated zones included

Options Must be ordered at time of purchase.		
Standard Colors White (CWH) DoloMatte available in matte white only. Biscuit (CBS) Not available for DoloMatte. Please call for availability of special colors.		
Quick Ship reduces lead time (QSPRI) \$400 Please call for availability		
Textured, Slip-Resistant Bottom (TXTBTM) \$105		

Accessories					
Pillows from \$150					
Teak Bath Mat (TKMAT3018) \$740 Custom sizes also available. Contact MTI for details and pricing.					
Teak Tub Tray Slatted (TK-TRAY1) \$455 Solid (TK-TRAY2) \$520					
Floor-Mounted High-Flow Tub Filler two designs available					
Contemporary Chrome (FILLC) \$1,480 Brushed Nickel (FILLBN) \$1,710	Traditional Chrome (FILLTC) \$1,505 Brushed Nickel (FILLTBN) \$1,745				
Faucet Stand SculptureStone® Standard					
Small 3-hole capacity 14¼" w x 21¾" h Matte (STAND) \$670	Large 5-hole capacity 22" w x 21¾" h Matte (STANDL) \$790				
+\$400 gloss finish upcharge (SSGLOSSSNK)					

Drains & Overflow Kits Must be ordered at time of purchase

Integrated Overflow with Toe Tap Slotted Overflow

PVC drain - Chrome (SLOTIOC) included

Finish Upcharge

White (SLOTIOWHU) **\$65** Brushed Nickel (SLOTIOBNU) **\$65** Polished Nickel (SLOTIOPNU) **\$105** **Brass Tailpiece** (WIOBS) **\$70** *May be ordered separately*

Quick Connect Drain - (WOQ) \$430

