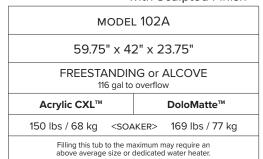
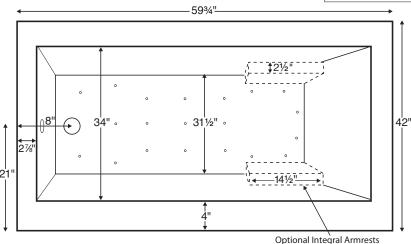


Available as a freestanding model or finished on 1, 2 or 3 sides for various installation applications.

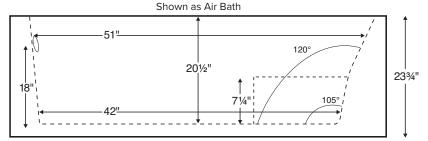
Andrea® 12

with Sculpted Finish®





The Sculpted Finish process does not allow enough space for mounting fixtures on the tub deck.



ELECTRICAL COMPONENTS & SPECIFICATIONS

Hydrotherapy Package	Components Included	GFCI/110V	
Microbubbles	Microbubbles pump	1-15 amp	
Air Massage	heated blower	1-15 amp	
Microbubbles with Air	Microbubbles pump, heated blower	1-20 amp	
Air Massage Elite	heated blower, chromatherapy	1-15 amp	
Microbubbles with Air Elite	Microbubbles pump, heated blower, chromatherapy	2-15 amp	

Electrical requirements may change with the addition of optional therapy components. For more information go to mtibaths.com.

CSA Certified C/US; ANSI Z124.1 CSA Certified C/US; ANSI 112.19.7

See the Installation & Operation Manual for more details. MTI's Customer Service: Monday-Friday 8am-6pm EST

- · Options and accessories may be packaged inside the tub crate. Always check
- packaging before discarding.

 All product measurements are ±1/2".
- Specifications and configurations are subject to change without notice
- Measurements herein supersede all others published prior to publication date below. CSA # MTDS-102A

800-783-8827 or service@mtibaths.com

CSA # MTDS-102D

IMPORTANT ORDERING & INSTALLATION INFORMATION

- Before ordering or installing, please consider future access to equipment.
- Unless ordering Sculpted Finish on 4 sides, please include a diagram specifying which sides will need to be finished, along with location of optional tile flange(s).
- · Overflow is factory installed for provided toe tap drain.
- · When ordering an air bath, the air blower must be remote mounted.
- \bullet Microbubbles system components must be installed on a non-Sculpted Finish side. Components will extend beyond the perimeter of the tub. Call MTI for specific details regarding the desired installation before placing the order.
- Radiance placed on floor locations will affect placement of air jets.
- Hydrotherapy equipment may ship loose for remote installation. See package content on the following page for details.
- Faucet valves cannot be installed on this tub model.



Andrea® 12 with Sculpted Finish® MODEL 102A 59.75" x 42" x 23.75"

Hydrotherapy Packages	Package Contents	Sculpted Finish Sides	Acrylic CXL [™]		DoloMatte™	
			Part #	MSRP	Part #	MSRP
Soaker	Soaking bath - no jets, pre-leveled foam base, factory installed rectangular overflow with toe tap drain	4-sides sculpted	S102A4	\$9,435	S102D4	\$10,185
		3-sides sculpted	S102A3	\$8,720	S102D3	\$9,470
		2-sides sculpted	S102A2	\$7,015	S102D2	\$7,765
		1-side sculpted	S102A1	\$6,595	S102D1	\$7,345
Microbubbles	1 infusion port, microbubbles pump, pre-leveled foam base, factory installed rectangular overflow with toe tap drain	4-sides sculpted	n/a	n/a	n/a	n/a
		3-sides sculpted	M102A3	\$12,040	M102D3	\$12,790
		2-sides sculpted	M102A2	\$10,335	M102D2	\$11,085
		1-side sculpted	M102A1	\$9,915	M102D1	\$10,665
Air Massage	20 air jets, heated air blower, pre-leveled foam base, factory installed rectangular overflow with toe tap drain	4-sides sculpted	AST102A4	\$13,085	AST102D4	\$13,835
		3-sides sculpted	AST102A3	\$12,370	AST102D3	\$13,120
		2-sides sculpted	AST102A2	\$10,665	AST102D2	\$11,415
		1-side sculpted	AST102A1	\$10,245	AST102D1	\$10,995
Air Massage Elite	30 air jets, heated air blower, Chromatherapy LED lighting, Spa Mode, pre-leveled foam base, factory installed rectangular overflow with toe tap drain	4-sides sculpted	AE102A4	\$14,985	AE102D4	\$15,735
		3-sides sculpted	AE102A3	\$14,270	AE102D3	\$15,020
		2-sides sculpted	AE102A2	\$12,565	AE102D2	\$13,315
		1-side sculpted	AE102A1	\$12,145	AE102D1	\$12,895
Microbubbles with Air Massage	1 infusion port, microbubbles pump, 20 air jets, heated air blower, pre-leveled foam base, factory installed rectangular overflow with toe tap drain	4-sides sculpted	n/a	n/a	n/a	n/a
		3-sides sculpted	ASTM102A3	\$15,090	ASTM102D3	\$15,840
		2-sides sculpted	ASTM102A2	\$13,385	ASTM102D2	\$14,135
		1-side sculpted	ASTM102A1	\$12,965	ASTM102D1	\$13,715
Microbubbles with Air Massage Elite	1 infusion port, microbubbles pump, 30 air jets, heated air blower, Chromatherapy LED lighting, Spa Mode, pre-leveled foam base, factory installed rectangular overflow with toe tap drain	4-sides sculpted	n/a	n/a	n/a	n/a
		3-sides sculpted	AEM102A3	\$16,890	AEM102D3	\$17,640
		2-sides sculpted	AEM102A2	\$15,185	AEM102D2	\$15,935
		1-side sculpted	AEM102A1	\$14,765	AEM102D1	\$15,515

Microbubbles system components must be installed on a non-Sculpted Finish® side. Components will extend beyond the perimeter of the tub. Call MTI for specific details regarding the desired installation before placing order.

For more customized applications, additional hydrotherapies may possibly be integrated in Sculpted Finish® tubs, depending on the types of therapy and the installation application. Visit mtibaths.com or call MTI at 800.783.8827.

RECOMMENDED SENSORY THERAPIES -

Chromatherapy

(LE) \$800 underwater lighting 2 LED lights included

Audiotherapy

(STEREOBT) \$1,390 2 transducers with bluetooth and amplifier

(BTREMOTE) \$600 bluetooth remote

(STEREOH202) \$1,575 4 transducers amplifier not included

Thermaltherapy

(RAD100) \$1,595 Radiance® 2 heated zones included



For more information on options and accessories go to Acrylic Tub Options on mtibaths.com

Andrea® 12 with Sculpted Finish® MODEL 102A

Options Must be ordered at time of purchase.

Standard Color White, gloss finish only (CWH)

Textured, Slip-Resistant Bottom (TXTBTM) \$105

Compliant with ASTM C 1028-07 friction coefficient.

Ozonator (OZONE) \$515

Integral Armrests - 1 pair (INTARM) \$140 end drain tub models Integral Armrests - 2 pair (INTARM2) \$295 center drain tub models

Installation Options Must be ordered at time of purchase.

Tile Flange

Factory Installed rigid ABS

1 Side (TFK1) **\$175**

2 Sides (TFK2) \$185

3 Sides (TFK3) **\$200**

Field Install Kit (TFKNI) \$185 Includes rigid ABS & adhesive

IMPORTANT: Must specify flange location(s) on order of Factory-Installed

Accessories

Pillows from \$180

Teak Bath Mat (TKMAT3018) \$815

Custom sizes also available. Contact MTI for details and pricing.

Teak Tub Tray

Slatted (TK-TRAY1) \$500 Solid (TK-TRAY2) \$570

Teak Seat (TK-REMSEAT) \$660

For use with armrests only.

Floor-Mounted High-Flow Tub Filler two designs available

Contemporary

Chrome (FILLC) \$1,480

Brushed Nickel (FILLBN) \$1,710

Traditional

Chrome (FILLTC) \$1,505

Brushed Nickel (FILLTBN) \$1,745

Drains & Overflow Kits Must be ordered at time of purchase

Toe Tap with Rectangular Overflow - PVC Drain Kit

Overflow is factory installed

Chrome (WOTRC) included

Brushed Nickel (WOTRBNU) substitute free of charge

White (WOTRWU) \$55 finish upcharge

Brass Body for Rectangular Overflow with Toe Tap

(WOTRSBU) \$480 upcharge

Slim-Line Overflow with Toe Tap Drain Must be ordered at time of purchase

- · May upgrade rectangular overflow to Slim-Line Overflow
- · Low profile overflow is factory installed
- Overflow measures 4.5" x 1"
- · Provides a deeper soak
- Not available for commercial applications

Slim-Line Overflow with Toe Tap Drain

PVC Drain

Chrome (SLOTC) \$500

Brushed Nickel (SLOTBN) \$530 Polished Nickel (SLOTPN) \$555

White (SLOTW) \$430

Slim-Line Overflow with Toe Tap Drain

Solid Brass Drain

Chrome (SLOTSBC) \$930

Brushed Nickel (SLOTSBBN) \$935

Polished Nickel (SLOTSBPN) \$935

White (SLOTSBW) \$965



Rectangular overflow included



Optional Slim-Line overflow