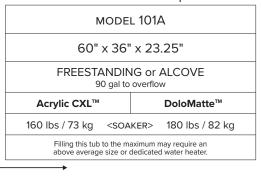
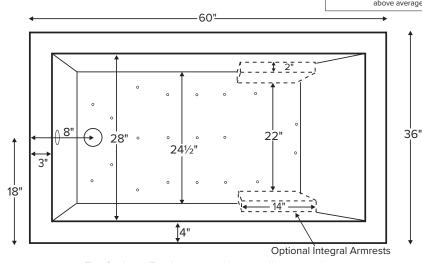
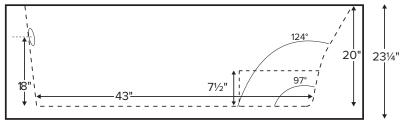
Andrea® 11

with Sculpted Finish®





The Sculpted Finish process does not allow enough space for mounting fixtures on the tub deck. Shown as Air Bath



| ELECTRICAL COMPONENTS & SPECIFICATIONS | | | | | |
|---|---|--|--|--|--|
| Components Included | GFCI/110V | | | | |
| Microbubbles pump | 1-15 amp | | | | |
| heated blower | 1-15 amp | | | | |
| Microbubbles pump, heated blower | 1-20 amp | | | | |
| heated blower, chromatherapy | 1-15 amp | | | | |
| Microbubbles pump, heated blower, chromatherapy | 2-15 amp | | | | |
| | Components Included Microbubbles pump heated blower Microbubbles pump, heated blower heated blower, chromatherapy Microbubbles pump, heated | | | | |

Available as a freestanding model or finished on 1, 2 or 3 sides for various installation applications.

Electrical requirements may change with the addition of optional therapy components. For more information go to mtibaths.com.

CSA Certified C/US; ANSI Z124.1 CSA Certified C/US; ANSI 112.19.7

See the Installation & Operation Manual for more details. MTI's Customer Service: Monday-Friday 8am-6pm EST 800-783-8827 or service@mtibaths.com

- · Options and accessories may be packaged inside the tub crate. Always check packaging before discarding.
 All product measurements are <u>+</u>1/2".
- Specifications and configurations are subject to change without notice Measurements herein supersede all others published prior to publication date below.

CSA # MTDS-101A CSA # MTDS-101D

©2022 by MTI Baths, Inc. Modification Rights Reserved

IMPORTANT ORDERING & INSTALLATION INFORMATION

- · Before ordering or installing, please consider future access to equipment.
- · Unless ordering Sculpted Finish on 4 sides, please include a diagram specifying which sides will need to be finished, along with location of optional tile flange(s).
- · Overflow is factory installed for provided toe tap drain.
- · When ordering an air bath, the air blower must be remote mounted.
- Microbubbles system components must be installed on a non-Sculpted Finish side. Components will extend beyond the perimeter of the tub. Call MTI for specific details regarding the desired installation before placing the order.
- · Radiance placed on floor locations will affect placement of air jets.
- Hydrotherapy equipment may ship loose for remote installation. See package content on the following page for details.
- · Faucet valves cannot be installed on this tub model.



Andrea® 11

with Sculpted Finish® MODEL 101A 60" x 36" x 23.25"

| Hydrotherapy | | Sculpted Finish | Acrylic CXL [™] | | DoloMatte™ | |
|-------------------------------------|---|------------------|--|----------|------------|----------|
| Packages | | Sides | Part # | MSRP | Part # | MSRP |
| Soaking bath - no jets, pre-leveled | 4-sides sculpted | S101A4 | \$9,405 | S101D4 | \$10,155 | |
| | ker foam base, factory installed rectangular overflow with toe tap drain 5 sides sculpted 5 sides | 3-sides sculpted | S101A3 | \$8,690 | S101D3 | \$9,440 |
| Soaker | | 2-sides sculpted | S101A2 | \$6,985 | S101D2 | \$7,735 |
| | | S101A1 | \$6,565 | S101D1 | \$7,315 | |
| | 1 infusion port, microbubbles pump, 3-sides sculpted M /licrobubbles rectangular overflow with toe tap drain 2-sides sculpted M | 4-sides sculpted | n/a | n/a | n/a | n/a |
| | | 3-sides sculpted | M101A3 | \$12,010 | M101D3 | \$12,760 |
| MICrobubbles | | 2-sides sculpted | M101A2 | \$10,305 | M101D2 | \$11,055 |
| | | M101A1 | \$9,885 | M101D1 | \$10,635 | |
| | | 4-sides sculpted | AST101A4 | \$13,055 | AST101D4 | \$13,805 |
| A. A. | 20 air jets, heated air blower, pre-leveled foam | 3-sides sculpted | AST101A3 | \$12,340 | AST101D3 | \$13,090 |
| Air Massage | base, factory installed rectangular overflow with toe tap drain | 2-sides sculpted | AST101A2 | \$10,635 | AST101D2 | \$11,385 |
| | | 1-side sculpted | AST101A1 | \$10,215 | AST101D1 | \$10,965 |
| Air Massage Elite | 30 air jets, heated air blower, Chromatherapy LED lighting, Spa Mode, pre-leveled foam base, factory installed rectangular overflow with toe tap drain 4-sides sculpted AE101A4 30 air jets, heated air blower, Chromatherapy LED lighting, Spa Mode, pre-leveled foam base, factory installed rectangular overflow with toe tap drain 4-sides sculpted AE101A3 1-side sculpted AE101A3 1-side sculpted AE101A2 | 4-sides sculpted | AE101A4 | \$14,955 | AE101D4 | \$15,705 |
| | | \$14,240 | AE101D3 | \$14,990 | | |
| | | 2-sides sculpted | International StiolA3 Interd StiolA2 Interd StiolA1 Interd StiolA1 Interd StiolA1 Interd MilolA3 Interd MilolA3 Interd MilolA3 Interd MilolA3 Interd MilolA3 Interd AstriolA3 Interd | \$12,535 | AE101D2 | \$13,285 |
| | | 1-side sculpted | | \$12,115 | AE101D1 | \$12,865 |
| Microbubbles with Air Massage | | 4-sides sculpted | n/a | n/a | n/a | n/a |
| | | 3-sides sculpted | ASTM101A3 | \$15,060 | ASTM101D3 | \$15,810 |
| | | 2-sides sculpted | ASTM101A2 | \$13,355 | ASTM101D2 | \$14,105 |
| | | 1-side sculpted | ASTM101A1 | \$12,935 | ASTM101D1 | \$13,685 |
| | 1 infusion port, microbubbles pump, 30 air jets, heated air blower, Chromatherapy LED lighting, Spa Mode, pre-leveled foam base, factory installed rectangular overflow with | 4-sides sculpted | n/a | n/a | n/a | n/a |
| Microbubbles with | | 3-sides sculpted | AEM101A3 | \$16,860 | AEM101D3 | \$17,610 |
| Air Massage Elite | | 2-sides sculpted | AEM101A2 | \$15,155 | AEM101D2 | \$15,905 |
| | toe tap drain | 1-side sculpted | AEM101A1 | \$14,735 | AEM101D1 | \$15,485 |

Microbubbles system components must be installed on a non-Sculpted Finish® side.

Components will extend beyond the perimeter of the tub. Call MTI for specific details regarding the desired installation before placing order.

For more customized applications, additional hydrotherapies may possibly be integrated in Sculpted Finish® tubs, depending on the types of therapy and the installation application. Visit **mtibaths.com** or call MTI at 800.783.8827.

RECOMMENDED SENSORY THERAPIES -

Chromatherapy

(LE) **\$800** underwater lighting *2 LED lights included*

Audiotherapy

(STEREOBT) **\$1,390** 2 transducers with bluetooth and amplifier (BTREMOTE) **\$600** bluetooth remote (STEREOH202) **\$1,575** 4 transducers *amplifier not included*

Thermaltherapy

(RAD100) **\$1,595** Radiance® 2 heated zones included



Designer Collection Tubs

For more information on options and accessories go to Acrylic Tub Options on mtibaths.com

Andrea[®] 11 with Sculpted Finish[®] MODEL 101A

| Options Must be ordered at time of purchase. | | Accessories | | | |
|---|---|---|--|--|--|
| Standard Color White, gloss finish only (CWH) | | Pillows from \$180 | | | |
| Textured, Slip-Resistant Bottom (TXTBTM) \$105 Compliant with ASTM C 1028-07 friction coefficient. | | Teak Bath Mat (TKMAT3018) \$815 Custom sizes also available. Contact MTI for details and pricing. | | | |
| Ozonator (OZONE) \$515 | | Teak Tub Tray Slatted (TK-TRAY1) \$500 Solid (TK-TRAY2) \$570 | | | |
| Integral Armrests - 1 pair (INTARM) \$140 end drain tub models Integral Armrests - 2 pair (INTARM2) \$295 center drain tub models | | Teak Seat (TK-REMSEAT) \$660 For use with armrests only. | | | |
| Installation Options Must be ordered at time of purchase. | | Floor-Mounted High-Flow Tub Filler two designs available | | | |
| Tile Flange Factory Installed rigid ABS 1 Side (TFK1) \$175 2 Sides (TFK2) \$185 3 Sides (TFK3) \$200 Field Install Kit (TFKNI) \$185 Includes rigid ABS & adhesive | IMPORTANT: Must specify flange location(s) on order of Factory-Installed Flange. | Contemporary Chrome (FILLC) \$1,480 Brushed Nickel (FILLBN) \$1,710 | Traditional Chrome (FILLTC) \$1,505 Brushed Nickel (FILLTBN) \$1,745 | | |

Toe Tap with Rectangular Overflow – PVC Drain Kit Overflow is factory installed Chrome (WOTRC) included Brushed Nickel (WOTRBNU) substitute free of charge White (WOTRWU) **\$55** finish upcharge

Brass Body for Rectangular Overflow with Toe Tap (WOTRSBU) **\$480** upcharge

Slim-Line Overflow with Toe Tap Drain Must be ordered at time of purchase

- May upgrade rectangular overflow to Slim-Line Overflow
- Low profile overflow is factory installed
- Overflow measures 4.5" x 1"
- Provides a deeper soak
- Not available for commercial applications
- Slim-Line Overflow with Toe Tap Drain PVC Drain

Chrome (SLOTC) **\$500** Brushed Nickel (SLOTBN) **\$530** Polished Nickel (SLOTPN) **\$555** White (SLOTW) **\$430**

Slim-Line Overflow with Toe Tap Drain Solid Brass Drain Chrome (SLOTSBC) **\$930** Brushed Nickel (SLOTSBEN) **\$925**

Brushed Nickel (SLOTSBBN) **\$935** Polished Nickel (SLOTSBPN) **\$935** White (SLOTSBW) **\$965**



Rectangular overflow included



Optional Slim-Line overflow

