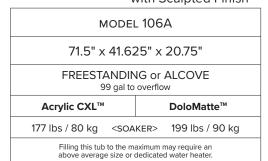
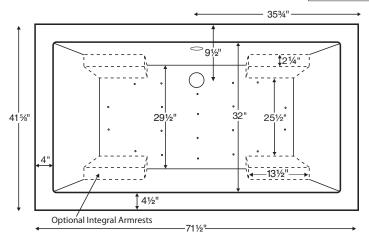




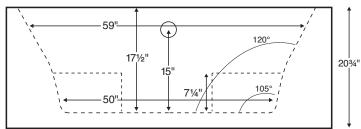
Available as a freestanding model or finished on 1, 2 or 3 sides for various installation applications.

Andrea® 16 with Sculpted Finish®





The Sculpted Finish process does not allow enough space for mounting fixtures on the tub deck. Shown as Air Bath



ELECTRICAL COMPONENTS & SPECIFICATIONS

Hydrotherapy Package	Components Included	GFCI/110V	
Microbubbles	Microbubbles pump	1-15 amp	
Air Massage	heated blower	1-15 amp	
Microbubbles with Air	Microbubbles pump, heated blower	1-20 amp	
Air Massage Elite	heated blower, chromatherapy	1-15 amp	
Microbubbles with Air Elite	Microbubbles pump, heated blower, chromatherapy	2-15 amp	

Electrical requirements may change with the addition of optional therapy components. For more information go to mtibaths.com.

CSA Certified C/US; ANSI Z124.1 CSA Certified C/US; ANSI 112.19.7

See the Installation & Operation Manual for more details. MTI's Customer Service: Monday-Friday 8am-6pm EST

800-783-8827 or service@mtibaths.com

- · Options and accessories may be packaged inside the tub crate. Always check
- packaging before discarding.

 All product measurements are ±1/2".
- Specifications and configurations are subject to change without notice
- Measurements herein supersede all others published prior to publication date below.

CSA # MTDS-106A CSA # MTDS-106D

IMPORTANT ORDERING & INSTALLATION INFORMATION

- Before ordering or installing, please consider future access to equipment.
- Unless ordering Sculpted Finish on 4 sides, please include a diagram specifying which sides will need to be finished, along with location of optional tile flange(s).
- · Overflow is factory installed for provided toe tap drain.
- · When ordering an air bath, the air blower must be remote mounted.
- \bullet Microbubbles system components must be installed on a non-Sculpted Finish side. Components will extend beyond the perimeter of the tub. Call MTI for specific details regarding the desired installation before placing the order.
- Radiance placed on floor locations will affect placement of air jets.
- Hydrotherapy equipment may ship loose for remote installation. See package content on the following page for details.
- Faucet valves cannot be installed on this tub model.



Andrea® 16 with Sculpted Finish® MODEL 106A 71.5" x 41.625" x 20.75"

Hydrotherapy Packages	Package Contents	Sculpted Finish Sides	Acrylic CXL [™]		DoloMatte™	
			Part #	MSRP	Part #	MSRP
Soaker	Soaking bath - no jets, pre-leveled foam base, factory installed rectangular overflow with toe tap drain	4-sides sculpted	S106A4	\$9,570	S106D4	\$10,320
		3-sides sculpted	S106A3	\$8,855	S106D3	\$9,605
		2-sides sculpted	S106A2	\$7,150	S106D2	\$7,900
		1-side sculpted	S106A1	\$6,730	S106D1	\$7,480
Microbubbles	1 infusion port, microbubbles pump, pre-leveled foam base, factory installed rectangular overflow with toe tap drain	4-sides sculpted	n/a	n/a	n/a	n/a
		3-sides sculpted	M106A3	\$12,175	M106D3	\$12,925
		2-sides sculpted	M106A2	\$10,470	M106D2	\$11,220
		1-side sculpted	M106A1	\$10,050	M106D1	\$10,800
Air Massage	20 air jets, heated air blower, pre-leveled foam base, factory installed rectangular overflow with toe tap drain	4-sides sculpted	AST106A4	\$13,220	AST106D4	\$13,970
		3-sides sculpted	AST106A3	\$12,505	AST106D3	\$13,255
		2-sides sculpted	AST106A2	\$10,800	AST106D2	\$11,550
		1-side sculpted	AST106A1	\$10,380	AST106D1	\$11,130
Air Massage Elite	30 air jets, heated air blower, Chromatherapy LED lighting, Spa Mode, pre-leveled foam base, factory installed rectangular overflow with toe tap drain	4-sides sculpted	AE106A4	\$15,120	AE106D4	\$15,870
		3-sides sculpted	AE106A3	\$14,405	AE106D3	\$15,155
		2-sides sculpted	AE106A2	\$12,700	AE106D2	\$13,450
		1-side sculpted	AE106A1	\$12,280	AE106D1	\$13,030
Microbubbles with Air Massage	1 infusion port, microbubbles pump, 20 air jets, heated air blower, pre-leveled foam base, factory installed rectangular overflow with toe tap drain	4-sides sculpted	n/a	n/a	n/a	n/a
		3-sides sculpted	ASTM106A3	\$15,225	ASTM106D3	\$15,975
		2-sides sculpted	ASTM106A2	\$13,520	ASTM106D2	\$14,270
		1-side sculpted	ASTM106A1	\$13,100	ASTM106D1	\$13,850
Microbubbles with Air Massage Elite	1 infusion port, microbubbles pump, 30 air jets, heated air blower, Chromatherapy LED lighting, Spa Mode, pre-leveled foam base, factory installed rectangular overflow with toe tap drain	4-sides sculpted	n/a	n/a	n/a	n/a
		3-sides sculpted	AEM106A3	\$17,025	AEM106D3	\$17,775
		2-sides sculpted	AEM106A2	\$15,320	AEM106D2	\$16,070
		1-side sculpted	AEM106A1	\$14,900	AEM106D1	\$15,650

Microbubbles system components must be installed on a non-Sculpted Finish® side.

Components will extend beyond the perimeter of the tub. Call MTI for specific details regarding the desired installation before placing order.

For more customized applications, additional hydrotherapies may possibly be integrated in Sculpted Finish® tubs, depending on the types of therapy and the installation application. Visit **mtibaths.com** or call MTI at 800.783.8827.

RECOMMENDED SENSORY THERAPIES -

Chromatherapy

(LE) **\$800** underwater lighting 2 LED lights included

Audiotherapy

(STEREOBT) **\$1,390** 2 transducers with bluetooth and amplifier

(BTREMOTE) \$600 bluetooth remote

(STEREOH202) **\$1,575** 4 transducers amplifier not included

Thermaltherapy

(RAD100) **\$1,595** Radiance® 2 heated zones included



For more information on options and accessories go to Acrylic Tub Options on mtibaths.com

Andrea® 16 with Sculpted Finish® MODEL 106A

Options Must be ordered at time of purchase.

Standard Color White, gloss finish only (CWH)

Textured, Slip-Resistant Bottom (TXTBTM) **\$105** Compliant with ASTM C 1028-07 friction coefficient.

Ozonator (OZONE) \$515

Integral Armrests - 1 pair (INTARM) **\$140** end drain tub models Integral Armrests - 2 pair (INTARM2) **\$295** center drain tub models

Installation Options Must be ordered at time of purchase.

Tile Flange

Factory Installed rigid ABS

1 Side (TFK1) **\$175**

2 Sides (TFK2) **\$185**

3 Sides (TFK3) **\$200**

Field Install Kit (TFKNI) **\$185** Includes rigid ABS & adhesive

IMPORTANT: Must specify flange location(s) on order of Factory-Installed

Accessories

Pillows from \$180

Teak Bath Mat (TKMAT3018) \$815

Custom sizes also available. Contact MTI for details and pricing.

Teak Tub Tray

Slatted (TK-TRAY1) \$500 Solid (TK-TRAY2) \$570

Teak Seat (TK-REMSEAT) \$660

For use with armrests only.

Floor-Mounted High-Flow Tub Filler two designs available

Contemporary

Chrome (FILLC) **\$1,480**

Brushed Nickel (FILLBN) **\$1,710**

Traditional

Chrome (FILLTC) \$1,505

Brushed Nickel (FILLTBN) \$1,745

Drains & Overflow Kits Must be ordered at time of purchase

Toe Tap with Rectangular Overflow – PVC Drain Kit

Overflow is factory installed

Chrome (WOTRC) included

Brushed Nickel (WOTRBNU) substitute free of charge

White (WOTRWU) \$55 finish upcharge

Brass Body for Rectangular Overflow with Toe Tap

(WOTRSBU) \$480 upcharge

Slim-Line Overflow with Toe Tap Drain Must be ordered at time of purchase

- May upgrade rectangular overflow to Slim-Line Overflow
- · Low profile overflow is factory installed
- Overflow measures 4.5" x 1"
- Provides a deeper soak
- · Not available for commercial applications

Slim-Line Overflow with Toe Tap Drain

PVC Drain

Chrome (SLOTC) \$500

Brushed Nickel (SLOTBN) **\$530**

Polished Nickel (SLOTPN) **\$555** White (SLOTW) **\$430**

Slim-Line Overflow with Toe Tap Drain

Solid Brass Drain

Chrome (SLOTSBC) \$930

Brushed Nickel (SLOTSBBN) **\$935**

Polished Nickel (SLOTSBPN) \$935

White (SLOTSBW) \$965



Rectangular overflow included



Optional Slim-Line overflow