Designer Collection Tubs

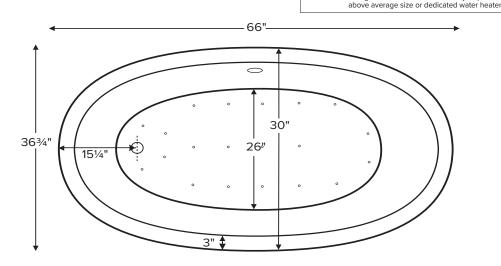
Louise 2



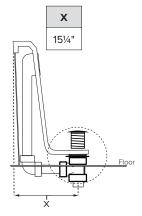
Features a centered overflow with end drain location that may be specified at the time of order.

MODEL 252 66" x 36.75" x 23.75" **FREESTANDING** 86 gal to overflow Acrylic CXL™ DoloMatte™ 130 lbs / 59 kg <SOAKER> 146 lbs / 66 kg

Filling this tub to the maximum may require an

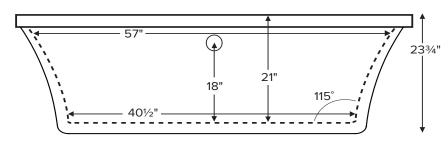


Drain Rough-In Measurement



Requires use of a wall-mounted or freestanding tub filler.

Shown with Air Massage Package.



Footprint: 491/2" x 311/2"

ELECTRICAL COMPONENTS & SPECIFICATIONS

Hydrotherapy Package	Components Included	110V GFCI
Air Massage	heated blower	1-15 amp
Air Massage Elite	heated blower, chromatherapy	1-15 amp

Electrical requirements may change with the addition of optional therapy components.

See specific option details or installation information.

- CSA Certified C/US; ANSI Z124.1 and ANSI 112.19.7

- Before discarding tub crate, check for accessories that may be packaged inside.
 All product measurements are +1/2".
 Specifications and configurations are subject to change without notice.
 Measurements herein supersede all others published prior to publication date below.

IMPORTANT ORDERING & INSTALLATION INFORMATION:

- · Before ordering or installing, please consider future access to equipment.
- · No access panel. Tub features factory installed overflow with toe tap drain.
- Air baths require job site preparations for remote mounting the blower and required check valve. Check valve must be installed higher than the rim of the tub.
- Hydrotherapy equipment may ship loose for remote installation depending on tub model. See package content on the following page for details.
- Radiance placed on floor locations will affect placement of air jets.
- Faucet valves cannot be installed on this tub model.
- All tubs are in accordance with CSA B45.5/IAPMO Z124 standard and compliant with ASTM C 1028-07 coefficient of friction. Dolomatte meets ANSI A137.1/A326.3 coefficient of friction and AS HB198:2014 pendulum slip resistance testing.

See the Installation & Operation Manual for more details. MTI's Customer Service: Monday-Friday 8am-6pm EST 800-783-8827 or service@mtibaths.com



Louise 2 MODEL 252 66" x 36.75" x 23.75"

Hydrotherapy	Package Contents	Acrylic CXL™		DoloMatte™	
Packages		Part #	MSRP	Part #	MSRP
Soavor	Soaking bath - no jets; includes a pre-leveled foam base and factory-installed overflow with toe-tap drain kit in chrome.	Left-Hand Drain S252L	\$6,660	Left-Hand Drain S252LDM	\$7,460
		Right-Hand Drain S252R		Right-Hand Drain S252RDM	
Air Massage factory-installed	20 air jets, heated air blower, pre-leveled foam base and	Left-Hand Drain AST252L	\$10,310	Left-Hand Drain AST252LDM	\$11,110
	factory-installed overflow with toe-tap drain kit in chrome. Blower and control boxes must be remote located.	Right-Hand Drain AST252R		Right-Hand Drain AST252RDM	
Air Massage Elite Mode with t	30 air jets, heated air blower, Chromatherapy LED lighting, Spa Mode, pre-leveled foam base. and factory-installed overflow with toe-tap drain kit in chrome. Blower and control boxes must be remote located.	Left-Hand Drain AE252L	\$12,210	Left-Hand Drain AE252LDM	\$13,010
		Right-Hand Drain AE252R		Right-Hand Drain AE252RDM	

RECOMMENDED SENSORY THERAPIES

Chromatherapy

(LE) **\$800** underwater lighting 2 LED lights included

Audiotherapy

(STEREOBT) **\$1,390** 2 transducers with bluetooth and amplifier (BTREMOTE) **\$600** bluetooth remote

(STEREOH202) **\$1,575** 4 transducers amplifier not included

Thermaltherapy

(RAD100) **\$1,595** Radiance® 2 heated zones included

Options Must be ordered at time of purchase.

Standard Colors White (CWH) DoloMatte available in matte white only.

Biscuit (CBS) Not available for DoloMatte.

Please call for availability of special colors.

Quick Ship reduces lead time (QSPRI) \$430

Please call for availability

Textured, Slip-Resistant Bottom (TXTBTM) \$105

Accessories

Pillows from \$180

Teak Bath Mat (TKMAT3018) \$815

Custom sizes also available. Contact MTI for details and pricing.

Teak Tub Tray

Slatted (TK-TRAY1) \$500 Solid (TK-TRAY2) \$570

Floor-Mounted High-Flow Tub Filler two designs available

Contemporary

Chrome (FILLC) \$1,480

Brushed Nickel (FILLBN) \$1,710

Traditional

Chrome (FILLTC) \$1,505

Brushed Nickel (FILLTBN) \$1,745

Faucet Stand SculptureStone® Standard

Small 3-hole capacity **14**1/4" **w x 21**3/4" **h**

Matte (STAND) **\$725**

Large 5-hole capacity 22" w x 213/4" h

Matte (STANDL) \$855

+\$430 gloss finish upcharge (SSGLOSSSNK)

Drains & Overflow Kits Must be ordered at time of purchase

 $\textbf{Direct Drain Tee Toe Tap with Round Overflow} - {\sf PVC Drain \ Kit}$

Overflow is factory installed

Chrome (WOTTC) included

Brushed Nickel (WOTTBNU) substitute free of charge

Finish Upcharge

White (WOTTWU) \$35

Polished Nickel (WOTTPNU) \$60

Oil-Rubbed Bronze[†] (WOTTORU) **\$65**

Special Finishes* (WOTTSFU) \$790