

#### **GENERAL SPECIFICATIONS**

Half-Rolled Rim

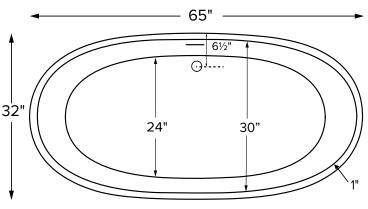
Flat Rim (reduces overall height by 1")

Material - SculptureStone® **Installation** - Freestanding Soaker Weight - 335 lbs / 152 kg Air Bath Weight - 365 lbs / 166 kg Maximum Fill - 102 gal to overflow

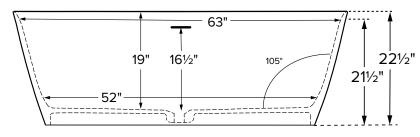
NOTE: Filling this tub to the maximum may require an above average size or dedicated water heater.

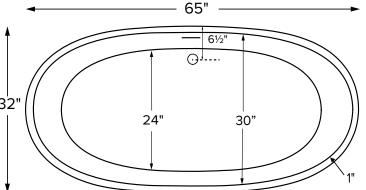


Features an integrated overflow and half rolled rim. Also available with tub cradle. 220C with Cradle



Elena is available with a half-rolled or flat rim. Tub height will vary based upon features selected.





#### **IMPORTANT ORDERING & INSTALLATION INFORMATION**

- Before ordering or installing, please consider future access to equipment.
- · Includes an integrated overflow with toe tap drain in chrome finish. May be specified without an overflow (see local codes before ordering without an overflow).
- · Air baths require job site preparation for remote installation of the blower and required check valve. Check valve must be installed higher than the rim of the tub.
- · Waterproof remote control included with air bath. Keypad shipped loose may be remote mounted on nearby surface/wall.
- · Faucet valves cannot be mounted on this tub model.

## **ELECTRICAL COMPONENTS & SPECIFICATIONS** Required Electrical Service - 110 Volt

Hydrotherapy Package	Components Included	GFCI	
Air Massage	heated blower	1-15 amp	
CSA Certified C/US: ANSI 71241 and ANSI 112197			

See the Installation & Operation Manual for more details. MTI's Customer Service: Monday-Friday 8am-6pm EST 800-783-8827 or service@mtibaths.com

- Before discarding tub crate, check for accessories that may be packaged inside.
  All product measurements are +1/2".
  Specifications and configurations are subject to change without notice.
  Measurements herein supersede all others published prior to publication date below.

For more information on options and accessories go to SculptureStone® Tubs Options on mtibaths.com

Elena MODEL #: 220

220R 65" x 32" x 22.5"

220F 65" x 32" x 21.5"

- Blower & required check valve for airbath must be remote mounted.
- Check valve must be installed higher than the rim of the tub.
- See the Installation & Operation Manual for more details.

Hydrotherapy	Package Contents	Part #	MSRP	
Soaker	Soaking bath - no jets. Includes an integrated slotted overflow with a toe-tap drain kit.	S220R (Half-Rolled Rim)	\$8,455	Crate / Handling Fee Applies
		S220F (Flat Rim)		
Air Bath	20 air jets, heated air blower, keypad, waterproof remote control. Includes an integrated slotted overflow with a toe-tap drain kit.	AST220R (Half-Rolled Rim)	\$13,845	Crate / Handling Fee Applies
		AST220F (Flat Rim)		

# Options Must be ordered at time of purchase

Quick Ship (QSPRI2) \$1,025 reduces lead time Please call for availability

Standard Color White, matte finish

Biscuit Color Upgrade (SSBI) \$310 matte finish

Additional material colors available for projects only. Please call MTI.

Hand-Polished Deep Gloss Finish (SSGLOSS) \$1,040 upcharge For white or biscuit

Exterior Color \$1,760 (SSCOLTG) Gloss Finish (SSCOLTM) Matte Finish Must specify color code:

Sapphire Blue (SB), Blue Lagoon (BL), Terracotta (TC), Onyx (OX), Nightfall (NF), Stratus Gray (TG), Stormgray (SG), Moonstone (MS) Adds 20 business days to standard lead time.

### Accessories

Teak Bath Mat (TKMAT3018) \$815 Measures 30" x 17.5" x 1" Custom sizes also available. Contact MTI for details.

Floor-Mounted High-Flow Tub Filler

Contemporary

Chrome (FILLC) \$1.480 Br. Nickel (FILLBN) \$1,710 Traditional

Chrome (FILLTC) \$1.505 Br. Nickel (FILLTBN) \$1,745

SculptureStone® Tub Tray

Without Stemware Holder (SSTRAY1) \$340

With Stemware Holder (SSTRAY2) \$450

Color and finish will come matched with tub

Teak Tub Tray

Slatted (TK-TRAY1) \$500 Solid (TK-TRAY2) \$570

Order with tub for best fit

# **Boutique Accessories** Packaging / Handling Fee Applies

SculptureStone® Bathroom Table (TABLE) \$825 matte finish

+\$430 gloss finish upcharge (SSGLOSSSNK)

Order with tub for best color match

SculptureStone® Standard Faucet Stand

Small - 3-hole capacity Large - 5-hole capacity

141/4" w x 213/4" h 22" w x 21¾" h

Matte (STAND) \$725 Matte (STANDL) \$855

+\$430 gloss finish upcharge (SSGLOSSSNK)

SculptureStone® Premium Faucet Stand

15" w x 39" h 10" w x 39" h

Matte (SSFSR3915MT) \$2,365 Matte (SSFSR3910MT) \$2,135

Gloss (SSFSR3915GL) \$2,720 Gloss (SSFSR3910GL) \$2,525

20" w x 23" h 15" w x 23" h

Matte (SSFSR2320MT) \$1,930 Matte (SSFSR2315MT) \$1,825 Gloss (SSFSR2315GL) \$2,180 Gloss (SSFSR2320GL) \$2,315

SculptureStone® Premium Component Stand

20" I x 22.5" h

2 of 2

Matte (SSPX1MT) \$2,000

Gloss (SSPX1GL) \$2,640

Compatible with select tub models.

Go to www.mtibaths.com

## **Drains & Overflow Kits** Must be ordered at time of purchase

## Toe Tap Drain Cover Finishes

PVC drain - Chrome included

- +\$50 upcharge Br. Nickel (WIOBN), Pol. Nickel (WIOPN)
- +\$85 upcharge Matte Black (WIOMB)
- +\$105 upcharge Oil-Rubbed Bronze<sup>+</sup> (WIOOR)
- +\$640 upcharge Special Finish\* (WIOSF)

Send finish sample to MTI Baths for best match.

† MTI has selected an oil-rubbed bronze finish that is compatible with Delta and many other manufacturers. To ensure best match, order as a Special Finish and submit a sample CSA # MTCT-220

\* Allow 2-4 weeks lead time for Special Finishes. Send sample for best match.

# Toe Tap SculptureStone® Drain Cover Finishes

Upgrade is in lieu of standard chrome to tap drain cover. White only

- +\$90 upcharge Matte Finish (SSWIOMT)
- +\$110 upcharge Gloss Finish (SSWIOGL)

Brass Tailpiece (WIOBS) \$85 in addition to finish charge listed above

Quick Drain Kit (WOQ) \$460