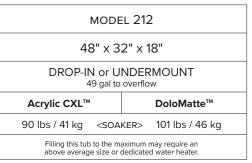
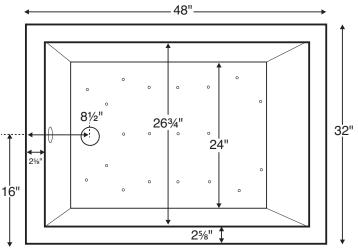
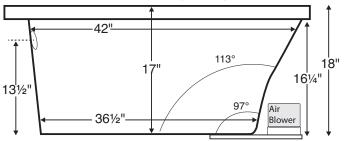
# **Designer Collection** Tubs

## Andrea<sup>®</sup> 25





#### This model cannot accommodate a deck mount tub filler. Shown with Air Massage Package.



**IMPORTANT:** Air baths and tubs with a pre-leveled foam base or frame system add 2-3" to overall tub height.

#### **IMPORTANT ORDERING & INSTALLATION INFORMATION**

- Before ordering or installing, please consider future access to equipment.
- · Add proper bedding compound to fully level and support bottom of tub.
- When equipped with an air bath package, pre-leveled foam base or frame system, overall tub height is increased by approx. 2-3" and is designed to install on a flat, level subfloor.
- · Radiance placed on airbath floor will affect placement of air jets.
- System components may extend beyond the perimeter of deck. · Please measure tub on-site before building tub decking.
- · Advise MTI when planning to use a glass enclosure. Relocation of controls may be necessary.
- · Suction and control locations may vary.

ELECTRICAL COMPO				
Hydrotherapy Package	Components Included	GFCI / 110V		
Standard Whirlpool	2-bhp pump	1-15 amp		
Stream Bath	½-bhp, ozone	1-20 amp		
Microbubbles	Microbubbles pump	1-15 amp		
Ultra Whirlpool	2-bhp pump, inline heater, ozone	2-15 amp		
Air Massage	heated blower	1-15 amp		
Air Massage Elite	heated blower, chromatherapy	1-15 amp		
Air Massage w/ Stream Bath	1/2-bhp pump, heated blower, ozone	1-20 amp		
Air Massage Elite w/ Stream Bath	1/2-bhp pump, heated blower, chromatherapy, ozone	1-20 amp		
Electrical requirements may change with the addition of optional therapy components. See specific option details or installation information. CSA Certified C/US; ANSI Z124.1 and ANSI 112.19.7				

# ELECTRICAL COMPONENTS & SPECIFICATIONS

Hydrotherapy Package	Components Included	GFCI / 110V	
Microbubbles with Air	Microbubbles pump, heated blower	1-20 amp	
Microbubbles with Air Elite	Microbubbles pump, heated blower, chromatherapy	2-15 amp	
Air with Whirlpool	2-bhp pump, heated blower	2-15 amp	
Air with Ultra Whirlpool	2-bhp pump, inline heater, heated blower, ozone	2-20 amp	
Air Elite with Whirlpool	2-bhp pump, heated blower, chromatherapy	2-15 amp	
Air Elite with Ultra Whirlpool	2-bhp pump, inline heater, heated blower, chromatherapy, ozone	2-20 amp	

See the Installation & Operation Manual for more details. MTI's Customer Service Monday-Friday 8am-6pm EST 800-783-8827 or service@mtibaths.com

Before discarding tub crate, check for accessories that may be packaged inside.
 All product measurements are ±1/2".
 Specifications and configurations are subject to change without notice.
 Measurements herein supersede all others published prior to publication date below.



CSA # MTDS-212 CSA # MTDS-212DM

Aromatherapy is eliminated for undermount applications

Air Baths, Pre-Leveled Foam Base or Frame Systems

increase overall height by 2-3".

Andrea<sup>®</sup> 25 MODEL 212 48" x 32" x 18"

Hydrotherapy	Daskana Cantanta	Acrylic CXL <sup>™</sup>		DoloMatte™	
Packages	Package Contents	Part #	MSRP	Part #	MSRP
Soaker So	Soaking bath - no jets	S212-DI	¢2.705	S212DM-DI	\$3,365
		S212-UM	\$2,765	S212DM-UM	
Stream Bath 6 side	6 side vents 2 and vents 1/2 kkn numn Orana	SM212-DI	\$5,310	SM212DM-DI	\$5,910
	6 side vents, 2 end vents, 1/2 bhp pump, Ozone	SM212-UM	\$5,510	SM212DM-UM	
Microbubbles 1	1 microbubbles infusion port and pump	M212-DI	\$6,085	M212DM-DI	\$6,685
		M212-UM		M212DM-UM	
Air Massago	20 air jets, heated air blower, Aromatherapy, pre-leveled foam base	AST212-DI	\$6,415	AST212DM-DI	\$7,015
Air Massage		AST212-UM	\$0, <del>4</del> 15	AST212DM-UM	
	30 air jets, heated air blower, Aromatherapy, Chromatherapy LED lighting, Spa Mode, pre-leveled foam base	AE212-DI	\$8,315	AE212DM-DI	\$8,915
		AE212-UM		AE212DM-UM	
	s side vents, 2 end vents, 1/2 bhp pump, Ozone, 20 air jets, heated	ASTSM212-DI	\$8,460	ASTSM212DM-DI	\$9,060
	air blower, Aromatherapy, pre-leveled foam base	ASTSM212-UM		ASTSM212DM-UM	
Air Massago Elito	6 side vents, 2 end vents, 1/2 bhp pump, Ozone, 30 air jets, heated air blower, Aromatherapy, Chromatherapy LED lighting, Spa Mode, pre-leveled foam base	AESM212-DI	\$10,560	AESM212DM-DI	\$11,160
		AESM212-UM		AESM212DM-UM	
	1 microbubbles infusion port and pump, 20 air jets, heated air blower, Aromatherapy, pre-leveled foam base	ASTM212-DI	\$9,135	ASTM212DM-DI	\$9,735
		ASTM212-UM		ASTM212DM-UM	
Microbubbles with Air Massage Elite	1 microbubbles infusion port and pump, 30 air jets, heated air blower, Aromatherapy, Chromatherapy LED lighting, Spa Mode, pre-leveled foam base	AEM212-DI	\$10,935	AEM212DM-DI	\$11,535
		AEM212-UM		AEM212DM-UM	

RECOMMENDED SENSORY THERAPIES

#### Chromatherapy

(LE) **\$800** underwater lighting *2 LED lights included* 

#### Audiotherapy

(STEREOBT) **\$1,390** 2 transducers with bluetooth and amplifier (BTREMOTE) **\$600** bluetooth remote (STEREOH202) **\$1,575** 4 transducers *amplifier not included* 

#### Thermaltherapy

(RAD100) **\$1,595** Radiance® 2 heated zones included (HTISOAK) **\$825** 



# For more information on options and accessories go to Acrylic Tub Options at mtibaths.com

## Andrea<sup>®</sup> 25 MODEL 212

<b>Options</b> <i>Must be ordered at time of purchase.</i>	Hydrotherapy Equipment & Cleaning Systems			
Standard Colors White (CWH) Biscuit (CBS) Please call for availability of special colors.	Must be ordered at time of purchase.         Inline Heater maintains water temperature         For Whirlpools or Stream Bath (HTI) \$570         Uses existing pump         Cannot be combined with Microbubbles.			
Quick Ship reduces lead time (QSPRI) \$430 Please call for availability				
Inline Heater maintains water temperature For Soaker or Air Baths (HTISOAK) <b>\$825</b> Includes a recirculating pump Cannot be combined with Microbubbles.	Whirlpool Cleaning Systems         Fill-Flush (FFSO) \$590         Simple Touch (FFE) \$1,020         Must specify stub-out location on order. See page 1 for location options.			
Virtual Spout high-flow integrated tub filler (FPMJ) <b>\$450</b> Must specify stub-out location on order. See page 1 for location options.	Whirlpool Jets Pump upgrade may be advisable for optimal performan when adding jets.			
Grab Bars from \$330 Selections vary. Personalization available.	Point-Massage Jet Extra Point-Massage Jet (EJ) <b>\$315</b>			
Textured, Slip-Resistant Bottom (TXTBTM) \$105 Compliant with ASTM C 1028-07 friction coefficient.	Micro-Jet from \$360 Jet styles and packages vary. Personalization available. Pump Upgrade - 3-bhp (PUMP3) \$315			
Low-Profile Rim - reduces rim height to 1" (LPR) \$265	Jet Trim Kits			
Accessories	For Standard Whirlpool Chrome (TRC) <b>\$270</b> , Brushed Nickel (TRBN) <b>\$725</b>			
Pillows from \$180	For Ultra Whirlpool Chrome (TRCU) <b>\$370</b> , Brushed Nickel (TRBNU) <b>\$960</b> Other finishes available.			
Teak Bath Mat (TKMAT3018) \$815				
Custom sizes also available. Contact MTI for details and pricing.	Ozonator (OZONE) \$515 Cannot be added to soakers or airbaths without combination hydrotherapy package or HTISOAK.			
Teak Tub Tray Slatted (TK-TRAY1) <b>\$500</b> Solid (TK-TRAY2) <b>\$570</b>				

### **Installation Options** *Must be ordered at time of purchase.*

Pre-Leveled Foam Base (PLFOAM) \$295
All airbaths include a pre-leveled foam base.
Pre-Leveled Frame and Foam Base (PLF) \$740
Pre-Leveled Frame and Foam Base with Skirting (Acrylic CXL<sup>™</sup> tubs only)
For pricing and details go to mtibaths.com

Toe Tap

#### **Tile Flange**

Factory-Installed on 3 sides - rigid ABS (TFK3) **\$200** Field Install Kit - includes rigid ABS & adhesive (TFKNI) **\$185** IMPORTANT: Must specify flange location(s) on order of Factory-Installed Flange. Not available with optional Low-Profile Rim.

Toe Tap Rectangular Overflow must be ordered at time of purchase

Toe Tap Rectangular Overflow – PVC Drain Kit Chrome (WOTRC) **\$470** Brushed Nickel (WOTRBN) **\$430** 

White (WOTRW) **\$525** Lift & Turn Drain Finishes – PVC Drain Kit Chrome (WOC) **\$185** White (WOW) **\$245** Brushed Nickel (WOBN) **\$305** 

## Slim-Line Overflow with Toe Tap Drain Must be ordered at time of purchase.

- Low profile overflow is factory installed
- Overflow measures 4.5" x 1"

**Drains & Overflow Kits** 

Chrome (WOCD) \$410

Drain Finishes – PVC Drain Kit

White/Biscuit (WOCDW) \$440

Brushed Nickel (WOCDBN) \$490

Polished Nickel (WOCDPN) \$540

Polished Brass (WOCDBR) \$690

MTI does not offer a brass body cable drain kit.

Special Finishes\* (WOCDSF) \$1,135

Oil-Rubbed Bronze<sup>+</sup> (WOCDOR) \$550

**Cable Driven** 

- Provides a deeper soak
- Not available for commercial applications
- Slim-Line Overflow with Toe Tap Drain PVC Drain Chrome (SLOTC) **\$500** Brushed Nickel (SLOTBN) **\$530** Polished Nickel (SLOTPN) **\$555** White (SLOTW) **\$430**

Round Overflow – PVC Drain Kit

Brushed Nickel (WOTTBN) \$385

Polished Nickel (WOTTPN) \$385

Special Finishes\* (WOTTSF) \$1,145

Brushed Nickel (WOTTSBBN) \$810

Polished Nickel (WOTTSBPN) \$810

Round Overflow – Solid Brass Drain

Chrome (WOTTC) \$380

Chrome (WOTTSBC) \$810

#### Slim-Line Overflow with Toe Tap Drain

Solid Brass Drain Chrome (SLOTSBC) **\$930** Brushed Nickel (SLOTSBBN) **\$935** Polished Nickel (SLOTSBPN) **\$935** White (SLOTSBW) **\$965** 

<sup>+</sup> MTI has selected an oil-rubbed bronze finish that is compatible with Delta and many other manufacturers. To ensure best match, order as a Special Finish and submit a sample. \* Allow 2-4 weeks lead time for Special Finishes. Send sample for best match.



CSA # MTDS-212 CSA # MTDS-212DM