# **MOEN**®

## **Specifications**

#### **DESCRIPTION**

- Metal construction with varoius finishes idenditfied by suffix
- Shower Only kits include showerhead, arm, flange
- Tub/shower kits include showerhead, arm, flange and diverter spout

#### ODEBATION

- Flow lever operates counterclockwise through a 100° arc with shut off at 6 o'clock and maximum flow at the 2 o'clock position. Shut off in clockwise direction
- Temperature lever operates through a 200° arc with maximum cold at full clockwise rotation and maximum hot at full counterclockwise rotation
- Factory established temperature range from 70°F (21°C) to 120°F (49°C)
- Adjustable temperature limit stop to control maximum hot water temperature
- Thermostatic and pressure balancing mechanism maintains selected discharge temperature to +/- 3.6° F (+/- 2°C)

#### **FLOW**

 EP suffix models contain a showerhead limited to 1.75 gpm (6.6 L/min)

#### **CARTRIDGE**

- 1214 Thermostatic and pressure balancing cartridge design with non metallic/nonferrous materials
- Not compatible with back to back installations

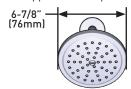
#### STANDARDS

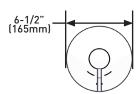
- Third party certified to ASME A112.18.1/CSA B-125-1, ASSE 1016/ASME A112.1016/CSA B.125.16 and all applicable requirements reference therein
- Moen's M-CORE™ thermostatic and pressure balance system is capable of meeting the pressure and temperature variation requirements of ASSE 1016/ASME A112.1016/CSA B125.16 when tested as low as 1.5 gpm (5.7 L/min)
- EP suffix models are third party certified to EPA WaterSense®
- ADA compliant for lever handle

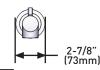
#### WARRANTY

• Lifetime limited warranty against material or manufacturing defects to the original homeowner

10 year limited warranty when used in a multifamily installation 5 year limited warranty when used in a commercial installation Visit www.moen.com/support for complete details and limitations









**CRITICAL DIMENSIONS** DO NOT SCALE



### Align™ M-CORE™ 4-Series

Tub/Shower Trim

MODELS: UT4293EP Series - Tub/Shower EP Trim
UT4292 Series - Shower EP Trim
UT4291 Series - Valve Trim

NOTE:

Valves: U130 Series and U140 Series

