

Buy it for looks. Buy it for life.®

There is more than 1 version of this model. Page down to identify the version you have.

#### **DESCRIPTION**

- Duralock™ quick connect installation
- · Metal construction with various finishes identified by suffix
- 1/2" IPS connections

#### **OPERATION**

- Lever style handles
- Maximum handle rotation angle is 90° to full on for either handle
- Hot side counterclockwise to open (clockwise to close)
- Cold side clockwise to open (counterclockwise to close)
- Includes hot and cold temperature indicators

#### **FLOW**

 Water usage is limited to these maximum flow rates as indicated by the corresponding product markings

° 1.2 gpm max (4.5L/min) at 60 psi

#### CARTRIDGE

- 1234™ Duralast™ cartridge
- · Nonmetallic, nonferrous and stainless steel material

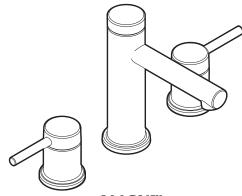
#### **STANDARDS**

- Third party certified to WaterSense,® ASME A112.18.1/CSA B125.1, and all applicable requirements referenced therein
- Certified to NSF 61/9 & 372
- Products marked with 1.2 gpm are compliant with California water efficiency regulations
- Complies with California Proposition 65 and with the Federal Safe Drinking Water Act
- ADA for lever handles

#### **WARRANTY**

- Lifetime limited warranty against leaks, drips and finish defects to the original consumer purchaser
- 5 year warranty if used in commercial installations

# Specifications



ALIGN™
Two Handle Widespread
Lavatory Faucet Trim

Models: T6193 series

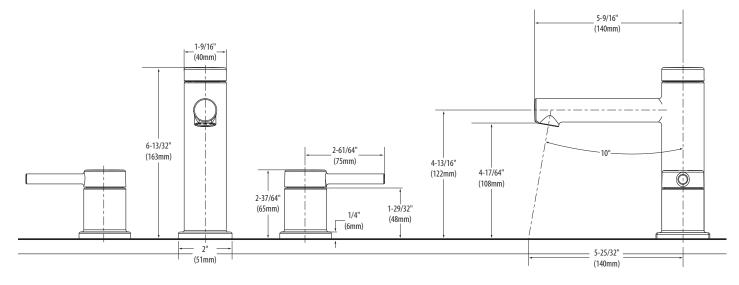
**Valve:** 9000, 69000

**NOTE:** THIS FAUCET IS DESIGNED TO BE INSTALLED

THRU 3 HOLES, 1-1/8" MIN. DIA.

**NOTE:** FOR DECK THICKNESS 1-1/2" to 3", USE SERVICE KIT #175709. VALVES INSTALL THROUGH 1-1/4" DIA. HOLE.







### **CRITICAL DIMENSIONS**

(DO NOT SCALE)

FOR MORE INFORMATION CALL: 1-800-BUY-MOEN www.moen.com

01/13/2016 SPC14142 30000027420 Rehasol 02



Buy it for looks. Buy it for life.®

#### **DESCRIPTION**

- Quick connect system
- Metal construction with various finishes identified by suffix
- 1/2" IPS connections

#### **OPERATION**

- Lever style handles
- Maximum handle rotation angle is 90° to full on for either handle
- Hot side counterclockwise to open (clockwise to close)
- Cold side clockwise to open (counterclockwise to close)
- Includes hot and cold temperature indicators

#### **FLOW**

 Flow is limited to 1.5 gpm max (5.7L/min) at 60 psi, for products made before October 2008 flow is limited to 2.2 gpm max (8.3 L/min)

#### **CARTRIDGE**

- 1224 cartridge design
- · Nonmetallic, nonferrous and stainless steel material

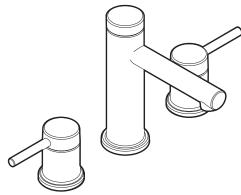
#### **STANDARDS**

- Complies with California Proposition 65 and with the Federal Safe Drinking Water Act
- ADA for lever handles

#### WARRANTY

- Lifetime limited warranty against leaks, drips and finish defects to the original consumer purchaser
- 5 year warranty if used in commercial installations

# Specifications



ALIGN™ Two Handle Widespread Lavatory Faucet Trim

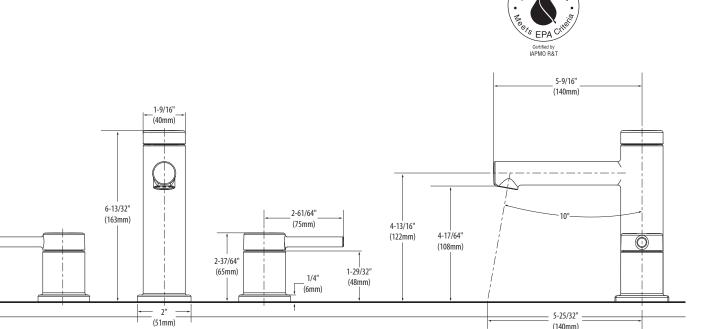
Models: T6193 series

**Valve:** 9000, 69000

**NOTE:** THIS FAUCET IS DESIGNED TO BE INSTALLED

THRU 3 HOLES, 1-1/8" MIN. DIA.

**NOTE:** FOR DECK THICKNESS 1-1/2" to 3", USE SERVICE KIT #115001. VALVES INSTALL THROUGH 1-1/4" DIA. HOLE.





### **CRITICAL DIMENSIONS**

(DO NOT SCALE)

FOR MORE INFORMATION CALL: 1-800-BUY-MOEN

01/13/2016 SPC14142 30/01/02/1620 Rehasol 02



Buy it for looks. Buy it for life.®

There is more than 1 version of this model. Page down to identify the version you have.

#### **DESCRIPTION**

- Duralock™ quick connect system
- Brass construction
- 1/2" IPS connections
- · Includes pop-up waste assembly

#### **OPERATION**

- Hot side counterclockwise to open (clockwise to close)
- Cold side clockwise to open (counterclockwise to close)

#### CARTRIDGE

1234 cartridge design with nonmetallic and stainless steel materials

#### **STANDARDS**

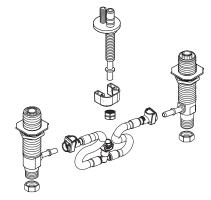
### When Trim Kit is added to M•Pact valve, the product is:

- Third party certified to meet ASME A112.18.1/CSA B125.1 and all applicable requirements referenced therein including NSF61/9 & 372
- Complies with California Proposition 65 and with the Federal Safe Drinking Water Act

#### **WARRANTY**

- Lifetime limited warranty against leaks, drips and finish defects to the original consumer purchaser
- 5 year warranty if used in commercial installations

# Specifications



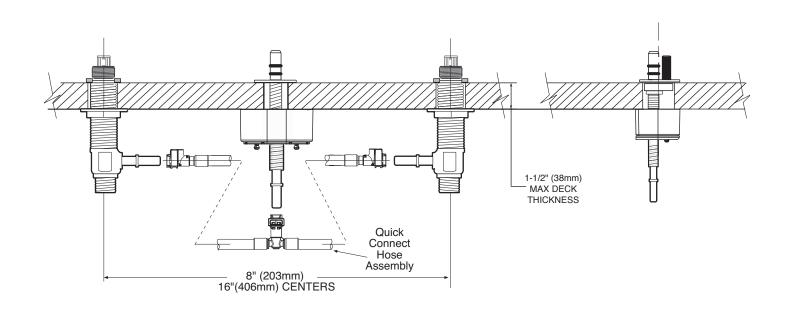
M•PACT VALVE
Widespread Lavatory Rough-in Valve

Models: 9000, 69000 (69000-Bulk Packed 6 per carton)

**NOTE:** FOR DECK THICKNESS 1-1/2" to 3", USE SERVICE KIT #175709. VALVES INSTALL THROUGH 1-1/4" DIA. HOLE.

NOTE: SPOUT INSTALLS THROUGH 1-1/8" MIN. DIA. HOLE. VALVES INSTALL THROUGH 1-1/8" MIN. DIA. HOLE.

**NOTE:** MAXIMUM HOLE DIA. 1-1/2"



## **CRITICAL DIMENSIONS**

(DO NOT SCALE)

FOR MORE INFORMATION CALL: 1-800-BUY-MOEN www.moen.com



- · Quick connect system
- Brass construction

**DESCRIPTION** 

- 1/2" IPS connections
- · Includes pop-up waste assembly

#### **OPERATION**

- Hot side counterclockwise to open (clockwise to close)
- · Cold side clockwise to open (counterclockwise to close)

#### CARTRIDGE

1224 cartridge design with nonmetallic and stainless steel materials

#### **STANDARDS**

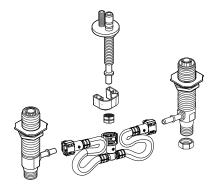
When Trim Kit is added to M•Pact valve, the product is:

- Third party certified to meet ASME A112.18.1/CSA B125.1 and all applicable requirements referenced therein including NSF61/9 & 372
- Complies with California Proposition 65 and with the Federal Safe Drinking Water Act

#### WARRANTY

- Lifetime limited warranty against leaks, drips and finish defects to the original consumer purchaser
- 5 year warranty if used in commercial installations

# Specifications



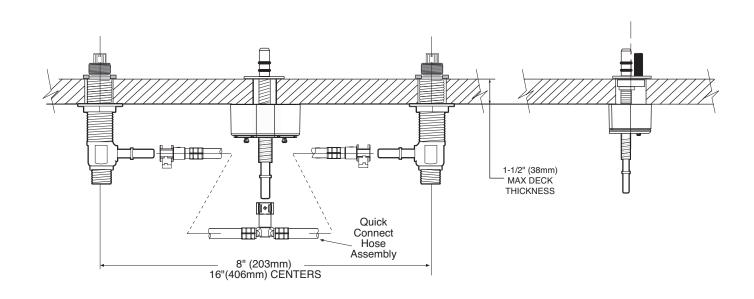
M•PACT VALVE
Widespread Lavatory Rough-in Valve

**Models:** 9000, 69000 **(69000-Bulk Packed 6 per carton)** 

**NOTE:** FOR DECK THICKNESS 1-1/2" to 3", USE SERVICE KIT #175709. VALVES INSTALL THROUGH 1-1/4" DIA. HOLE.

**NOTE:** SPOUT INSTALLS THROUGH 1-1/8" MIN. DIA. HOLE. VALVES INSTALL THROUGH 1-1/8" MIN. DIA. HOLE.

**NOTE:** MAXIMUM HOLE DIA. 1-1/2"



## **CRITICAL DIMENSIONS**

(DO NOT SCALE)

FOR MORE INFORMATION CALL: 1-800-BUY-MOEN www.moen.com