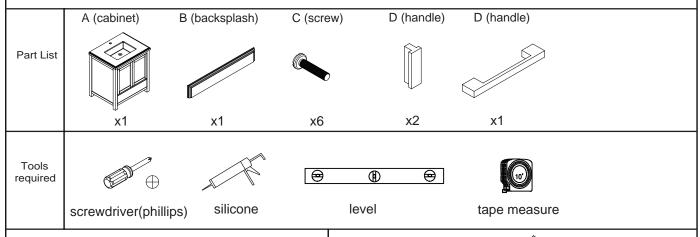
Installation Instructions

Notes: We recommend that you rough-in the drain and water lines after receiving the unit.

The vanity should be installed by a professional plumber.

Drainer pipe and trap are not included.

If you experience any difficulties with this product, do not return to the point of purchase. Please contact MISENO directly at **infoservice@miseno.com**, and we will help resolve your issue.



Step 1

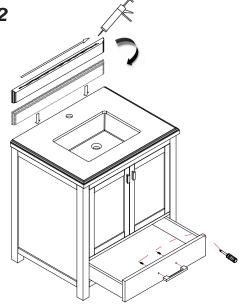
CAUTION

Handle the backsplash with extreme care! Stone backsplash are very fragile.

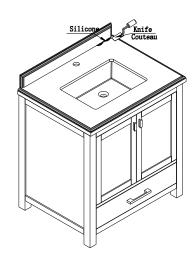
Always handle gently and place them flat on a soft surface.



Step 2



Step 3



Step 4

