

• Please check your product packaging to make sure the included accessories are in the list of standard accessories. If any parts are missing please contact your dealer immediately.

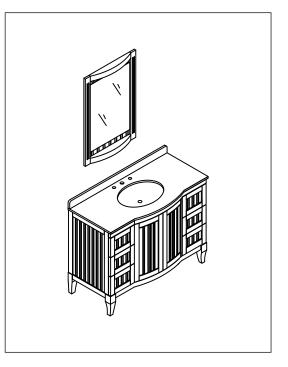
• Do not allow any sharp objects to come into contact with the cabinet, as it will scratch the surface.

• Continuous and prolonged exposure to direct sunlight may cause discoloration to the wood.

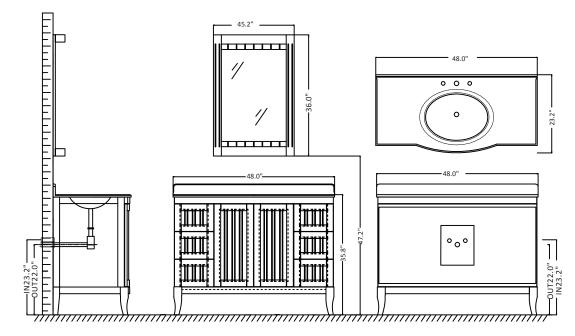
• Do not put any hot appliances directly on or near the cabinet.

• Please avoid using cleaning products that contain bleach or ammonia.

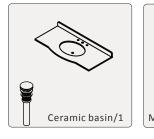
• Wood surfaces should only be cleaned with wood care products such as soapy water or furniture polish.



# INSTALLATION



## MAIN BODY PARTS







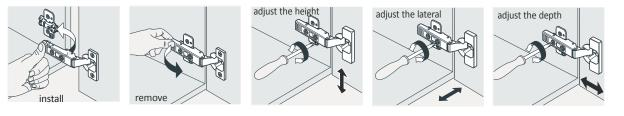
# **INSTALLATION PARTS**



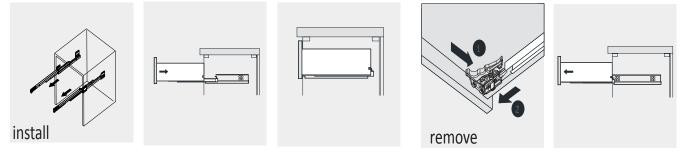
#### INSTALLATION TOOLS



#### INSTALLATION, REMOVAL, ADJUSTMENT OF TOP FAST-LOADING HINGE



## DRAWER ADJUSTMENT



## INSTALLATION INSTRUCTIONS

