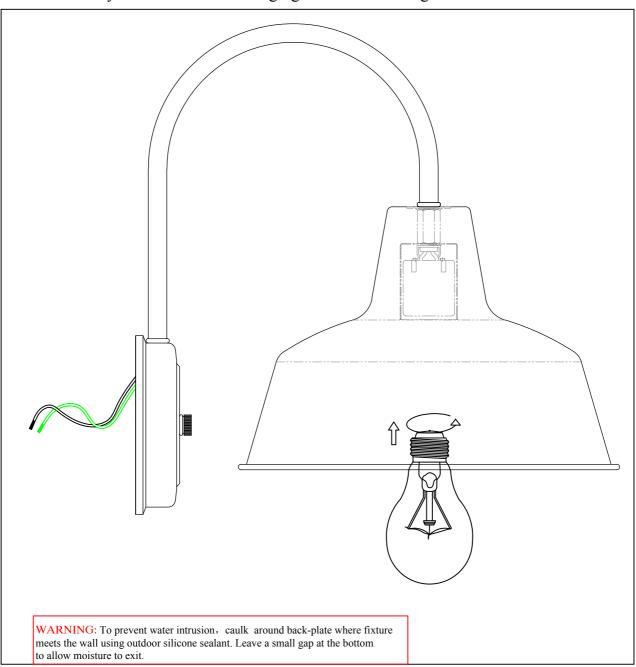


PRODUCT NAME: Pier M 1-Light Wall Sconce

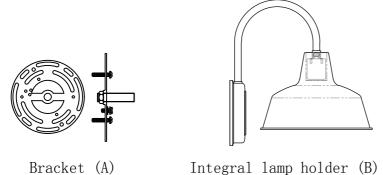
ITEM NUMBER: 35016

Please consult your electrician for hanging fixture and wiring.

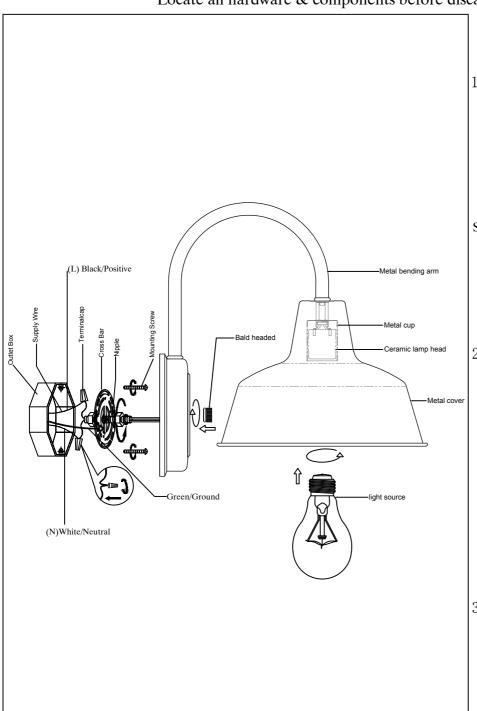


Bulb (not included): : 1 x 60W Candelabra Bulb

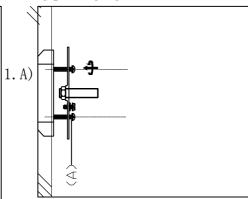
IMPORTANT: Turn off the power at the main fuse or circuit breaker box before starting installation



Locate all hardware & components before discarding packaging

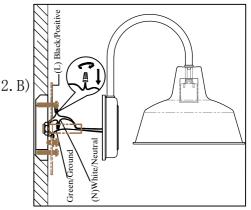


Cleaning & Care: Clean with soft cloth and a mild detergent. Do not use abrasive cleaner.

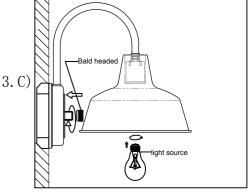


decorative nut(C)

Step.1 Remove mounting bracket from fixture and install to electrical box.



Step.2 Wire fixture to wires in outlet box. Black wire is positive, white is neutral, bare wire is ground.



Step.3 Put the connected line into the electric box and fasten the light body with the decorative nut.

Page 2 of (2)