

#### DIGITAL NAVIGATION

Ordering Tree nLight Platform Controls Photometrics Performance Data

## **FEATURES & SPECIFICATIONS**

**INTENDED USE** — The BLT Best-in-Value Low Profile LED luminaire features a popular center basket design that offers a clean, versatile style and volumetric distribution. High efficacy LED light engines deliver energy savings and low maintenance compared to traditional sources. An extensive selection of configurations and options make the BLT the perfect choice for many lighting applications including schools, offices and other commercial spaces, retail, hospitals and healthcare facilities. The low profile BLT design (2-3/8") also makes it an excellent choice for renovation projects.

**CONSTRUCTION** — Prior to fabrication, BLT components are coated with a proprietary paint blend and die-formed for dimensional consistency.

The BLT reflector is available in both smooth and ribbed finishes. For a ribbed finish, add RIB to the end of the product description. See the ordering tree below for additional detail.

End plates contain easy-to-position integral T-bar clips for securely attaching the luminaire to the T-grid. For additional T-grid security, optional screw on T-bar clips are available.

Diffusers are extruded from impact modified acrylic for increased durability.

LED boards and drivers are accessible from the plenum.

**OPTICS** — Volumetric illumination is achieved by creating an optimal mix of light to walls, partitions and vertical and horizontal work surfaces – rendering the interior space, objects and occupants in a more balanced, complimentary luminous environment. High performance extruded acrylic diffusers conceal LEDs and efficiently deliver light in a volumetric distribution. Four diffuser choices available – curved and square designs with ribbed or a smooth frosted finish.

**ELECTRICAL** — Long-life LEDs, coupled with high-efficiency drivers, provide superior quantity and quality of illumination for extended service life. 80% LED lumen maintenance at 60,000 hours (L80/60,000). Color Variation within 3-step MacAdam ellipse (3SDCM).

Non-Configurable BLT: Generic 0-10 volt dimming driver. Dims to 10%

**Configurable BLT:** available in High Efficiency (HE) versions for applications where a lower wattage (over the standard product) is required. The High Efficiency versions deliver >130 LPW and can be specified via the Lumen Package designations in the Ordering Information below.

eldoLED driver options deliver choice of dimming range, and choices for control, while assuring flicker-free, low-current inrush, 89% efficiency and low EMI.

Optional integrated nLight\*controls make each luminaire addressable - allowing it to digitally communicate with other nLight enabled controls such as dimmers, switches, occupancy sensors and photocontrols. Connection to nLight is simple. It can be accomplished with integrated nLight AIR wireless RIO, RES7 sensors, or through standard Cat-5 cabling. nLight offers unique plug-and-play convenience as devices and luminaires automatically discover each other and self-commission. nLight AIR is commissioned easily through an intuitive mobile app.

Lumen Management: Unique lumen management system (option N80) provides on board intelligence that actively manages the LED light source so that constant lumen output is maintained over the system life, preventing the energy waste created by the traditional practice of over-lighting.

Step-level dimming option allows system to be switched to 50% power for compliance with common energy codes while maintaining fixture appearance.

Driver disconnect provided where required to comply with US and Canadian codes.

**SENSOR**— Integrated sensor (individual control): Sensor Switch MSD7ADCX ((Passive infrared (PIR)) or MSDPDT7ADCX ((PIR/Microphonics Dual Tech (PDT)) integrated occupancy sensor/automatic dimming photocell allows the luminaire to power off when the space is unoccupied or enough ambient light is entering the space. See page 4 for more details on the integrated sensor.

Integrated Sensor (nLight Wired Networking): This sensor is nLight-enabled, meaning it has the ability to communicate over an nLight network. When wired, using CAT-5 cabling, with other nLight-enabled sensors, power packs, or WallPods, an nLight control zone is created. Once linked to a Gateway, directly or via a Bridge, the zone becomes capable of remote status monitoring and control via SensorView software. See page 4 for the nLight sensor options.

Integrated Smart Sensor (nLight Air Wireless Platform): The RES7 sensor is nLight AIR enabled, meaning it has the ability to communicate over the wireless nLight control platform. It is available with an automatic dimming photocell, and either a digital PIR or a microphonics (PDT) dual technology occupancy sensor. It pairs to other luminairs and wall switches through our mobile app, CLAIRITY, which allows for simple sensor adjustment. See page 4 for more details on the Integrated Smart Sensor.

**INSTALLATION** — The BLT's low profile design of only 2-3/8" provides increased installation flexibility especially in restrictive plenum applications. The BLT fits into standard 15/16" and narrow 9/16" T-grid ceiling systems.

Suitable for damp location.

For recessed mounting in hard ceiling applications, Drywall Grid Adapters (DGA) are available as an accessory. See Accessories section.

**LISTINGS** — CSA Certified to meet U.S. and Canadian standards. IC rated.

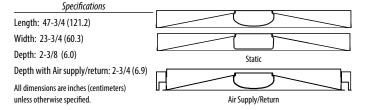
DesignLights Consortium® (DLC) Premium qualified product. Not all versions of this product may be DLC Premium qualified. Please check the DLC Qualified Products List at <a href="https://www.designlights.org/QPL">www.designlights.org/QPL</a> to confirm which versions are qualified.

**WARRANTY** — 5-year limited warranty. Complete warranty terms located at: www.acuitybrands.com/support/customer-support/terms-and-conditions

**NOTE:** Actual performance may differ as a result of end-user environment and application. All values are design or typical values, measured under laboratory conditions at 25 °C. Specifications subject to change without notice.

Catalog Number	
Notes	
Туре	





### **Embed nLight controls today. Prepare for tomorrow.**



# \*\* Capable Luminaire

This item is an A+ capable luminaire, which has been designed and tested to provide consistent color appearance and out-of-the-box control compatibility with simple commissioning.

- All configurations of this luminaire meet the Acuity Brands' specification for chromatic consistency
- This luminaire is part of an A+ Certified solution for nLight® control networks when ordered with drivers marked by a shaded background\*
- This luminaire is part of an A+ Certified solution for nLight control networks, providing advanced control functionality at the luminaire level, when selection includes driver and control options marked by a shaded background\*

To learn more about A+, visit <a href="https://www.acuitybrands.com/aplus">www.acuitybrands.com/aplus</a>.

\*See ordering tree for details

COMMERCIAL INDOOR BLT-2X4



Example: 2BLT4 40L ADP EZ1 LP840

ORDERING INFORMATION

Lead times will vary depending on options selected. Consult with your sales representative.

2BLT4						
Series	Air function	Lumens <sup>2</sup>	Diffuser	Voltage	Driver	Color temperature
2BLT4 2x4 BLT	(blank) Static A Air supply/ return <sup>1</sup>	Standard efficiency (>100 LPW)         High efficiency <sup>3,4</sup> (>130 LPW)           30L 3000         30LHE 3000           40L 4000         40LHE 4000           48L 4800         48LHE 4800           60L 6000         60LHE 6000           72L 7200         72LHE 7200           85L 8500         85LHE 8500           100L 10000         120L 12000	ADP Curved, ribbed ADSM Curved, smooth SDP Square, ribbed SDSM Square, smooth Includes trim rings to match sensored version ADPT Curved, ribbed ADSMT Curved, smooth SDPT Square, ribbed SDSMT Square, smooth	(blank) MVOLT 120 120V 277 277V 347 347V <sup>5</sup>	EZ1 eldoLED dims to 1% (0-10 volt dimming)  GZ1 Dims to 1% (0-10V dimming) 6  GZ10 Dims to 10% (0-10V dimming) 6  SLD Step-level dimming 7	LP830 82CRI, 3000 K LP835 82CRI, 3500 K LP840 82CRI, 4000 K LP850 82CRI, 5000 K LP930 90CRI, 3000K LP935 90CRI, 3500K LP940 90CRI, 4000K LP950 90CRI, 5000K

nLight Int	erface	Control 10			
nLight W	ired	nLight Wire	I	Individual Co	ntrol
(blank)	no nLight ® interface	(blank)	No sensor control	MSD7ADCX	PIR integral occupancy sensor with automatic dimming control photocell 12
N80	nLight with 80% lumen management	NES7	nLight™ nES 7 PIR integral occupancy sensor 11	MCDDDTZADCV	, ,
N80EMG N100	nLight with 80% lumen management For use with generator supply EM power <sup>8</sup> nLight without lumen management	NESPDT7 NES7ADCX	nLight™ nES PDT 7 dual technology integral occupancy control <sup>11</sup> nLight™ nES 7 ADCX PIR integral occupancy sensor with automatic dimming photocell <sup>11</sup>	MSDPDT7ADCX	PDT integral occupancy sensor with automatic dimming control photocell <sup>12</sup>
N100 N100EMG		NESPDT7ADCX	<b>31</b>		
NIOUEINIG	For use with generator supply EM power <sup>8</sup>	NESPUTAUCA	with automatic dimming photocell 11		
nLight W	ireless	nLight Wireless			
(blank) NLTAIR2	no nLight ® interface nLight AIR Generation 2 enabled 9	RES7	nLight AIR PIR integral occupancy sensor with automatic dimming photocell for Networking Capabilities		
	j	RES7PDT	nLight AIR microphonics dual technology occupancy sensor with automatic dimming photocell		
		RIO	nLight AIR radio module without sensor		
		RES7EM	nLight AIR PIR integral occupancy sensor with automatic dimming photocell and UL924 Emergency Operation, via power interrupt detection <sup>23</sup>		
		RES7PDTEM	nLight AIR microphonics dual technology occupancy sensor with automatic dimming photocell and UL924 Emergency Operation, via power interrupt detection <sup>23</sup>		
		RIOEM	nLight AIR radio module less sensor, with UL924 Emergency Operation, via power interrupt detection <sup>23</sup>		

Standy Mode	Options		
NOC NOC Occupancy sensor disabled <sup>13</sup>	RIB Ribbed reflector  EL7L 700 lumen battery pack (Noncompliant with CA T20) <sup>14</sup> EL14L 1400 lumen battery pack (Noncompliant with CA T20) <sup>14</sup> EL14LSD 1400 lumen battery pack with self-diagnostic testing feature (Noncompliant with CA T20) <sup>14,15</sup> E10WLCP EM Self-Diagnostic battery pack, 10W Constant Power, Certified in CA Title 20 MAEDBS <sup>14</sup>	CP Chicago plenum¹6  BGTD Bodine Generator Transfer Device¹7  PWS1836 6′ pre-wire, 3/8″ diameter, 18 gauge, 1 circuit  PWS1846 PWSLV Two cables: one 6′ pre-wire, 3/8″ diameter, 18 gauge, 2 circuits; one 6′ pre-wire, 3/8″ diameter, 18 gauge, 2 circuits; one 6′ pre-wire, 3/8″ diameter, 18 gauge, 2 circuits; one 6′ pre-wire, 3/8″ diameter, 18 gauge, 1 circuit w/low voltage purple and grey wires¹8	GLR Fast-blowing fuse <sup>19</sup> GMF Slow-blowing fuse <sup>19</sup> NPLT Narrow pallet RRL_ RELOC®-ready luminaire <sup>20</sup> LATC Earthquake clip DWAM Anti-Microbial paint JP14 Job packaging <sup>21</sup> JP18 Job packaging IP5X Gasketed diffuser compartment to meet IP5X rating <sup>22</sup>

#### Notes

- Consult factory for airflow data.
  Approximate lumen output.
  All versions may not achieve 130+ LPW. Refer to photometry on www.acuitybrands.com.
  Air supply/return option, 90 CRI, and versions with integral sensor trim rings may not achieve 130 LPW.
  Not available with SLD, ELTJ, EL14L, or E10WLCP options.
  GZ1 and GZ10 not available with any Control or Sensor options Not available with N80, N80EMG, N100, N100EMG, NLTAIR, or occupancy control.
  nLight EMG option requires a connection to existing nLight network.

- Power is provided from a separate N80 or N100 enabled fixture.

  Must order with RES7, RES7PDT, or RIO module. Only available with EZ1 driver. Not available with 85L, 100L, or 120L options.

  Must specify diffuser with trim rings. See sensor options on page 4.


  Requires N80, N80EMG, NIO, or N100EMG. Only available with EZ1 driver.

  Only available with EZ1 driver option. 0-10v dimming wires not accessible via access plate.

- 13
- Can only be ordered in conjunction with EZ1, NLTAIR2, RES7/RES7PDT. Occupancy sensor disabled at factory but can be re-enabled upon commissioning.
- When using pre-wire option, use PWS1846 or PWS1846 PWSLV. For more information, please see the PSSD2 specification sheet.
- Not available with N80, N80EMG, N100, or N100EMG.
  Must specify voltage. Requires BSE labeling, voltage specific. Consult factory for options.
  Not available with nlight wired/wireless network or individual controls. Must specify voltage, 120 or 277, with GLR and GFM fusing.
  For ordering logic consult RRL 2013.
  Only available with option: NES7, NESPDT7, NESPDT7ADCX, MSD7ADCX, MSDPDTADCX, RES7, RES7PDT, RIO.
  Not available with air supply/return or Wired Networking (NES\_) and Individual Control (MSD\_) sensors.
  See UL924 Sequence of Operation chart on page 3.

- 20 21
- 22

# **Multiple Diffuser Options**

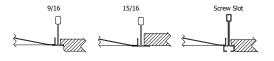


# **Non-Configurable BLT**

Non-Configurable	BLT							
Stock/MT0	Catalog Description *	UPC	Lumens	Wattage	LPW	Color Temperature	Voltage	Pallet Qty
Stock	2BLT4 40L ADP LP835	00190887470789	4000	31	129	3500K/82 CRI	120-277	28
	2BLT4 40L ADP LP840	00190887470765	4063	31	131	4000K/82CRI	120-277	28
	2BLT4 46L ADP LP835	00190887468656	4960	38	131	3500K/82 CRI	120-277	28
	2BLT4 46L ADP LP840	00190887468649	5039	38	133	4000K/82CRI	120-277	28
	2BLT4 40L ADP EL14L LP835	00190887470925	4000	31	129	3500K/82 CRI	120-277	28
	2BLT4 40L ADP EL14L LP840	00190887470918	4063	31	131	4000K/82 CRI	120-277	28
	2BLT4 46L ADP EL14L LP835	00190887468670	4960	38	131	3500K/82 CRI	120-277	28
	2BLT4 46L ADP EL14L LP840	00190887468663	5039	38	133	4000K/82 CRI	120-277	28
MTO	2BLT4 40L ADP 347 LP835	00193047562188	4000	31	129	3500K/82 CRI	347	28
	2BLT4 40L ADP 347 LP840	00193047059183	4063	31	131	4000K/82CRI	347	28
	2BLT4 46L ADP 347 LP835	00193047562225	4960	38	131	3500K/82 CRI	347	28
	2BLT4 46L ADP 347 LP840	00193047686426	5039	38	133	4000K/82CRI	347	28

<sup>\*</sup>Generic 0-10V Dimming to 10%.

MOUNTING DATA					
Ceiling Type	Appropriate Trim Type				
Exposed grid tee (1' and 9/16")	G				
Concealed grid tee	G				
Plaster or plasterboard	G*				



\*DGA accessory available to provide ceiling trim flange and fixture support for plaster or plasterboard ceiling. Recommended rough-in dimensions for DGA installation is  $24\text{-}3/4\text{"}\times24\text{-}3/4\text{"}$  (Tolerance is +1/8",-0")).

## **UL924 Sequence of Operation**

For 90 minutes following any complete AC power interruption >200 ms:

- Digital dimming is commanded to high end trim level.
- Device ignores wireless lighting control commands.

# **Accessories & Replacement Parts**

Accessories: Orde	r as separate catalog number.
DGA24 2X4SMKSHP PAF	Drywall grid adapter for 2x4 recessed fixture Surface Mount Troffer Kit Post Paint

Replacemen	nt Parts: Order as separate catalog number.	
*249P2N	2DBLT48 ADP LENS ASSEMBLY	4 ft. replacement lens
*249P2T	2DBLT48 SDP LENS ASSEMBLY	4 ft. replacement lens
*249P30	2DBLT48 ADSM LENS ASSEMBLY	4 ft. replacement lens
*249P33	2DBLT48 SDSM LENS ASSEMBLY	4 ft. replacement lens
*237LT2	2DBLT48 ADPT LENS ASSEMBLY	4 ft. replacement lens
*237LT4	2DBLT48 SDPT LENS ASSEMBLY	4 ft. replacement lens
*237LT6	2DBLT48 ADSMT LENS ASSEMBLY	4 ft. replacement lens
*237LT8	2DBLT48 SDSMT LENS ASSEMBLY	4 ft. replacement lens
*237LTA	2DBLT48 ADPT SENSOR LENS ASSEMBLY	4 ft. replacement lens
*237M52	2DBLT48 SDPT SENSOR LENS ASSEMBLY	4 ft. replacement lens
*237M5A	2DBLT48 ADSMT SENSOR LENS ASSEMBLY	4 ft. replacement lens
*237M5L	2DBLT48 SDSMT SENSOR LENS ASSEMBLY	4 ft. replacement lens

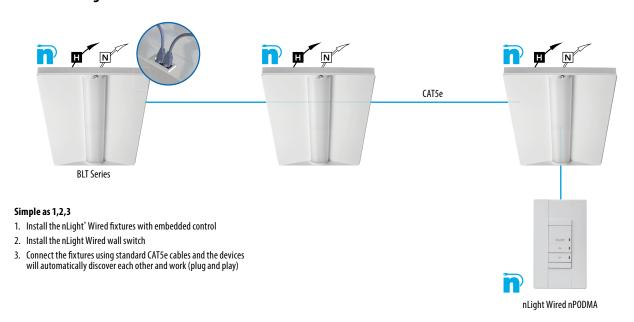
## nLight Platform

nLight embedded fixtures offer:	Customers get:			
Manual Dimming	Convenience and visual comfort for occupants			
Motion Sensing and/or Daylight Harvesting	Energy savings and code compliance			
Fixture or Group Level Control	Ability to configure lighting to the space requirements			
Flexibility	Ease of fixture moves, adds and changes			
Wireless Wall Switch (nLight AIR Only)	Ease and flexibility of placement			
Astronomical and Time of Day Scheduling	Energy savings and building security			
Scalable Solution	nLight controls to grow with your business			
Future-Ready	nLight platform to set foundation for future upgrades and capabilities			

# **nLight Air Wireless**



# **nLight Wired Networking**

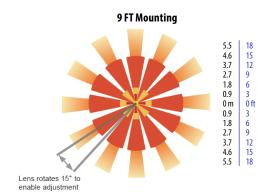


# **2BLT** Volumetric Recessed Lighting 2'x4'

Sensor Options								
Oution	Automatic	Occupano	y Sensing	nLight Wired	nLight AIR			
Option	Dimming Photocell	PIR	PDT	Networking	Networking			
MSD7ADCX	Х	Х						
MSDPDT7ADCX	Х		Х					
NES7		Х		Х				
NES7ADCX	Х	Х		Х				
NESPDT7			Х	Х				
NESPDT7ADCX	Х		Х	Х				
RES7	Х	Х			Х			
RESPDT7	Х	Х	Х		Х			

### Sensor Coverage Pattern Mini 360° Lens

- Recommended for walking motion detection from mounting heights between 8 ft (2.44 m) and 20 ft (6.10 m)
- Initial detection of walking motion along sensor axes at distances of 2x the mounting height up to 15 ft (4.57 m) and
- 1.75x up to 20 ft (6.10 m).
- Provides 12 ft (3.66 m) radial detection of small motion when mounted at 9 ft (2.74 m)
- Initial detection will occur earlier when walking across sensor's field of view than when walking directly at sensor

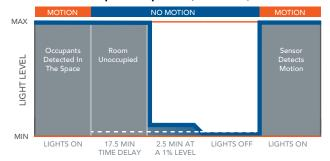


#### **Integrated Sensor with Individual Control**

The MSD7ADCX PIR occupancy sensor/automatic dimming photocell is ideal for areas without obstructions and where daylight harvesting may be desired. Suggested applications include, but not limited to, hallways, corridors, storage rooms, and breakrooms or other areas where people are typically moving.

The MSDPDT7ADCX PIR/Microphonics Dual Tech occupancy sensor/automatic dimming photocell is ideal for areas with obstructions and where daylight harvesting is desired. Suggested applications include, but not limited to, open offices, private offices, classrooms, public restrooms, and conference rooms.

# Sequence of Operation (MSD7 Sensor)



<sup>\*</sup>The presetting on the automatic dimming photocell is 5fc.

#### nLight AIR Wireless

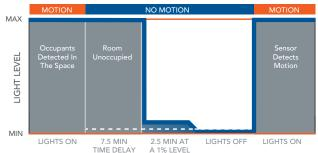
nLight AIR is the ideal solution for retrofit or new construction spaces where adding additional wiring can be labor intensive and nLight AIR is available with or without an integral sensor. The integrated rES7 or rES7PDT smart sensors are part of each luminaire in the nLight AIR network, which can be grouped to control multiple luminaires. The granularity of control with the digital PIR occupancy detection and daylight sensing makes a great solution for any application.

#### nLight Wired Networking

The nES 7 is ideal for small rooms without obstructions or areas with primarily walking motion. Ideal areas include hallways, corridors, storage rooms, and breakrooms. Additionally, the nES7ADCX includes an integrated photocell, which enables daylight harvesting controls.

For areas like restrooms, private offices, open offices, conference rooms or any space with obstructions, the nES PDT 7 dual technology sensor is recommended. The nES PDT 7 utilizes both PIR (passive infrared) and Microphonics technologies to detect occupancy. Additionally, the nESPDT7ADCX includes an integrated photocell, which enables daylight harvesting controls which is ideal for areas where windows are present.

### Sequence of Operation (nES7 and rES7 and Sensor)



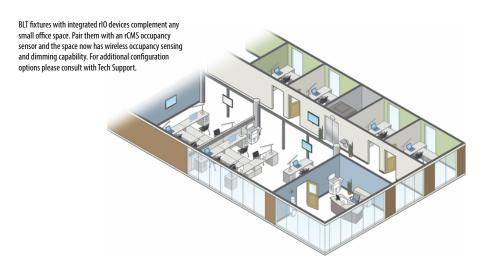
<sup>\*</sup>The presetting on the automatic dimming photocell is 5fc (NES7) and 10fc (RES7).

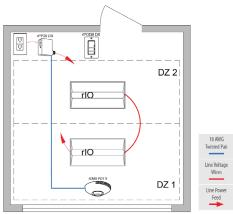
## **Controls Accessories**

#### nLight® Wired Control Accessories: Order as separate catalog number. Visit www.acuitybrands.com/products/controls/nlight. **WallPod stations** Model number 0n/0ff nPODMA [Color] On/Off & raise/lower nPODMA DX [Color] Graphic touchscreen nPOD TOUCH [Color] Model number **Photocell controls** Full range dimming nCM ADCX RJB

#### Occupancy sensors Model number Small motion 360°, ceiling (PIR / dual tech) nCM 9 RJB / nCM PDT 9 RJB Large motion 360°, ceiling (PIR / dual tech) nCM10 RJB / nCM PDT 10 RJB Wall switch with raise/lower nWSX PDT LV DX [color] Cat-5 cable (plenum rated) Model number 10' cable CAT5 10FT J1 CAT5 30FT J1 30' cable

#### nLight® AIR Control Accessories: Order as separate catalog number. Visit www.acuitybrands.com/products/ controls/nlightair. **Wall switches Model number** On/Off single pole rPODBA [color] G2 rPODB A2P [color] G2 On/Off two pole On/Off & raise/lower single pole rPODBA DX [color] G2 On/Off & raise/lower two pole rPODBA 2P DX [color] G2





rCMS <sup>1</sup>				Examp	le: RCMS PDT 10 AR G2
Series / Detection	Power Supply <sup>1</sup>	Occupancy Detection	Lens (Required)	Operating Mode	Generation
RCMS nLight AIR occupancy and daylight sensor	[blank] Power Supply ordered separately PS 150 Standard 150 mA Power Supply	[blank] PIR Detection PDT Dual Tech PIR/ Microphonics	<ul> <li>Large Motion/ Extended Range 360°</li> <li>Small Motion/ Extended Range 360°</li> <li>High Bay 360° Lens</li> </ul>	[BLANK] None AR Auxiliary Relay	G2 Generation 2 compatibility

#### Notes

RCMS requires low voltage power from either RPP20 DS 24V G2 or PS150.



**Sensor Switch** 



nLight WIRED **NPOD UNITOUCH** 



nLight WIRED nPODMA DX



nLight AIR rPODBA



BLT with rIO







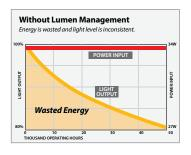


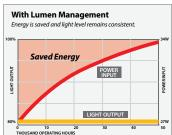
RCMS

rPODBA

# **Constant Lumen Management**

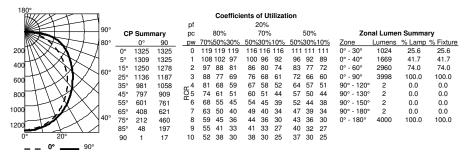
Enabled by the embedded nLight control, the BLT actively tracks its run-time and manages its light source such that constant lumen output is maintained over the system life. Referred to as lumen management, this feature eliminates the energy waste created by the traditional practice of over-lighting.



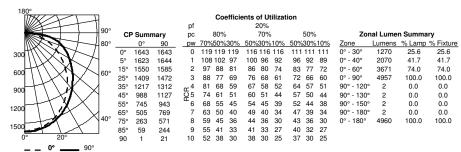


### **PHOTOMETRICS**

2BLT4 40L ADP LP835, 4000 delivered lumens, test no. ISF36900P109, tested in accordance to IESNA LM-79



2BLT4 48L ADP LP835, 4960 delivered lumens, test no. ISF 36900P117, tested in accordance to IESNA LM-79



# 2BLT Volumetric Recessed Lighting 2'x4'

Performance Data							
Model Number	Lumens	LPW	Watts	DLC Listing	DLC ID		
2BLT4 30L ADP EZ1 (GZ1, GZ10) LP835 [All Options]	2962	127.31	23.26	Premium	PWJDEMHS		
2BLT4 30L ADP EZ1 (GZ1, GZ10) LP840 [All Options]	3009.28	129.34	23.26	Premium	P18J5GLD		
2BLT4 30L ADPT EZ1 (GZ1, GZ10) LP840 [All Options]	2969.16	127.62	23.26	Premium	P3HB2XSG		
2BLT4 40L ADP EZ1 (GZ1, GZ10) LP835 [All Options]	4000	126.22	31.69	Premium	PDWKYXFD		
2BLT4 40L ADP EZ1 (GZ1, GZ10) LP840 [All Options]	4063.86	128.23	31.69	Premium	PEYXAZWD		
2BLT4 40L ADPT EZ1 (GZ1, GZ10) LP835 [All Options]	3946.66	124.53	31.69	Premium	PS63CPK6		
2BLT4 40L ADPT EZ1 (GZ1, GZ10) LP840 [All Options]	4009.67	126.52	31.69	Premium	PK79UR9W		
2BLT4 48L ADP EZ1 (GZ1, GZ10) LP835 [All Options]	4960	130.5	38	Premium	PJ9CK6C1		
2BLT4 48L ADP EZ1 (GZ1, GZ10) LP840 [All Options]	5039.18	132.58	38	Premium	P9W2R5AK		
2BLT4 48L ADPT EZ1 (GZ1, GZ10) LP835 [All Options]	4893.86	128.76	38	Premium	PPFKZU3U		
2BLT4 48L ADPT EZ1 (GZ1, GZ10) LP840 [All Options]	4971.99	130.82	38	Premium	PC8HMCH9		
2BLT4 60L ADP EZ1 (GZ1, GZ10) LP835 [All Options]	6016	126.39	47.59	Premium	PSJ6QERM		
2BLT4 60L ADP EZ1 (GZ1, GZ10) LP840 [All Options]	6112.04	128.4	47.59	Premium	PVXQXPUV		
2BLT4 60L ADPT EZ1 (GZ1, GZ10) LP835 [All Options]	5935.78	124.7	47.59	Premium	PHT84BW4		
2BLT4 60L ADPT EZ1 (GZ1, GZ10) LP840 [All Options]	6030.55	126.69	47.59	Premium	PXV55BC8		
2BLT4 72L ADP EZ1 (GZ10) LP840 [All Options]	7360.66	125.3	58.74	Premium	PSCZ22CB		
2BLT4 72L ADP GZ1 LP835 [All Options]	7245	119.07	60.84	standard	PISHTCTS		
2BLT4 72L ADP GZ1 LP840 [All Options]	7360.66	120.97	60.84	standard	PBERALG7		
2BLT4 72L ADPT EZ1 (GZ1, GZ10) LP835 [All Options]	7148.4	117.48	60.84	standard	PDQS3CYK		
2BLT4 72L ADPT EZ1 (GZ10) LP840 [All Options]	7262.52	123.63	58.74	Premium	P2KKMMVN		
2BLT4 72L ADPT GZ1 LP840 [All Options]	7262.52	119.36	60.84	standard	P10DUPC0		
2BLT4 85L ADP EZ1 (GZ1, GZ10) LP835 [All Options]	8567	116.43	73.58	standard	PYD2G06V		
2BLT4 85L ADP EZ1 (GZ1, GZ10) LP840 [All Options]	8703.77	118.28	73.58	standard	P8Z4IV4X		
2BLT4 85L ADPT EZ1 (GZ1, GZ10) LP835 [All Options]	8452.77	114.87	73.58	standard	PTZEW3QM		
2BLT4 85L ADPT EZ1 (GZ1, GZ10) LP840 [All Options]	8587.72	116.71	73.58	standard	P01DMEK9		
2BLT4 100L ADP EZ1 (GZ1, GZ10) LP835 [All Options]	9837	103.14	95.36	standard	PGDES20R		
2BLT4 100L ADP EZ1 (GZ1, GZ10) LP840 [All Options]	9994.04	104.79	95.36	standard	P007CHGX		
2BLT4 100L ADPT EZ1 (GZ1, GZ10) LP835 [All Options]	9705.84	101.77	95.36	standard	PSZUQY7M		
2BLT4 100L ADPT EZ1 (GZ1, GZ10) LP840 [All Options]	9860.79	103.39	95.36	standard	P6V6X6HY		
2BLT4 120L ADP EZ1 (GZ1, GZ10) LP835 [All Options]	11709	118.18	99.07	standard	PGM4Y7DP		
2BLT4 120L ADP EZ1 (GZ1, GZ10) LP840 [All Options]	11895.9	120.07	99.07	standard	P00DDCG2		
2BLT4 120L ADPT EZ1 (GZ1, GZ10) LP835 [All Options]	11552.9	116.61	99.07	standard	PXM0FS09		
2BLT4 120L ADPT EZ1 (GZ1, GZ10) LP840 [All Options]	11737.3	118.47	99.07	standard	PJ4GEBZM		

DLC information is subject to change, for the most up-to-date information please refer to www.dlc.org. Above listings do not cover 347v or SLD.

HE Performance Data					
Model Number	Lumens	LPW	Watts	DLC Listing	DLC ID
2BLT4 30LHE ADP EZ1 (GZ1, GZ10) LP835 [All Options]	3107	135.17	22.98	Premium	P7KEICW5
2BLT4 30LHE ADP EZ1 (GZ1, GZ10) LP840 [All Options]	3156.6	137.33	22.98	Premium	PD0M06BH
2BLT4 30LHE ADPT EZ1 (GZ1, GZ10) LP835 [All Options]	3065.57	133.37	22.98	Premium	P7PZAJDZ
2BLT4 30LHE ADPT EZ1 (GZ1, GZ10) LP840 [All Options]	3114.51	135.5	22.98	Premium	P2N23EBP
2BLT4 40LHE ADP EZ1 (GZ1, GZ10) LP835 [All Options]	4085	138.56	29.48	Premium	P67P6S5Y
2BLT4 40LHE ADP EZ1 (GZ1, GZ10) LP840 [All Options]	4150.21	140.77	29.48	Premium	P95UQD66
2BLT4 40LHE ADPT EZ1 (GZ1, GZ10) LP835 [All Options]	4030.53	136.71	29.48	Premium	PC15DQEC
2BLT4 40LHE ADPT EZ1 (GZ1, GZ10) LP840 [All Options]	4094.88	138.89	29.48	Premium	PGRCSJ2T
2BLT4 48LHE ADP EZ1 (GZ1, GZ10) LP835 [All Options]	4770	138.16	34.52	Premium	PXBJBGN8
2BLT4 48LHE ADP EZ1 (GZ1, GZ10) LP840 [All Options]	4846.15	140.37	34.52	Premium	P5PQ5RRX
2BLT4 48LHE ADPT EZ1 (GZ1, GZ10) LP835 [All Options]	4706.4	136.32	34.52	Premium	P2NK2H33
2BLT4 48LHE ADPT EZ1 (GZ1, GZ10) LP840 [All Options]	4781.53	138.5	34.52	Premium	PK8C1321
2BLT4 60LHE ADP EZ1 (GZ1, GZ10) LP835 [All Options]	5894	135.12	43.61	Premium	PQZN176R
2BLT4 60LHE ADP EZ1 (GZ1, GZ10) LP840 [All Options]	5988.09	137.28	43.61	Premium	PG5CYJUC
2BLT4 60LHE ADPT EZ1 (GZ1, GZ10) LP835 [All Options]	5815.41	133.32	43.61	Premium	PZ72TAWM
2BLT4 60LHE ADPT EZ1 (GZ1, GZ10) LP840 [All Options]	5908.25	135.45	43.61	Premium	PRC4W72B
2BLT4 72LHE ADP EZ1 (GZ1, GZ10) LP835 [All Options]	7149	135.94	52.58	Premium	PUB38GEQ
2BLT4 72LHE ADP EZ1 (GZ1, GZ10) LP840 [All Options]	7263.13	138.11	52.58	Premium	P7GDHZTN
2BLT4 72LHE ADPT EZ1 (GZ1, GZ10) LP835 [All Options]	7053.68	134.12	52.58	Premium	P5CC2VKV
2BLT4 72LHE ADPT EZ1 (GZ1, GZ10) LP840 [All Options]	7166.29	136.26	52.58	Premium	P6P1BKDM
2BLT4 85LHE ADP EZ1 (GZ1, GZ10) LP835 [All Options]	8158	128.96	63.25	Premium	PRTW6BXW
2BLT4 85LHE ADP EZ1 (GZ1, GZ10) LP840 [All Options]	8288.24	131.02	63.25	Premium	P6H1V2D6
2BLT4 85LHE ADPT EZ1 (GZ1, GZ10) LP835 [All Options]	8049.22	127.24	63.25	Premium	P1VG5TA3
2BLT4 85LHE ADPT EZ1 (GZ1, GZ10) LP840 [All Options]	8177.73	129.27	63.25	Premium	PN5BKJ6E

DLC information is subject to change, for the most up-to-date information please refer to www.dlc.org. Above listings do not cover 347v or SLD.

# How to Estimate Delivered Lumens in Emergency Mode

Use the formula below to estimate the delivered lumens in emergency mode

#### Delivered Lumens = 1.25 x P x LPW

P=0 uput power of emergency driver. P=10 W for E10WLCP option. LPW = Lumen per watt rating of the luminaire. This information is available on the ABL luminaire spec sheet. LPW = Lumen per watt rating of the luminaire. LPW information available in Performance Data section.

