# Fusion Jack 4" Square and Round Flush Canopy

CK001 -FI

1.7



### **GENERAL PRODUCT INFORMATION:**

C C USTED US

This product is suitable for indoor dry locations only.

This fixture is intended to be used utilizing NEC compliant junction boxes with enough room to house the transformer. Halogen ballast dimensions: 2.66"L  $\times$  1.30"H  $\times$  0.83"D LED driver dimensions: 2.76"L  $\times$  1.62"H  $\times$  0.91"D

Model numbers ending in "-LED" or "-LED277" can be dimmed with a low-voltage electronic dimmer, have a rated maximum output of 60 watts, and are compatible with LED elements. All other model numbers can be dimmed with a standard incandescent dimmer, have a rated maximum output of 60 watts, and are not compatible with LED elements.

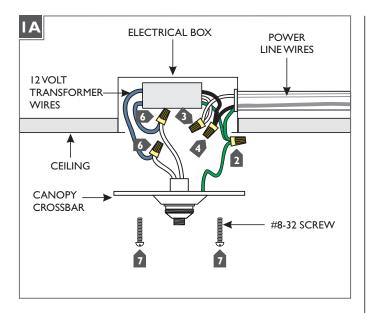


#### **CAUTION - RISK OF FIRE**

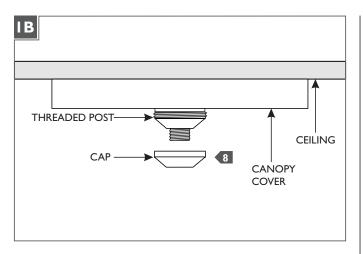
This product must be installed in accordance with the applicable installation code by a person familiar with the construction and operation of the product and the hazards involved.

Use minimum 90°c supply conductors.

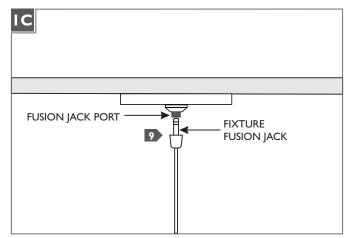
## **Install the Canopy**



- Turn the power to the electrical box off.
- In accordance with local electrical codes, ground the canopy braided copper wire and the green transformer wire (if attached).
- Connect the white transformer wire to the neutral power line wire with a wire nut.
- 4 Connect the black transformer wire to the hot power line wire with a wire nut.
- Place the transformer and all the wires inside the electrical box. Use the adhesive pad to secure the transformer in the electrical box.
- Connect the canopy wires to the red transformer wires with wire nuts.
- Mount the canopy crossbar to the electrical box with the two long #8-32 screws.



Place the canopy cover over the crossbar and screw the cap onto the threaded crossbar post.



- 9 Screw the fixture Fusion Jack into the Fusion Jack port.
- Turn the power on.

# SAVETHESE INSTRUCTIONS!



7400 Linder Ave, Skokie, IL 60077 800.323.3226 - 847.626.6300

## www.lbllighting.com

© 2016 LBL Lighting. All rights reserved. The "LBL Lighting" graphic is a registered trademark of LBL Lighting. LBL Lighting reserves the right to change specifications for product improvements without notification.

A Generation Brands Company