KHU32

31 1/2 Inch Undermount Single Bowl Stainless Steel Kitchen Sink



Sink Dimensions

Overall Dimensions: 31 1/2" x 18 1/2"

Bowl Dimensions: 30" x 17"

Sink Depth: 10"

Features

- 16 Gauge Stainless Steel Construction
- Single Bowl Undermount Handmade Sink
- Required Minimum Cabinet Size: 36" Left to Right, 24" Front to Back
- Rear Center-Set Drain
- 3 1/2" Drain Opening
- NoiseDefend Undercoating and Sound Dampening Pads

Accessories Included

- Strainer ST-3
- Bottom Grid KBG-H32
- Cut-Out Template
- Mounting Hardware
- Towel

Optional Accessories

• Garbage Disposal Adapter GDA-1

CODES/STANDARDS:

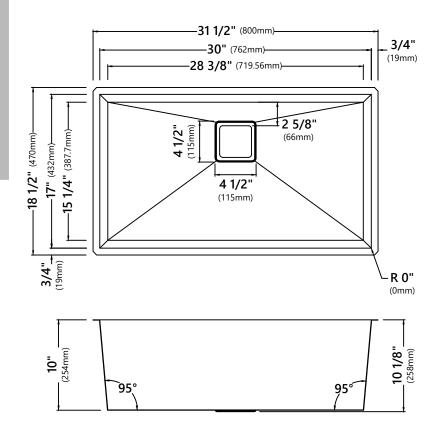
Product Certification

cUPC (ASME A112.19.3/CSA B45.4)

Warranty

Kraus Limited Lifetime Warranty see website for details www.kraususa.com





KPF-1610



Single Handle Commercial Style Pull Down Kitchen Faucet

Faucet Dimensions

Overall Height: 18" Spout Height: 6 3/8" Spout Reach: 8 3/4"

Features

- Commercial Style Pull Down Faucet
- · Metal Body
- · ABS Sprayer
- Lead Free Braided Nylon Waterway
- 180° Swivel Spout
- Flow Rate: 1.8 gpm (6.8L/min) @ 60 psi
- Dual Function Sprayhead Spray/Stream
- Silicone Nozzles
- 35mm Ceramic Cartridge
- 26.5" Integrated Nylon Waterlines
- Dome Shaped Screen Washer
- · Quick Weight
- Quick Connect Sprayer Hose
- 16" Hose Length
- Connections 3/8" Compression
- Max Deck Thickness: 1 1/2"
- TPI of aerator in the Sprayer M24*1

Accessories Included

- Weight
- Hex Wrench

Available Finishes

- Chrome
- Matte Black
- · Stainless Steel
- Stainless Steel/Chrome
- Stainless Steel/Matte Black
- Matte Black/Black Stainless
- · Brushed Gold
- Spot Free Antique Champagne Bronze
- Spot Free Antique Champagne Bronze/Matte Black

CODES/STANDARDS:

Product Certification

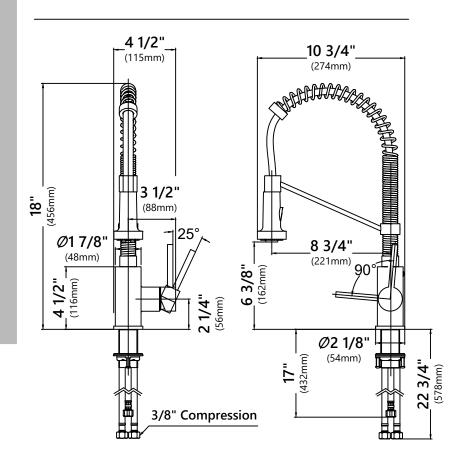
cUPC (ASME A112.18.1/CSA B125.1) NSF/ANSI Standard 61 and 372 certified by IAPMO AB1953, EPA, MASS, FTC, DOE, CEC, ADA

NOTE: Some Kitchen Faucets that do not have a pull out or pull down sprayer may be connected to a portable dishwasher. Pull out and pull down faucets should never be connected to portable dishwashers because potential pressure fluctuations during washing cycles cause hose ruptures or leaks.

Warranty

Kraus Limited Lifetime Warranty see website for details www.kraususa.com





KBG-H32



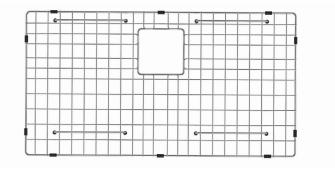
Stainless Steel Kitchen Sink Bottom Grid

Grid Dimensions

Overall Dimensions: 28" x 15" x 1 1/8"

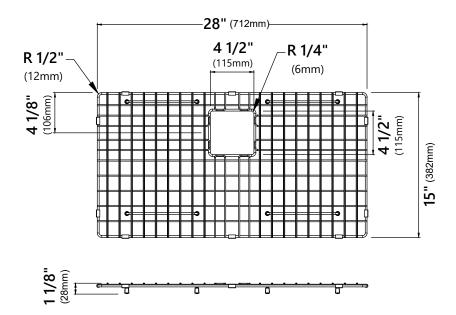
Features

- Commercial grade stainless steel construction
- For Use with the KHU32 kitchen sink
- Protects bottom of sink from daily wear and tear
- Rubber feet provide additional protection



Warranty

Kraus One Year Limited Warranty see website for details www.kraususa.com



Kräus SPECIFICATION SHEET

ST-3

Stainless Steel Strainer

Strainer Dimensions

Overall Dimensions: 4 1/2" x 4 1/2" x 2 5/8"

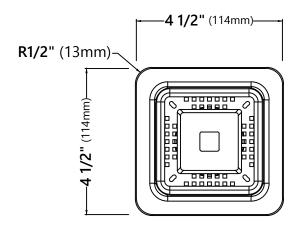
Features

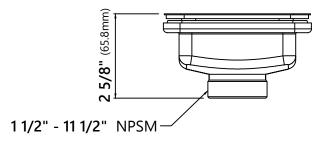
- Premium Stainless Steel Construction
- Modern Square Drain Design
- Removable Strainer with Gasket for Secure Seal
- Designed to Use with all Pax[™] and R0 Pro[™] Series Sinks

Warranty

Kraus Limited Lifetime Warranty see website for details www.kraususa.com







KSD-53

Soap Dispenser



Features

- Solid Brass Construction
- Self-Priming Pump
- Refillable from Above
- Holds up to 17 oz. of Liquid
- Max. Deck Thickness: 2 3/8"
- Pump Height: 2 3/8"
- Spout Reach: 3 7/8"

Available Finishes

- Brushed Gold
- Chrome
- Spot Free Stainless Steel
- Matte Black
- Oil Rubbed Bronze
- Stainless Steel
- Spot Free Antique Champagne Bronze
- Spot Free Stainless Steel/Matte Black
- Brushed Brass



Kraus One Year Limited Warranty: See website for details www.kraususa.com

