

VAULT_{TM}

Features

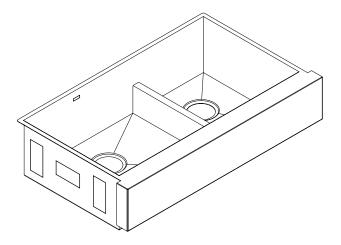
- 18-gauge stainless steel
- Undercounter
- Offset
- Smart Divide™ lowered divider
- · Includes left (large) bottom basin rack
- Includes installation hardware
- Use for standard 36" (91.4 cm) cabinet
- 35-1/2" (90.2 cm) x 21-1/4" (54 cm)

Codes/Standards Applicable

Specified model meets or exceeds the following:

ASME A112.19.3/CSA B45.4

UNDERCOUNTER APRON FRONT KITCHEN SINK K-3945



Colors/Finishes

NA: None applicable

Accessories

- CP: Polished Chrome
- ST: Stainless Steel
- Other: Refer to Price Book for additional colors/finishes

Specified Model

Model	Description			Colors/Finishes
K-3945	Undercounter apron front kitchen sink		□ NA	
Included Ad	ccessories			
K-6476	Bottom basin rack (fits large sink basin)		□ ST	
K-6476	Bottom basin rack (fits large sink basin)			□ ST
cessories				
K-8801	Duostrainer _® sink strainer		☐ CP	☐ Other

Product Specification

The undercounter apron front sink shall be made of 18-gauge stainless steel. Sink shall feature offset basins and Smart Divide™ lowered divider. Sink shall include left (large) bottom basin rack and installation hardware. Sink shall be 35-1/2″ (90.2 cm) in length, 21-1/4″ (54 cm) in width. Sink shall be used for standard 36″ (91.4 cm) cabinet. Sink shall be Kohler Model K-3945-NA.

VAULT_{TM}

Technical Information

Fixture*:					
Basin area	19-11/16" (50 cm) x 17-3/16" (43.7 cm) 11-11/16" (29.7 cm) x 17-3/16" (43.7 cm)				
Water depth	9" (22.9 cm)				
Drain hole	3-11/16" (9.4 cm) D.				
* Approximate measurements for comparison only.					

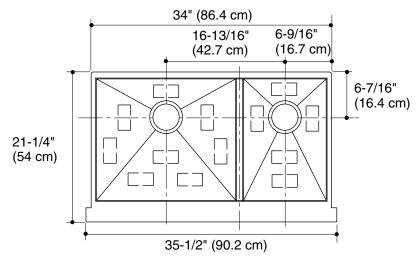
Included components:	
Hardware kit	91915
Cut-out template	1166719-7

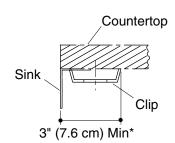
Installation Notes

Install this product according to the installation guide.

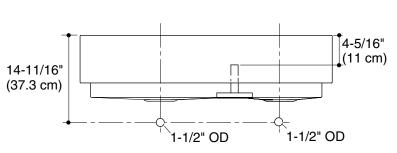
Allow a minimum of 3" (7.6 cm) clearance for the back 1" (2.5 cm) sink rim flange for clip attachment.

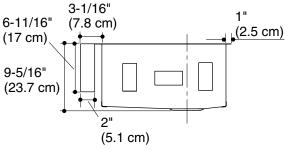
The 3/4" (1.9 cm) side rim flanges are supported without using the clip attachment. See the installation guide for further instructions.





*Allow clearance around the back sink rim for clip attachment.





Product Diagram





DUOSTRAINER_®

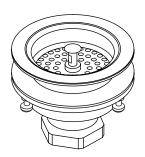
Features

- Brass construction
- For sink installations with 3-1/2" (8.9 cm) or 4" (10.2 cm) outlet
- Removable basket strainer with open/close stopper
- 1-1/2" connection

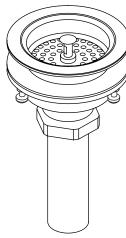
Codes/Standards Applicable

Specified model meets or exceeds the following:

- ASME A112.18.1
- CSA B125
- IAPMO/UPC







Colors/Finishes

- CP: Polished Chrome
- PB: Polished Brass
- Other: Refer to Price Book for additional colors/finishes

Specified Model:

Model	Description	Colors/Finishes		
K-8799	Sink strainer less tailpiece	□СР	□ PB	
K-8801	Sink strainer with tailpiece	□СР	□ PB	□Other

PRODUCT SPECIFICATION

Duostrainer sink strainer shall be of brass construction. Product shall feature removable basket strainer with an open/close stopper, and 1-1/2" connection. Product is intended for sink installations with 3-1/2" (8.9 cm) or 4" (10.2 cm) outlet. Optional feature shall be a brass tailpiece. Strainer shall be Kohler Model K-_

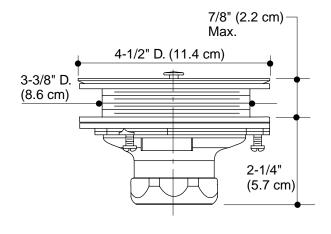
> USA: 1-800-4-KOHLER Canada: 1-800-964-5590

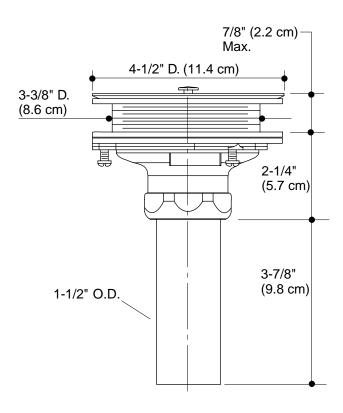
kohler.com

DUOSTRAINER_®

Installation Notes

Install this product in accordance with the installation instructions.





Product Diagram

