

RIVER FALLS™

SELF-RIMMING LAUNDRY SINK

K-6703, K-6704

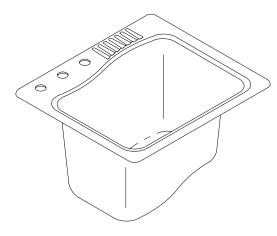
FEATURES

- 25" x 22"
- Cast iron
- Acid resistant enamel finish
- Self-rimming
- Single compartment
- 3-hole drilling for 8" centers faucet (K-6703-3)
- 3-hole drilling for 4" centers faucet (K-6704-3)
- Soaking pan and wire rack included



- ASME/ANSI A112.19.1M
- Canadian Standards Association (CSA)

Specified model meets or exceeds the following:



COLORS/FINISHES

- 0 White
- Other Refer to Fixtures Price Book for additional colors

Accessories:

- CP Polished Chrome
- Other Refer to Price Book for additional finishes

SPECIFIED MODEL:

	Model	Colors/Finishes
	K-6703-3	□0 White □Other
K-6704-3 4" centers faucet sink □0 White □Othe	K-6704-3	□0 White □Other

Optional Accessories			
K-8801	Duostrainer sink strainer	□СР	□Other

PRODUCT SPECIFICATION:

The self-rimming laundry sink shall be 25" in length, and 22" in width. Sink shall be made of cast iron with acid resistant enamel finish. Sink shall be single compartment. Sink shall be 3-hole drilled for 8" centers faucet (K-6703-3) or 4" centers faucet (K-6704-3). Sink shall include soaking pan and wire rack. Sink shall be Kohler Model K-_______.

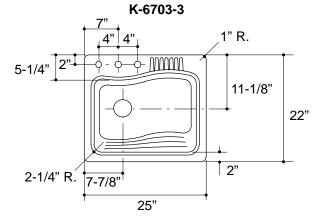
RIVER FALLS™

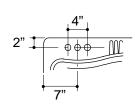
PRODUCT INFORMATION

Fixture*:		basin area	water depth
Sink		21" x 16"	14-3/8"
Water capacity	19 gals.		
Outlet	3-5/8" D.		
Faucet holes	1-3/8" D.		
			_

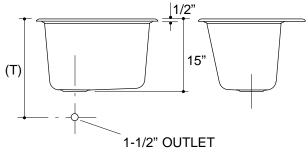
* Approximate measurements for comparison only.

Included Components:			
Laundry tray	91684		
Wire rack	97198		





K-6704-3



Roughing-In Notes

Fixture dimensions are nominal and conform to tolerances in ASME/ANSI Standard A112.19.1M.

(T) Drain typically 20-5/16".

Cutout 23-1/2" x 20-1/2" with 1" radius corners.

PRODUCT DIAGRAM



.9<116