

Aliento®

5.5' Bath **K-1805**



Features

- Center drain.
- Slotted overflow for deep soaking.
- Integral lumbar support.
- 65-13/16" (1672 mm) x 36" (914 mm) x 25-3/16" (640mm)

Material

Lithocast®

Installation

Freestanding

Recommended Accessories

K-923 Bath Filler K-1491 Bath/Whirlpool Pillow K-1601 Bath/Whirlpool Footstop



Codes/Standards

ASME A112.18.2/CSA B125.2 CSA B45.5/IAPMO Z124 ASTM E162 ASTM E662 Greenguard UL 2818 - Gold

KOHLER® One-Year Limited Warranty

See website for detailed warranty information.

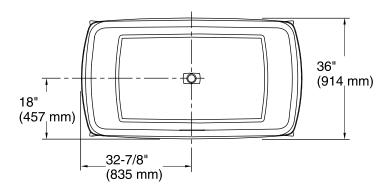
Available Color/Finishes

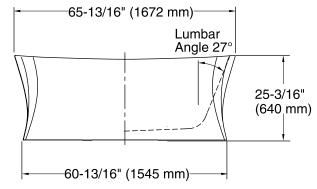
Color tiles intended for reference only.

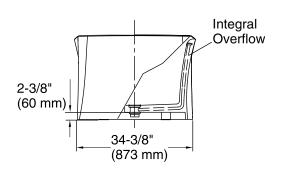
Color Code Description
HW1 Honed White











Technical Information

All product dimensions are nominal. Installation: Freestanding

Drain location: Center

Basin area, bottom: 45-1/2" x 26" (1156 mm x 660 mm)
Basin area, top: 63-1/4" x 30-3/16" (1607 mm x 767 mm)

Weight: 524 lbs (237.7 kg)

Minimum floor load: 91.7 lbs/ft² (447.7 kg/m²)

Water depth: 18-1/2" (470 mm) Water capacity: 115 gal (435.3 L)

Notes

Measure your actual product for rough-in details. Install this product according to the installation instructions.

The hot water supply should be 70% of the capacity of the bath or greater. Installations will vary.

