

# Archer® 68" Bath **K-2594-W1**



# **Features**

- End drain.
- Two-piece design.
- Integral lumbar support and armrests for comfort.
- Slotted overflow for maximum bathing depth
- Bask® heated surface creates spa-like relaxation with soothing warmth on your back, shoulders, and neck.
- Textured bottom surface.
- 67-3/4" (1568 mm) x 31-3/4" (806 mm) x 22" (559 mm)

# Material

Acrylic

# Installation

Freestanding

# **Required Accessories**

K-7271 Brass Slotted Overflow Bath Drain

or

K-7272 PVC Slotted Overflow Bath Drain

# **Recommended Accessories**

K-24916 Wireless Music Kit



# Codes/Standards

CSA B45.5/IAPMO Z124 UL 1795 CSA C22.2 No. 218.2 Greenguard UL 2818 - Gold CARB P2

# KOHLER® One-Year Limited Warranty

See website for detailed warranty information.

# **Available Color/Finishes**

Color tiles intended for reference only.

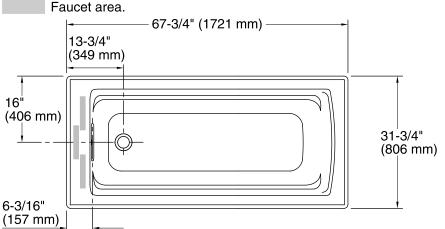
Color	Code	Description
	0	White
	96	Biscuit
	47	Almond
	NY	Dune
	G9	Sandbar

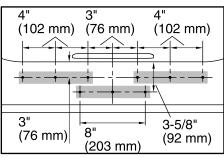




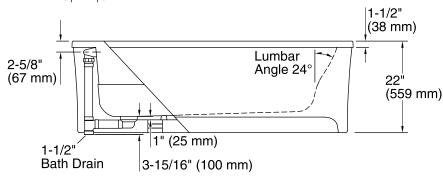
# Archer® 68" Bath **K-2594-W1**

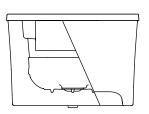
No change in measurements if connected with drain illustrated. (K-7272)





Faucet Hole Locations (For KOHLER® Brand Only)





# **Required Electrical Service**

One dedicated circuit required, protected with Class A Ground-Fault Circuit-Interrupter (GFCI) or Residual Current Device (RCD).

Heated Surface: 120 V, 15 A, 50/60 Hz

## **Technical Information**

All product dimensions are nominal. Installation: Freestanding

Drain location: End

Basin area, bottom: 51-1/16" x 19-11/16" (1297 mm x 500 mm) Basin area, top: 58-9/16" x 25-5/16" (1487 mm x 643 mm)

Weight: 169 lbs (76.7 kg)

Minimum floor load: 43.8 lbs/ft² (213.9 kg/m²)
Water depth: 15-1/16" (383 mm)
Water capacity: 65 gal (246.1 L)

Template: Footprint, 1265461, not required, not

included

Electrical component Heated Surface: 120 V, 1.1 A, 60 Hz, 65

rating: W

## **Notes**

Measure your actual product for rough-in details. Install this product according to the installation instructions.

The hot water supply should be 70% of the capacity of the bath or greater. Installations will vary.

Provide one grounded electrical outlet within 24" (610 mm) of each component.

This bath is designed for freestanding installation only.

