

DEVONSHIRE_®

DROP-IN BATH

K-1184

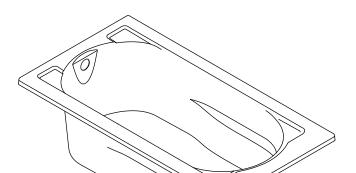
Features

- Acrylic
- Drop-in installation
- · Arm rests and lumbar support to cradle the body
- · Textured bottom surface
- 60" (1524 mm) x 32" (813 mm) x 20" (508 mm)

Codes/Standards Applicable

Specified model meets or exceeds the following:

- CSA B45.5/IAPMO Z124
- ASTM E162
- ASTM E662



Colors/Finishes

- 0: White
- Other: Refer to Price Book for additional colors/finishes

Accessories

- CP: Polished Chrome
- PB: Vibrant® Polished Brass
- Other: Refer to Price Book for additional colors/finishes

Specified Model

Model	Description		Colors/Finishes	
K-1184	Drop-in bath		0	☐ Other
Recommen	ded Accessories			
K-7161-AF	Pop-up drain – above-the-floor installation OR	□ CP	□ PB	☐ Other
K-7213	Cable drain with PVC tee and pipe OR	□ CP	□ PB	☐ Other
K-7214	Cable drain without PVC tee and pipe OR	□ CP	□ PB	☐ Other
K-7259	Toe-tap drain	□ CP		☐ Other
Optional Ad				
K-1491	Bath pillow		□ 0	☐ Other
K-1601	Bath footstop			□ Other

Product Specification

The acrylic bath shall be 60" (1524 mm) in length, 32" (813 mm) in width, and 20" (508 mm) in height. Bath shall be for drop-in installation. Bath shall have arm rests and lumbar support to cradle the body. Bath shall feature a textured bottom surface. Bath shall be Kohler Model K-1184-____.

DEVONSHIRE®

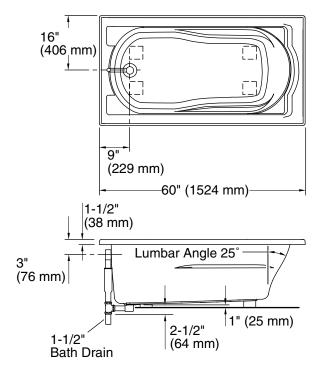
Technical Information

Fixture*:				
Bathing well:				
Basin area, bottom	42" (1067 mm) x 20" (508 mm)			
Basin area, top	51" (1295 mm) x 24" (610 mm)			
Weight	70 lbs (31.8 kg)			
To overflow:				
Water depth	14" (356 mm)			
Capacity	60 gal (277.1 L)			
* Approximate measurements for comparison only.				
Drop-in cut-out	58" (1473 mm) x 30" (762 mm)			

Installation Notes

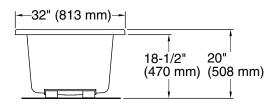
Install this product according to the installation guide.

Floor support under bath must provide for a minimum of 41 lbs/square foot (202 kg/square meter) loading.



No change in measurements if connected with drain illustrated. (K-7161-AF)





Product Diagram

