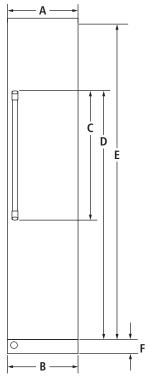
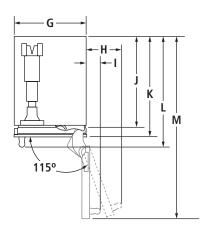
# 18" COLUMN FREEZER

(BASE UNIT REQUIRES SUITE-COORDINATING PANEL KIT OR CUSTOM PANELS AND HANDLES) JBZFR18IGX, JBZFL18IGX – 17<sup>7</sup>/<sub>8</sub>" x 83<sup>7</sup>/<sub>1</sub>6" x 23<sup>43</sup>/<sub>64</sub>" (without door/handles)

## PRODUCT DIMENSIONS









MODEL #		JBZFR18IGX JBZFL18IGX	
		in	cm
Α	Width of door	173/4	45.1
В	Overall width	171/8	45.4
_	Height of door handle Pro-Style <sup>®</sup> Stainless	45 <sup>35</sup> ⁄64	115.7
С	Euro-Style Stainless	501/64	127.1
	Custom panel (¾"/1.9 cm)*	**	**
D	Height to top of door handle Pro-Style® Stainless	661/64	167.7
0	Euro-Style Stainless	6817/64	173.4
	Custom panel ( <sup>3</sup> /4"/1.9 cm)*	**	**
Е	Height of door	791/8	202.9
F	Height of bottom grille	335/64	9.0
G	Width of recessed freezer	17%16	44.6
н	Width from side of freezer to handle – door fully open 115° Pro-Style® Stainless	1041/64	27
	Euro-Style Stainless	10%4	25.8
	Custom panel (¾"/1.9 cm)*	**	**
I	Width from side of freezer to handle – door open 90° Pro-Style <sup>®</sup> Stainless	41/32	10.2
	Euro-Style Stainless	37/16	87.4
	Custom panel (¾"/1.9 cm)*	**	**
J	Depth without door panel kit	2343/64	60.1
	Depth with door Pro-Style® Stainless	241/2	62.2
Κ	Euro-Style Stainless	241/2	62.2
	Custom panel (¾"/1.9 cm)*	241/2	62.2
L	Depth with handle Pro-Style® Stainless	271/8	68.9
L	Euro-Style Stainless	2617/32	67.4
	Custom panel (¾"/1.9 cm)*	**	**
Μ	Depth with door open 90 $^\circ$	447/16	112.9

\*Custom panels should not exceed <sup>3</sup>/<sub>4</sub>" (1.9 cm) thickness.

\*\*For custom panel models, this depends on handle chosen.

**IMPORTANT:** Dimensional specifications are provided for planning purposes only. **Do not make any cutouts based on this information.** Refer to the Installation or Use & Care Guide *before* selecting cabinetry, verifying electrical/gas connections, making cutouts or beginning installation. All Jenn-Air® appliances are appropriately UL, CUL or CSA approved.

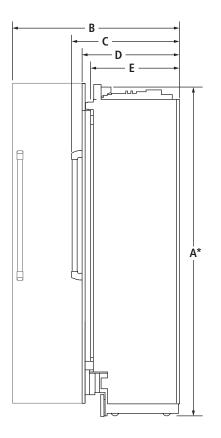


-----

# 18" COLUMN FREEZER

(BASE UNIT REQUIRES SUITE-COORDINATING PANEL KIT OR CUSTOM PANELS AND HANDLES) JBZFR18IGX, JBZFL18IGX – 17<sup>7</sup>/<sub>8</sub>" x 83<sup>7</sup>/<sub>16</sub>" x 23<sup>43</sup>/<sub>64</sub>" (without door/handles)

## DIMENSIONS AS INSTALLED



#### SIDE VIEW

MODEL #		JBZFR18IGX JBZFL18IGX	
		in	cm
<b>A</b> *	Height of recessed freezer	8319/64	211.6
В	Depth with door open $90^{\circ}$ (min.)	447/16	112.9
_	Depth with handle (min.) Pro-Style® Stainless	271/8	68.9
С	Euro-Style Stainless	2617/32	67.4
	Custom panel (¾"/1.9 cm)**	†	†
D	Depth with door (min.) Pro-Style® Stainless	241/2	62.2
	Euro-Style Stainless	241/2	62.2
	Custom panel (¾"/1.9 cm)**	24 <sup>1</sup> / <sub>2</sub>	62.2
Е	Depth without door panel kit (min.)	2343/64	60.1

\*Add 1" (2.5 cm) to the height dimension when leveling legs are fully extended.

\*\*Custom panels should not exceed <sup>3</sup>/4" (1.9 cm) thickness. <sup>†</sup>For custom panel models, this depends on handle chosen.

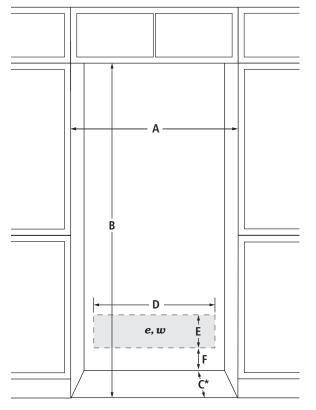
**IMPORTANT:** Dimensional specifications are provided for planning purposes only. **Do not make any cutouts based on this information.** Refer to the Installation or Use & Care Guide *before* selecting cabinetry, verifying electrical/gas connections, making cutouts or beginning installation. All Jenn-Air® appliances are appropriately UL, CUL or CSA approved.




### 18" COLUMN FREEZER

(BASE UNIT REQUIRES SUITE-COORDINATING PANEL KIT OR CUSTOM PANELS AND HANDLES) JBZFR18IGX, JBZFL18IGX – 17<sup>7</sup>/<sub>8</sub>" x 83<sup>7</sup>/<sub>16</sub>" x 23<sup>43</sup>/<sub>64</sub>" (without door/handles)

### **OPENING/CLEARANCE DIMENSIONS**



#### FRONT VIEW



#### **BACK VIEW**

**IMPORTANT:** Dimensional specifications are provided for planning purposes only. Do not make any cutouts based on this information. Refer to the Installation or Use & Care Guide before selecting cabinetry, verifying electrical/gas connections, making cutouts or beginning installation. All Jenn-Air<sup>®</sup> appliances are appropriately UL, CUL or CSA approved.

MODEL #		JBZFR18IGX JBZFL18IGX	
		in	cm
Α	Width (min.)	18	45.7
В	Height (min.)	84	213.4
<b>C</b> *	Depth (min.)	25	63.5
D	Width of recommended electrical location	14	35.6
Е	Height of recommended electrical location	61/2	16.5
F	Height to recommended electrical location	41/2	11.4
е	Recommended electrical connection location		
w	Recommended water connection locatio	n	

\*A minimum 8" (20.3 cm) furniture return must extend behind the face of the cabinet on all sides.

#### ELECTRICAL REQUIREMENTS

115 volt, 60 Hz, AC only, 15- or 20-amp fused, grounded circuit is required. A dedicated circuit is recommended. Use an outlet that cannot be turned off by a switch. Do not use an extension cord.

#### WATER PRESSURE REQUIREMENTS

A cold water supply with water pressure between 40 and 120 psi (207 and 827 kPa) is required to operate the ice maker. Call a licensed, qualified plumber with any questions about the water pressure.

#### **Reverse Osmosis Water Supply**

A reverse osmosis system may be used provided that the water pressure from the filtration system meets the required water pressure requirements.

Jenn-Air® Columns feature an auto-bypass water filtration system. To use your product with a reverse osmosis water filtration system, simply remove the water filter from the product.

### LOCATION REQUIREMENTS

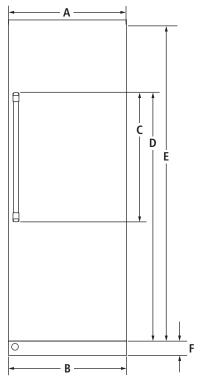
Floor must be able to support the product's total weight of more than 600 lb (272 kg), including the door panels and contents of the product. Flooring under product must be at the same level as the room. Face of cabinetry must be plumb.



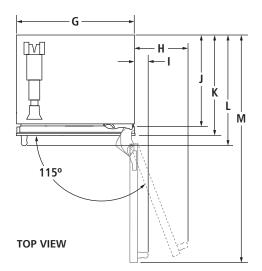
# 30" COLUMN REFRIGERATOR

(BASE UNIT REQUIRES SUITE-COORDINATING PANEL KIT OR CUSTOM PANELS AND HANDLES) JBRFR30IGX, JBRFL30IGX – 29<sup>7</sup>/<sub>8</sub>" x 83<sup>7</sup>/<sub>16</sub>" x 23<sup>43</sup>/<sub>64</sub>" (without door/handles)

## PRODUCT DIMENSIONS



#### FRONT VIEW



MODEL #		JBRFR30IGX JBRFL30IGX	
		in	cm
Α	Width of door	29¾	75.6
В	Overall width	291/8	75.9
с	Height of door handle Pro-Style <sup>®</sup> Stainless Euro-Style Stainless	45 <sup>35</sup> / <sub>64</sub> 50 <sup>1</sup> / <sub>64</sub>	115.7 127.1
	Custom panel ( <sup>3</sup> / <sub>4</sub> "/1.9 cm)*	**	**
D	Height to top of door handle Pro-Style® Stainless	661/64	167.7
D	Euro-Style Stainless	6817/64	173.4
	Custom panel ( <sup>3</sup> /4"/1.9 cm)*	**	**
Е	Height of door	791/8	202.9
F	Height of bottom grille	335/64	9.0
G	Width of recessed refrigerator	29%16	75.1
н	Width from side of refrigerator to handle – door fully open 115° Pro-Style® Stainless Euro-Style Stainless	15 <sup>11</sup> /16 15 <sup>15</sup> /64	39.9 38.7
	Custom panel (¾"/1.9 cm)* Width from side of refrigerator	**	**
I	to handle – door open 90° Pro-Style <sup>®</sup> Stainless Custom panel (¾"/1.9 cm)*	4 <sup>1</sup> / <sub>32</sub>	10.2
J	Depth without door panel kit	2343/64	60.1
	Depth with door Pro-Style® Stainless	241/2	62.2
К	Euro-Style Stainless	241/2	62.2
	Custom panel ( <sup>3</sup> /4"/1.9 cm)*	24 <sup>1</sup> / <sub>2</sub>	62.2
L	Depth with handle Pro-Style® Stainless	271/8	68.9
L	Euro-Style Stainless	2617/32	67.4
	Custom panel ( <sup>3</sup> /4"/1.9 cm)*	**	**
М	Depth with door open 90°	563%	143.2

\*Custom panels should not exceed <sup>3</sup>/<sub>4</sub>" (1.9 cm) thickness.

\*\*For custom panel models, this depends on handle chosen.

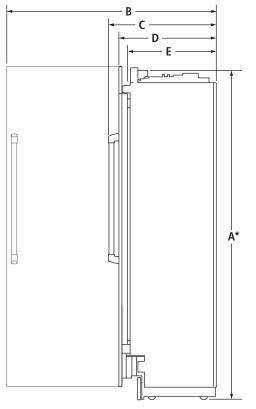
**IMPORTANT:** Dimensional specifications are provided for planning purposes only. **Do not make any cutouts based on this information.** Refer to the Installation or Use & Care Guide *before* selecting cabinetry, verifying electrical/gas connections, making cutouts or beginning installation. All Jenn-Air® appliances are appropriately UL, CUL or CSA approved.



## 30" COLUMN REFRIGERATOR

(BASE UNIT REQUIRES SUITE-COORDINATING PANEL KIT OR CUSTOM PANELS AND HANDLES) JBRFR30IGX, JBRFL30IGX – 29<sup>7</sup>/s" x 83<sup>7</sup>/16" x 23<sup>43</sup>/4" (without door/handles)

## DIMENSIONS AS INSTALLED



JBRFR30IGX MODEL # JBRFL30IGX in cm A\* Height of recessed refrigerator 8319/64 211.6 Depth with door open 90° (min.) 563/8 143.2 В Depth with handle (min.) Pro-Style® Stainless 27<sup>1</sup>/8 68.9 С **Euro-Style Stainless** 2617/32 67.4 Custom panel (3/4"/1.9 cm)\*\* † † Depth with door (min.) Pro-Style® Stainless 241/2 62.2 D **Euro-Style Stainless** 241/2 62.2 Custom panel (3/4"/1.9 cm)\*\* 24<sup>1</sup>/<sub>2</sub> 62.2 **E** Depth without door panel kit (min.) 2343/64 60.1

\*Add 1" (2.5 cm) to the height dimension when leveling legs are fully extended.

\*\*Custom panels should not exceed <sup>3</sup>/4" (1.9 cm) thickness. <sup>†</sup>For custom panel models, this depends on handle chosen.

**IMPORTANT:** Dimensional specifications are provided for planning purposes only. **Do not make any cutouts based on this information.** Refer to the Installation or Use & Care Guide *before* selecting cabinetry, verifying electrical/gas connections, making cutouts or beginning installation. All Jenn-Air<sup>®</sup> appliances are appropriately UL, CUL or CSA approved.

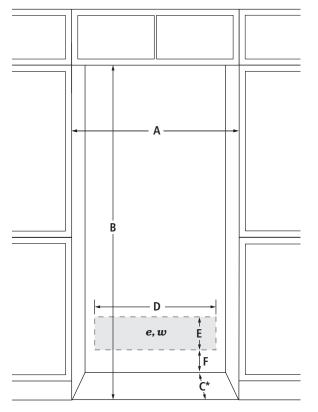


SIDE VIEW


## 30" COLUMN REFRIGERATOR

(BASE UNIT REQUIRES SUITE-COORDINATING PANEL KIT OR CUSTOM PANELS AND HANDLES) JBRFR30IGX, JBRFL30IGX – 29<sup>7</sup>/<sub>8</sub>" x 83<sup>7</sup>/<sub>16</sub>" x 23<sup>43</sup>/<sub>64</sub>" (without door/handles)

### OPENING/CLEARANCE DIMENSIONS

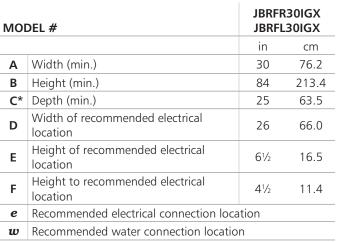


#### FRONT VIEW



#### **BACK VIEW**

**IMPORTANT:** Dimensional specifications are provided for planning purposes only. **Do not make any cutouts based on this information.** Refer to the Installation or Use & Care Guide *before* selecting cabinetry, verifying electrical/gas connections, making cutouts or beginning installation. All Jenn-Air<sup>®</sup> appliances are appropriately UL, CUL or CSA approved.



\*A minimum 8" (20.3 cm) furniture return must extend behind the face of the cabinet on all sides.

### ELECTRICAL REQUIREMENTS

115 volt, 60 Hz, AC only, 15- or 20-amp fused, grounded circuit is required. A dedicated circuit is recommended. Use an outlet that cannot be turned off by a switch. Do not use an extension cord.

#### WATER PRESSURE REQUIREMENTS

A cold water supply with water pressure between 40 and 120 psi (207 and 827 kPa) is required to operate the ice maker. Call a licensed, qualified plumber with any questions about the water pressure.

#### **Reverse Osmosis Water Supply**

A reverse osmosis system may be used provided that the water pressure from the filtration system meets the required water pressure requirements.

Jenn-Air<sup>®</sup> Columns feature an auto-bypass water filtration system. To use your product with a reverse osmosis water filtration system, simply remove the water filter from the product.

### LOCATION REQUIREMENTS

Floor must be able to support the product's total weight of more than 600 lb (272 kg), including the door panels and contents of the product. Flooring under product must be at the same level as the room. Face of cabinetry must be plumb.

