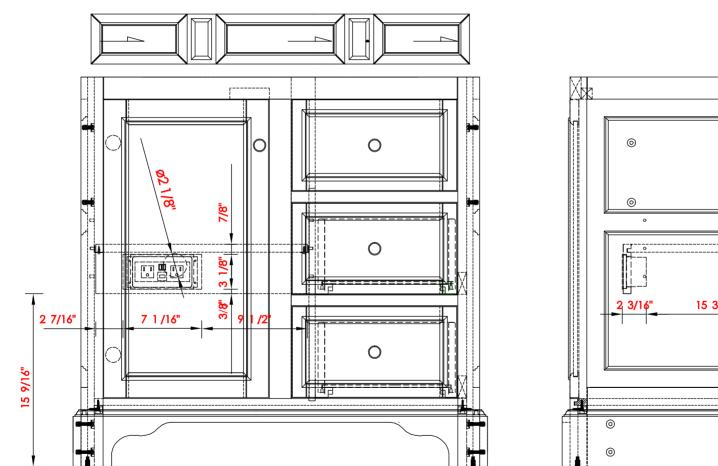
825-V36-BW/SL

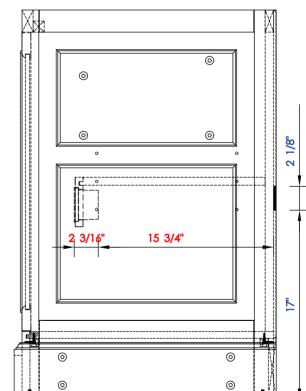
JAMES MARTIN

VANITIES

De Soto 36" Cabinet

Diagrams with Dimensions page 01 of 01





914 mm

825-V36-BW/SL

JAMES MARTIN



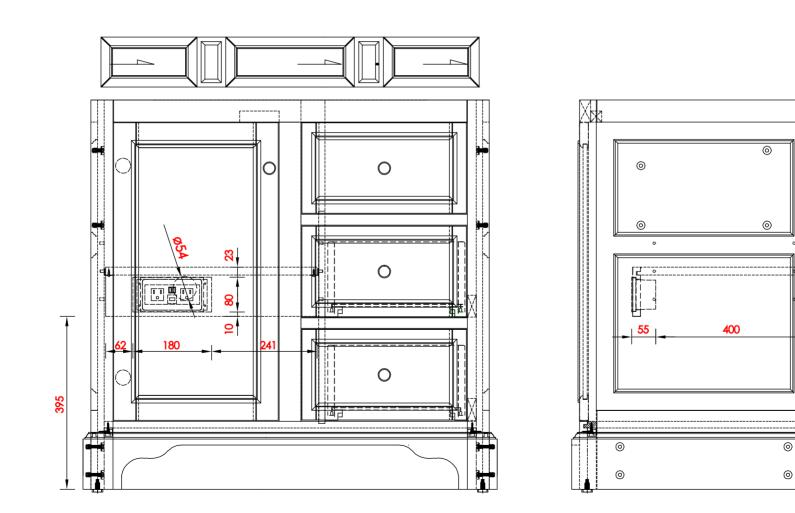
VANITIES

De Soto 914mm Cabinet

Diagrams with Dimensions page 01 of 01

2

433



JAMES MARTIN

De Soto 36" Single Vanity

Diagrams with Dimensions page 01 of 03

VANITIES 35 13/16" 34" 4 1/2" 14 13/16" 14 13/16" 1/8 0 0 ω 3/4" 1/8" • 28 ω 35" 1/8" • ω 37 1/4"

NOTE ONE: Countertops are not shown in these diagrams. (Cabinet Only)

NOTE TWO: Wood Backsplash (Shown) is designed for the molding detail to align with sinks in James Martin's Optional Countertops. Customer's own countertops and sinks may align differently,and modification may be required. Please consult our website for Countertop Diagrams: www.jamesmartinvanities.com

825-V36-BNM 825-V36-BW 825-V36-SL

825-V36-BNM

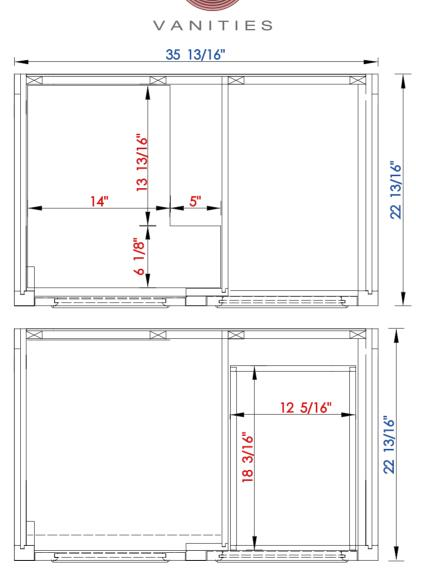
825-V36-BW

825-V36-SL

JAMES MARTIN

De Soto 36" Single Vanity

Diagrams with Dimensions page 02 of 03



NOTE ONE: Countertops are not shown in these diagrams. (Cabinet Only)

NOTE TWO: Internal Shelves(Shown) are designed to align with sinks in James Martin's Optional Countertops. Customer's own countertops and sink may align differently, and modification may be required. Please consult our website for Countertop Diagrams: www.jamesmartinvanities.com

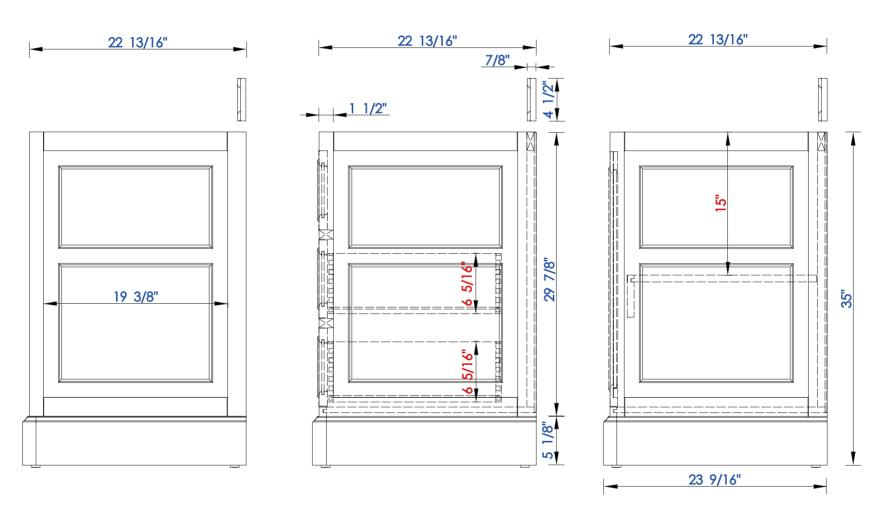
30

825-V36-BNM 825-V36-BW 825-V36-SL JAMES MARTIN

VANITIES



Diagrams with Dimensions page 03 of 03



NOTE ONE: Countertops are not shown in these diagrams. (Cabinet Only)

NOTE TWO: Wood Backsplash (Shown) is designed for the molding detail to align with sinks in James Martin's Optional Countertops. Customer's own countertops and sinks may align differently,and modification may be required.

Please consult our website for Countertop Diagrams: www.jamesmartinvanities.com

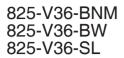
914 mm

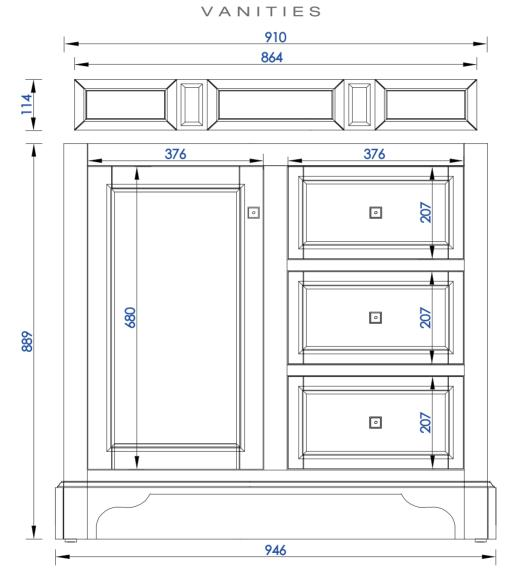
JAMES MARTIN

De Soto 914mm Single Vanity

Diagrams with Dimensions

page 01 of 03





NOTE ONE: Countertops are not shown in these diagrams. (Cabinet Only)

NOTE TWO: Wood Backsplash (Shown) is designed for the molding detail to align with sinks in James Martin's Optional Countertops. Customer's own countertops and sinks may align differently,and modification may be required. Please consult our website for Countertop Diagrams: www.jamesmartinvanities.com

825-V36-BNM

825-V36-BW

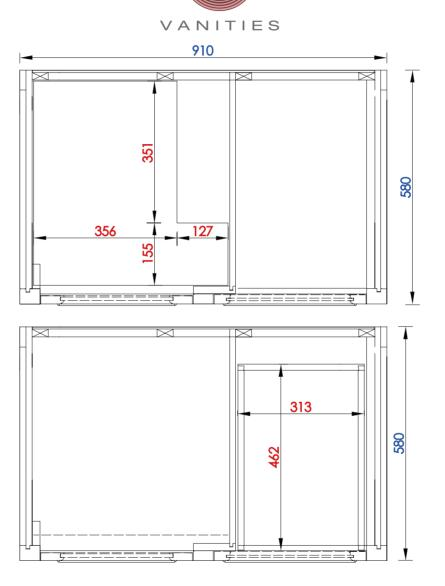
825-V36-SL

914 mm

JAMES MARTIN

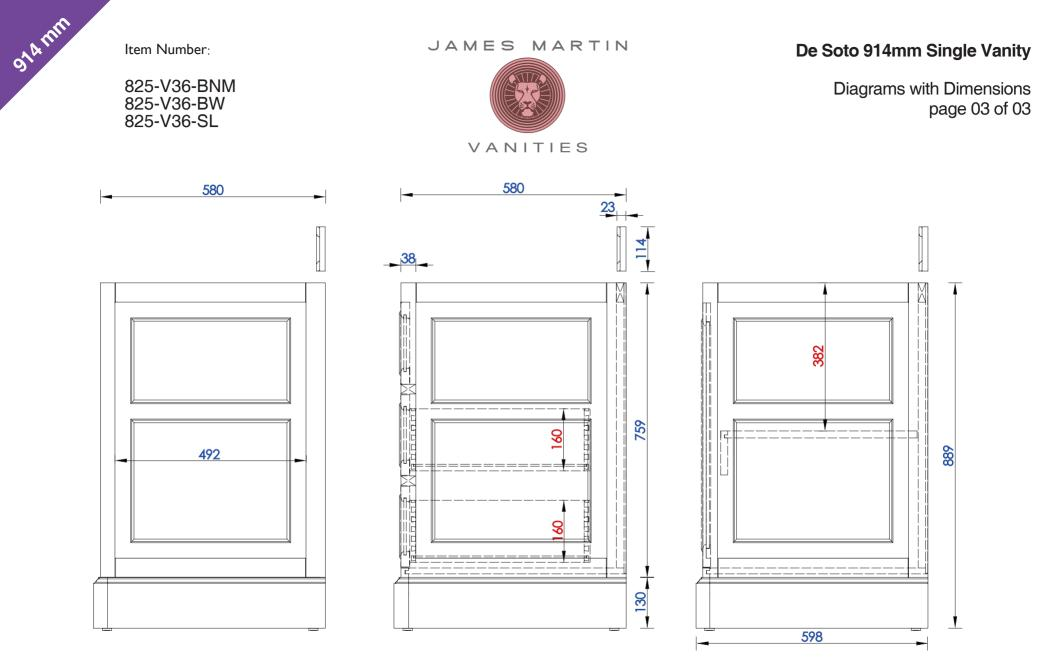
De Soto 914mm Single Vanity

Diagrams with Dimensions page 02 of 03



NOTE ONE: Countertops are not shown in these diagrams. (Cabinet Only)

NOTE TWO: Internal Shelves(Shown) are designed to align with sinks in James Martin's Optional Countertops. Customer's own countertops and sink may align differently, and modification may be required. Please consult our website for Countertop Diagrams: www.jamesmartinvanities.com



NOTE ONE: Countertops are not shown in these diagrams. (Cabinet Only)

NOTE TWO: Wood Backsplash (Shown) is designed for the molding detail to align with sinks in James Martin's Optional Countertops.

Customer's own countertops and sinks may align differently, and modification may be required.

Please consult our website for Countertop Diagrams: www.jamesmartinvanities.com