,''

JAMES MARTIN

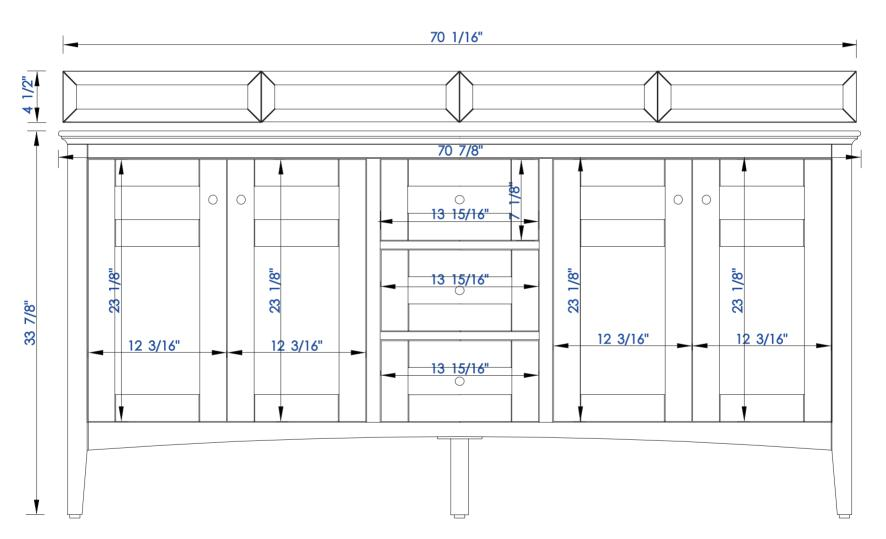
Palisades 72" Double Vanity

527-V72-BW 527-V72-SL



VANITIES

Diagrams with Dimensions page 01 of 03



NOTE ONE: Countertops are not shown in these diagrams. (Cabinet Only)

NOTE TWO: Wood Backsplash (Shown) is designed for the molding detail to align with sinks in James Martin's Optional Countertops.

Customer's own countertops and sinks may align differently, and modification may be required.

Please consult our website for Countertop Diagrams: www.jamesmartinvanities.com

,''

JAMES MARTIN

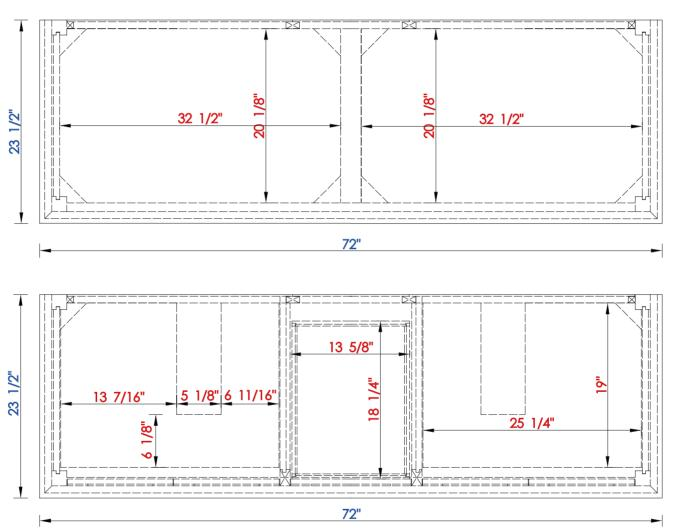
# Palisades 72" Double Vanity

527-V72-BW 527-V72-SL



VANITIES

Diagrams with Dimensions page 02 of 03



NOTE ONE: Countertops are not shown in these diagrams. (Cabinet Only)

NOTE TWO: Internal Shelves(Shown) are designed to align with sinks in James Martin's Optional Countertops. Customer's own countertops and sink may align differently, and modification may be required. Please consult our website for Countertop Diagrams: www.jamesmartinvanities.com

,<sup>''</sup>

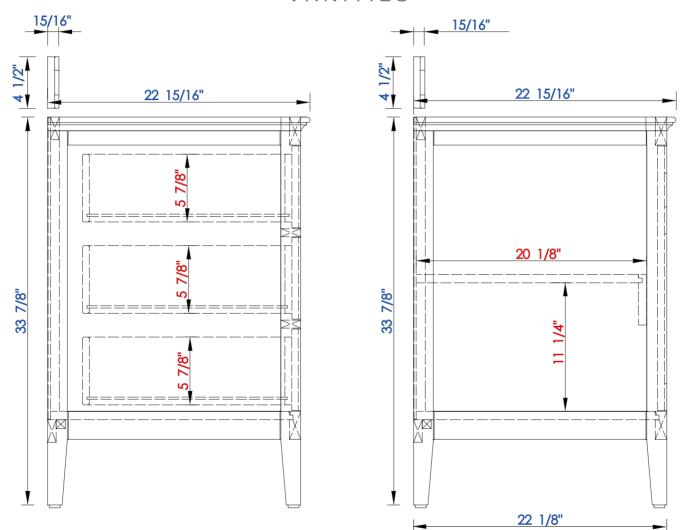
JAMES MARTIN

# Palisades 72" Double Vanity

527-V72-BW 527-V72-SL

VANITIES

Diagrams with Dimensions page 03 of 03



NOTE ONE: Countertops are not shown in these diagrams. (Cabinet Only)

NOTE TWO: Wood Backsplash (Shown) is designed for the molding detail to align with sinks in James Martin's Optional Countertops. Customer's own countertops and sinks may align differently,and modification may be required. Please consult our website for Countertop Diagrams: www.jamesmartinvanities.com

1829 mm

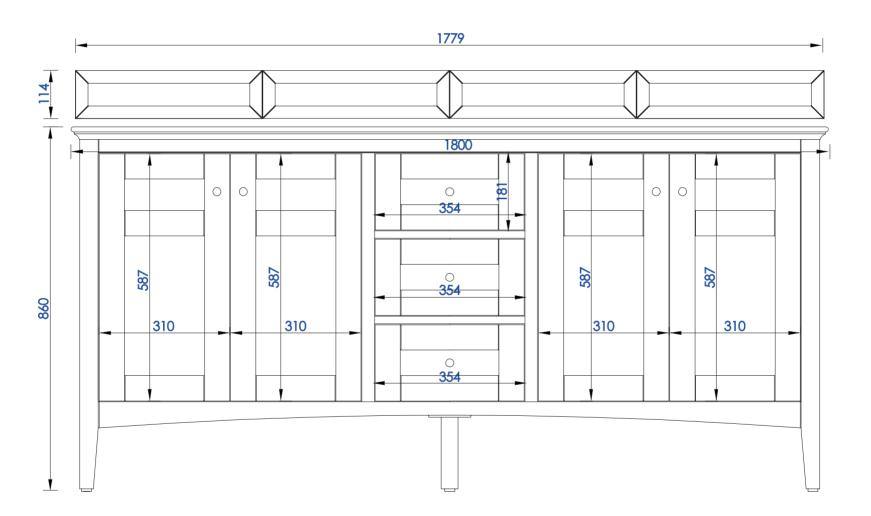
527-V72-BW 527-V72-SL JAMES MARTIN



VANITIES

#### Palisades 1829mm Double Vanity

Diagrams with Dimensions page 01 of 03



NOTE ONE: Countertops are not shown in these diagrams. (Cabinet Only)

NOTE TWO: Wood Backsplash (Shown) is designed for the molding detail to align with sinks in James Martin's Optional Countertops. Customer's own countertops and sinks may align differently,and modification may be required.

Please consult our website for Countertop Diagrams: www.jamesmartinvanities.com

1829 mm

JAMES MARTIN

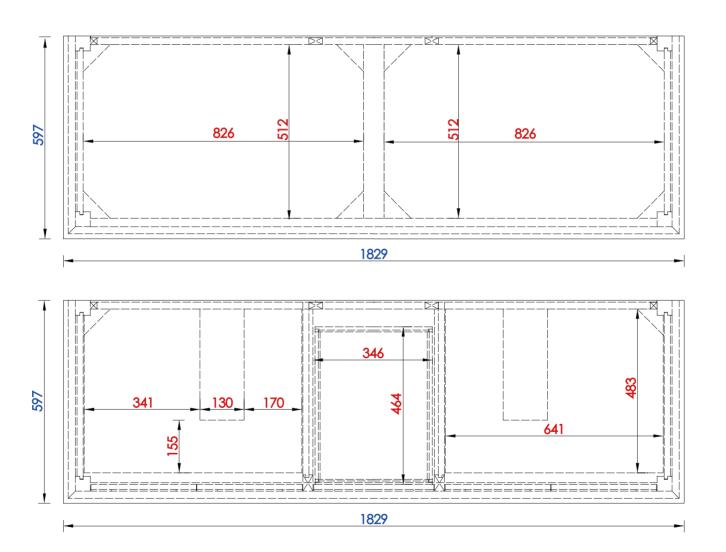
# Palisades 1829mm Double Vanity

527-V72-BW 527-V72-SL



VANITIES

Diagrams with Dimensions page 02 of 03



NOTE ONE: Countertops are not shown in these diagrams. (Cabinet Only)

NOTE TWO: Internal Shelves(Shown) are designed to align with sinks in James Martin's Optional Countertops. Customer's own countertops and sink may align differently, and modification may be required. Please consult our website for Countertop Diagrams: www.jamesmartinvanities.com

527-V72-BW

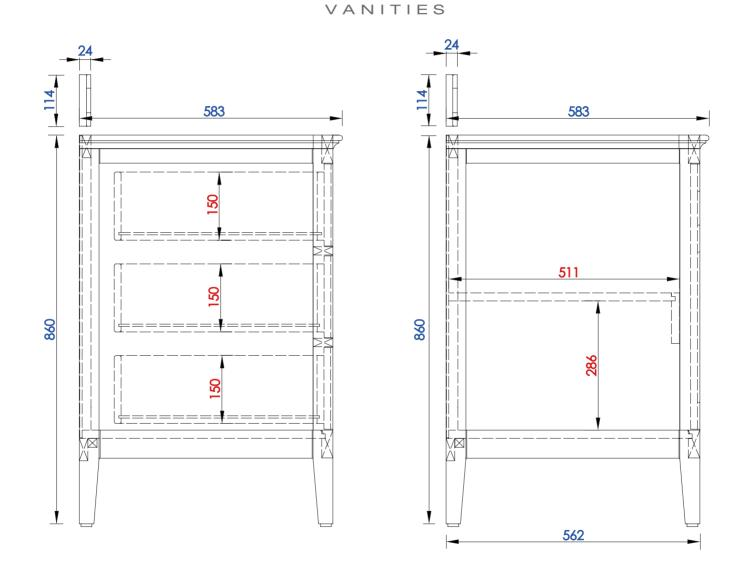
527-V72-SL

1829 mm

JAMES MARTIN

# Palisades 1829mm Double Vanity

Diagrams with Dimensions page 03 of 03



NOTE ONE: Countertops are not shown in these diagrams. (Cabinet Only)

NOTE TWO: Wood Backsplash (Shown) is designed for the molding detail to align with sinks in James Martin's Optional Countertops. Customer's own countertops and sinks may align differently,and modification may be required. Please consult our website for Countertop Diagrams: www.jamesmartinvanities.com