

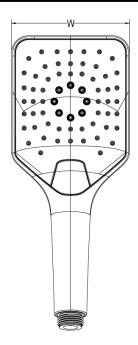
# HANDHELD SHOWERHEAD THERAPRO J3-20H

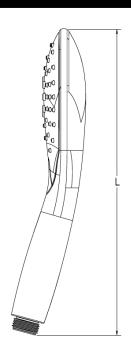
Letter	Description	Dimension
L	Overall Length	9.63"
W	Shower Head Width	3.85"

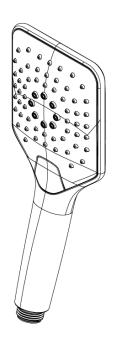
NOTE

All product dimensions are nominal with a tolerance of ±1/16"

# **KEY DIMENSIONS**







#### **Features**

- · Includes Shower Arm
- 60" Stainless Steel Hose
- 1.8GPM (6.8L/min) maximum flow rate
- · Total Weight: 1/2lbs
- ABS Plated Handheld Showerhead
- · 3 Shower Settings Pause is a non-positive shut-off
- Rubber nozzles for easy cleaning

### **Code Compliance**

- ASME A112.18.1 / CSA B125.1
- UPC IAPMO Certified
- · EPA WaterSense Certified

### Warranty

· See Warranty Sheet for details

Finish	Model
Chrome	ST10827
Brushed Nickel	ST10826



©2021 Jacuzzi Luxury Bath • For additional information, call Customer Service 800-602-6070 • www.jacuzzi.com/baths
Refer to installation instructions included with fixture before beginning installation. Please confirm product availability and specifications before commencing with any installation work.

PRODUCT SPECIFICATIONS AND AVAILABILITY ARE SUBJECT TO CHANGE WITHOUT NOTICE