

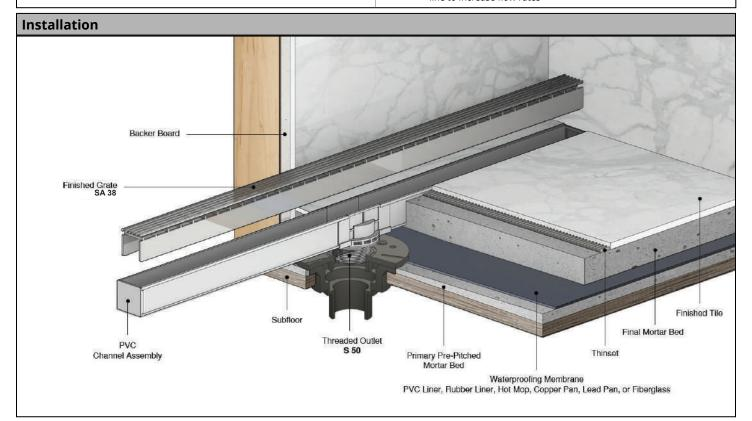
S-LAG 38 Series

LOW PROFILE SITE SIZABLE PVC

- S-LAG 3836 36" Complete Kit
- S-LAG 3848 48" Complete Kit
- S-LAG 3860 60" Complete Kit
- S-LAG 3872 72" Complete Kit
- S-LAG 3896 96" Complete Kit

Features

- Modify length and outlet location on site
- Indoor or outdoor use
- Low profile 1" Height
- 11 gauge, 316L stainless steel Wedge Wire grate
- Works with 2" clamp down floor with 2" throat/strainer size (not included)
- NOT INTENDED for installation across a barrier-free threshold
- Compatible with: PVC Liner, Rubber Liner (Chloraloy ®), Hot Mop, Lead Pan, Copper Pan, or Fiberglass
- Flow rate 9 gpm per outlet
 - Flow rate measured at outlet only. Measurement does not account for water in channel or sheeting on shower floor.
 - Additional outlets can be added and combined into a larger waste line to increase flow rates



Care & Maintenance

S-LAG 38 stainless steel linear drain top grates are made of 316L stainless steel. This material is non-porous, hygienic, rust-free and extremely durable. Bar Keepers Friend® and Soft Scrub® are commonly available products that can be used to protect and clean your Satin Stainless drain cover. For stains that have been left for an excessive amount of time, stronger cleaning agents such as Compound 302® may be needed. For Polished Stainless and other finishes we recommend a mild soap and a soft cloth for cleaning. DO NOT use any abrasive cleaners, scrub pads or allow household cleaning agents, such as bleach, to sit on the drain cover for a long period of time. Stainless steel does not rust. External factors, such as contamination from other highly ferrous metals, built up road salt, sea salt, or chlorine may have caused "surface" rust which can be removed using Barkeepers Friend®, Soft Scrub®, or Steek Brite Cleaner. Always follow the directions on the bottle. Follow proper maintenance procedures to prevent excessive surface rust. In areas of frequent exposure to salt, chlorine, and other chemical compounds, maintenance of the stainless grates should be performed at least 2-3 times per year.

Infinity Drain

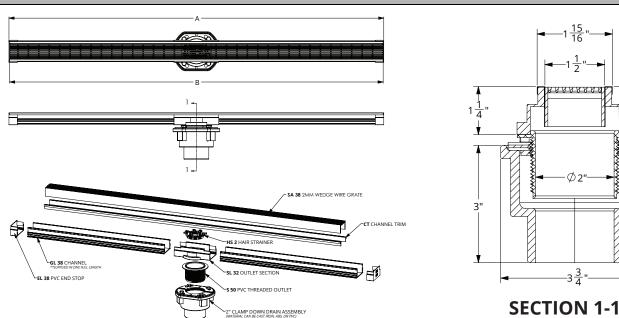
145 Dixon Avnue Amityville, NY 11701 Phone: 516.767.6786 Fax: 516.740.3066 www.lnfinitydrain.com





NOTE: Installer must verify all rough-in dimensions prior to installation and consult local and national codes. Conformity and compliance to local and national codes are the responsibility of the installer.

S-LAG 3836 S-LAG 3848 S-LAG 3860



Model Number Complete Kit Contents		A (Maximum Overall Length)	B (Maximum Grate Length)
S-LAG 3836	1 - SA 3836 Stainless Steel Grate 1 - GL 3836 PVC Channel 2 - EL 38 PVC Stop End 1 - SL 32 PVC Outlet Section 1 - S 50 PVC Threaded Outlet 1 - HS 2 2" Hair Strainer 2 - CT 36 Channel Trim 1 - AKEY Lift Out Key 1 - CS 3836 Channel Spacer	36"	35 7/8"
S-LAG 3848	1 - SA 3848 Stainless Steel Grate 1 - GL 3848 PVC Channel 2 - EL 38 PVC Stop End 1 - SL 32 PVC Outlet Section 1 - S 50 PVC Threaded Outlet 1 - HS 2 2" Hair Strainer 2 - CT 48 Channel Trim 1 - AKEY Lift Out Key 1 - CS 3848 Channel Spacer	48"	47 7/8"
S-LAG 3860	1 - SA 3860 Stainless Steel Grate 1 - GL 3860 PVC Channel 2 - EL 38 PVC Stop End 1 - SL 32 PVC Outlet Section 1 - S 50 PVC Threaded Outlet 1 - HS 2 2" Hair Strainer 2 - CT 60 Channel Trim 1 - AKEY Lift Out Key 1 - CS 3860 Channel Spacer	60″	59 7/8"

Finishes				
□ Satin Stainless	Polished Stainless	□ Matte Black	□ Satin Bronze	□ Oil Rubbed Bronze

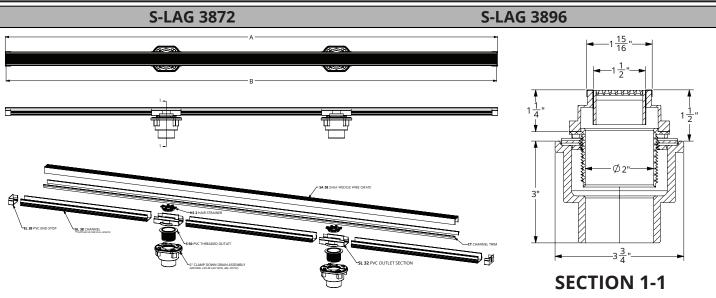
Infinity Drain

145 Dixon Avnue Amityville, NY 11701 Phone: 516.767.6786 Fax: 516.740.3066 www.lnfinitydrain.com

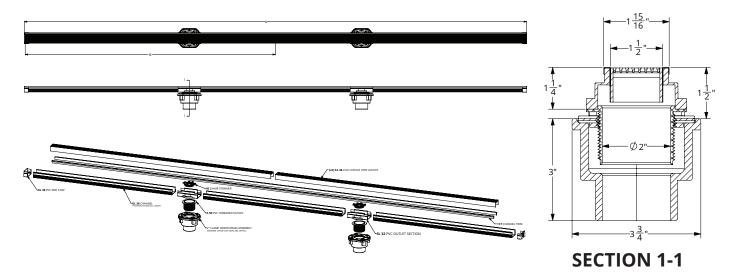




NOTE: Installer must verify all rough-in dimensions prior to installation and consult local and national codes. Conformity and compliance to local and national codes are the responsibility of the installer.



Model Number	Complete Kit Contents		A (Maximum Overall Length)	B (Maximum Grate Length)
S-LAG 3872	1 - SA 3872 Stainless Steel Grate 1 - GL 3872 PVC Channel 2 - EL 38 PVC Stop End 2 - SL 32 PVC Outlet Section 2 - S 50 PVC Threaded Outlet	2 - HS 2 2" Hair Strainer 2 - CT 72 Channel Trim 1 - AKEY Lift Out Key 1 - CS 3872 Channel Spacer	72"	71 7/8"

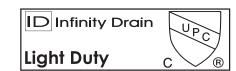


Model Complete Kit Cont		(it Contents	A (Maximum Overall Length)	B (Maximum Grate Length)
S-LAG 3896	2 - SA 3848 Stainless Steel Grate 1 - GL 3896 PVC Channel 2 - EL 38 PVC Stop End 2 - SL 32 PVC Outlet Section 2 - S 50 PVC Threaded Outlet	2 - HS 2 2" Hair Strainer 2 - CT 96 Channel Trim 1 - AKEY Lift Out Key 1 - CS 3896 Channel Spacer	96"	47 7/8" (x 2)

Finishes				
□ Satin Stainless	Polished Stainless	□ Matte Black	□ Satin Bronze	□ Oil Rubbed Bronze

Infinity Drain 145 Dixon Avnue Amityville, NY 11701 Phone: 516.767.6786 Fax: 516.740.3066 www.Infinitydrain.com





NOTE: Installer must verify all rough-in dimensions prior to installation and consult local and national codes. Conformity and compliance to local and national codes are the responsibility of the installer.

ADDITIONAL INFORMATION

Threshold Installation

For threshold installs, we recommend the drain run exactly wall-to-wall to block any water from leaving the shower or wet area. We do not recommend thinner or tile-in type drains for threshold installations due to the lack of channel width needed to sufficiently catch the water.

Site Sizable models that are NOT recommended for Threshold Installation include:

S-AG 38, S-LAG 38, S-LT 38, S-DG 38, S-TIFAS 65, S-TIF 65, S-TIFAS 99

Wall to Wall Installation

One way to ensure proper drainage is to install the linear drain from wall-to-wall. The Site Sizeable (S) Series is a flexible solution, which allows for "site sizing" the length of the drain by cutting the grate and channel to the exact finished wall- to-wall dimension. Infinity Drain's FX, FF, & FT series can be custom fabricated for the exact desired length and outlet location.

Against a Wall Installation

The (S) Site Sizeable and Fixed (FX) Series require a traditional clamping drain body for PVC Liner, Chloroloy, Lead Pan, Copper, Fiberglass, and Hot Mop type waterproofing. The diameter of the clamp down drain body creates a challenge for flush against the wall installations.

To properly achieve against the wall installations, it is recommended to build out the back wall with a double layer of wall board.

Outlets

Site sizable products can be used in both indoor and outdoor applications. For indoor installations, we recommend one outlet for every 60" of drain. Our 72", 80", and 96" kits come standard with two outlet assemblies. Site Sizeable (S) Series can add additional outlet components to the kit. Outdoor installations: Outlet frequency is dependent on drain application and geographic location. Please contact us with questions regarding your specific installation.

Infinity Drain's Site Sizable (S) linear drains can be joined together to create infinite lengths for outdoor and indoor applications. We offer threaded and non-threaded outlets, 90° angle joiners, straight joiners, and custom fabrication.

Optional Components F 65 **PVC Non-Threaded Outlet** GJL 38 PVC Straight Joiner Strip PVC 90° Angle Joiner GAL 38 TNRN-P **PVC Threaded Extension Nipple** UCP 2 Universal 2" Clamping Plate UCP 4 Universal 4" Clamping Plate UCP 42 Universal Reducing Plate (Adapts 4" or 3" existing throat size to 2")

	-	
CDA 22		Clamp Down Drain ABS
CDI 22		Clamp Down Drain Cast Iron
CDP 22		Clamp Down Drain PVC

Add Clamp Down Drain

Available components for longer lengths						
SA 3836	36" Stainless Steel Grate	GL 38108	108" PVC Channel			
SA 3848	48" Stainless Steel Grate	EL 38	PVC Stop End			
SA 3860	60" Stainless Steel Grate	SL 32	PVC Outlet Section			
SA 3872	72" Stainless Steel Grate	S 50	PVC Threaded Nipple			
GL 3836	36" PVC Channel	CT 36	36" Channel Trim			
GL 3848	48" PVC Channel	CT 48	48" Channel Trim			
GL 3860	60" PVC Channel	CT 60	60" Channel Trim			
GL 3872	72" PVC Channel	CT 72	72" Channel Trim			
GL 3896	96" PVC Channel	CT 96	96" Channel Trim			
		NOTE: For indoor applications and outdoor applications where exposure to users without footwear is possible Channel trim (CT) is not recommended on drains over 96" or drains with configurations that include turns. The installation of channel trim on site sizable linear drains that fall within the outlined conditions listed are at the judgement of the installer, independent of Infinity Drain, LTD.				

Infinity Drain

145 Dixon Avnue Amityville, NY 11701 Phone: 516.767.6786 Fax: 516.740.3066 www.Infinitydrain.com





NOTE: Installer must verify all rough-in dimensions prior to installation and consult local and national codes. Conformity and compliance to local and national codes are the responsibility of the installer.