ID Infinity Drain



LTD5-2 Center Drain Series

Complete Kits:

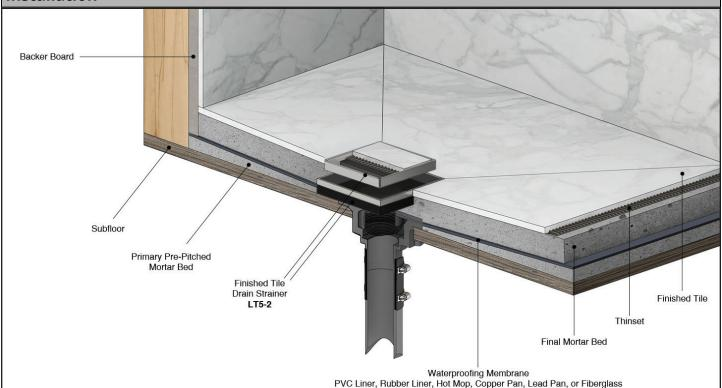
- LTD 5-2I
- LTD 5-2P
- LTD 5-2A

Features

- 1" thick tile insert strainer
- 3/8" depth throat
- 16 gauge 304L stainless steel top with ABS base
- Indoor outdoor use

- Grate can be removed completely for cleaning
- Requires traditional 4-way floor pitch
- Flow rate 8 GPM with 2" outlet

Installation



Care & Maintenance

LTD 5-2 stainless steel tile inserts are made of 304L stainless steel. This material is non-porous, hygienic, rust-free and extremely durable. Bar Keepers Friend® and Soft Scrub® are commonly available products that can be used to protect and clean your Satin Stainless drain cover. For stains that have been left for an excessive amount of time, stronger cleaning agents such as Steel Brite® may be needed. For Polished Stainless and other finishes we recommend a mild soap and a soft cloth for cleaning. DO NOT use any abrasive cleaners, scrub pads or allow household cleaning agents, such as bleach, to sit on the drain cover for a long period of time. Stainless steel does not rust. External factors, such as contamination from other highly ferrous metals, built up road salt, sea salt, or chlorine may have caused "surface" rust which can be removed using Barkeepers Friend®, Soft Scrub® with Bleach, or Steel Brite® . Always follow the directions on the bottle. Follow proper maintenance procedures to prevent excessive surface rust. In areas of frequent exposure to salt, chlorine, and other chemical compounds, maintenance of the stainless grates should be performed at least 2-3 times per year.

Infinity Drain

145 Dixon Avnue Amityville, NY 11701 Phone: 516.767.6786 Fax: 516.740.3066 www.Infinity Drain.com





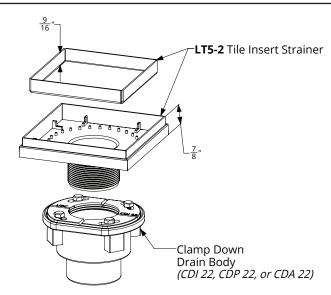
Light Duty

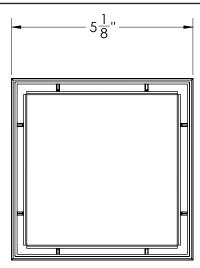


NOTE: Installer must verify all rough-in dimensions prior to installation and consult local and national codes. Conformity and compliance to local and national codes are the responsibility of the installer.

LTD5-2 Specifications







Components:

LTD5-21

5" x 5" Kit with Cast Iron Drain Body - No Hub Outlet

(5" L x 5" W x 1" H) - Strainer

- 1 LT5-2 Drain Strainer 2" Throat
- 1 CDI 22 Clamp Down Drain Cast Iron
- 1 DKEY Lift Out Key

LTD5-2A

5" x 5" Kit with ABS Drain Body

(5" L x 5" W x 1" H) - Strainer

- 1 LT5-2 Drain Strainer 2" Throat
- 1 CDA 22 Clamp Down Drain ABS
- 1 DKEY Lift Out Key

LTD5-2P

5" x 5" Kit with PVC Drain Body

(5" L x 5" W x 1" H) - Strainer

- 1 LT5-2 Drain Strainer 2" Throat
- 1 CDP 22 Clamp Down Drain PVC
- 1 DKEY Lift Out Key

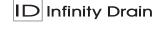
Finishes:

- —— Satin Stainless (SS)
- ____ Polished Stainless (PS)
- ___ Oil Rubbed Bronze (ORB)
- ___ Satin Bronze (SB)
- ____ Matte Black (BK)

Infinity Drain

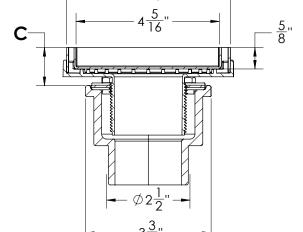
145 Dixon Avnue Amityville, NY 11701 Phone: 516.767.6786 Fax: 516.740.3066 www.Infinity Drain.com





Light Duty





SECTION 1-1

C Dimension	Drain Body:	CDI 22	CDP 22	CDA 22
	Height:	1 1/8"	1 1/8"	1 1/8"

NOTE: Installer must verify all rough-in dimensions prior to installation and consult local and national codes. Conformity and compliance to local and national codes are the responsibility of the installer.