



Standard Grab Bar



Linear Integral Waste and Overflow



OPTIONS: (MORE INFORMATION AVAILABLE ON OUR WEBSITE)

- Chromatherapy-LED Lighting System
- Extra High Density
- Grab Bars
 - Standard or Universal
- Hydro Blanket
- Hydro Coat

- Hydro Express Quick Ship
- Island Tub Drain
- Integral Waste and Overflow
 - Circular or Linear
- Molded Armrests
- Padded Headrest Pillow

STANDARD ELECTRICAL REQUIREMENTS:

- Thermal Air System I One 15 Amp Dedicated Circuit
- *All electrical components come standard at 115 volts*
- *All electrical circuits must be GFCI protected*



LUCY 7236

DESIGNER COLLECTION



As Shown:

Tub only

FEATURES SHOWN:

Overflow location

ALSO AVAILABLE:

• Thermal Air

WATER CAPACITY:

90 Gallons

WEIGHT:

160 -180 Pounds depending on system

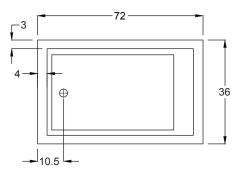
MODEL DIMENSIONS:

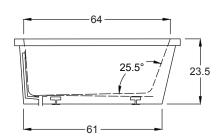
- (L)ength- 72"
- (W)idth- 36"
- (H)eight- 23-1/2"

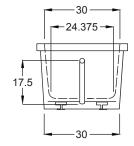


ACRYLIC TUB

- Acrylic models finished in 1/8" thick layer of deep lustrous acrylic
- Integral E-Z level platform facilitates installation
- Extra thick reinforced fiberglass







CODES AND COMPLIANCES

Massachusetts code File no: P1-0614-491











