## **DEANNA 6040** DESIGNER COLLECTION

#### **PVC Systems Include:**

- 6 Fully directional adjustable flow PVC jets
- Anti-vortex safety suction
- Color matched system trim •
- HydroOzone ozone sanitation system •
- Rigid PVC piping
- Self draining pump and system
- Soft Touch electronic on/off control • with 30-minute integral times
- 2.25 HP single speed pump •
- Cable waste and overflow



Standard Grab Bar




Linear Integral Waste and Overflow



Chromatherapy-LED Lighting System

Family Owned And Operated Since 1978



#### OPTIONS: (MORE INFORMATION AVAILABLE ON OUR WEBSITE)

- Additional Jets
  - Directional or Swirling
  - Back Masseuse Systems
- Chromatherapy-LED Lighting System •
- Custom Jet and Pump Location •
- Electronic Low Water Protection
- Extra High Density •
- Grab Bars
  - Standard or Universal
- Hydro Coat

- Hydro Express Quick Ship
- Hydro Fusion
- Hydro Indulge
- HydrOzone UV System
- In-line Heater •
- Integral Waste and Overflow • - Round or Linear
- Jumbo Jets
  - Directional or Rotating
- Micro Therapy Jets •
- Neck Masseuse Pillow

#### STANDARD ELECTRICAL REQUIREMENTS:

- Whirlpool System | One 20 Amp Dedicated Circuit •
- Thermal Air System | One 15 Amp Dedicated Circuit •
- Combo System | One 15 Amp Dedicated Circuit and One 20 Amp Dedicated Circuit
- Indulge System | One 15 Amp Dedicated Circuit •
- Hydro Fusion (600 or 1500 Watts) | One 15 Amp Dedicated Circuit •
- Inline Heater (600 or 1500 Watts) | One 15 Amp Dedicated Circuit

\*All electrical components come standard at 115 volts\*

\*All electrical circuits must be GFCI protected\*

29132 Avenue Paine. Valencia, CA, 91355 661.775.0686 | hydrosystem.com



\* Indicates options that are shown (listed in order from top to bottom/ left to right)



# **DEANNA 6040**

DESIGNER COLLECTION

#### As Shown:

Whirlpool option with standard jet location

#### FEATURES SHOWN:

- Jets
- Overflow / Drain location

#### ALSO AVAILABLE:

- Soaking tub only
- Thermal Air •
- Combo •

#### WATER CAPACITY:

45 Gallons

#### WEIGHT:

70 - 110 pounds depending on system

#### **DROP-IN CUTOUT INSTALL DIMENSIONS:**

- (L)ength 58" •
- (W)idth 38" •
- Finished Height 21-3/4"

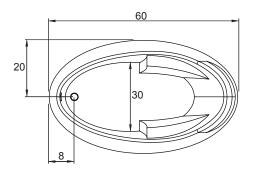
### INSTALLATION TIPS:

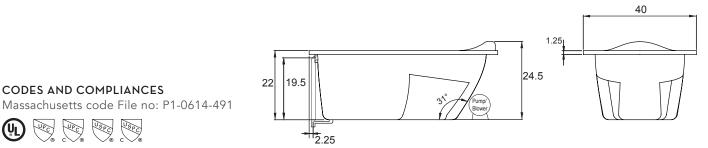
- When adding integral linear drain p-trap location is now below waste
- Adding multiple systems/options may • require equipment to stick out from tub deck or be installed remotely



### ACRYLIC TUB

- Acrylic models finished in 1/8" thick layer of deep lustrous acrylic
- Extra thick reinforced fiberglass
- Pre-wired pump on pump platform (standard pump location only)
- Integral E-Z level platform facilitates installation
- Tub must be set in mortar base •





HYDRO SYSTEMS Family Owned And Operated Since 1978

(ŲĽ

UPC

29132 Avenue Paine. Valencia, CA, 91355 661.775.0686 | hydrosystem.com



All specifications and options subject to change without notice please contact a Hydro Systems representative for more information. Certain options or altering the pump/blower location may cause the pump/blower to extend beyond the tub decking. For cutout dimensions wait for unit to arrive. All specifications subject to change without notice

Page 2 of 2

MADE IN AMERICA