

# **Product Features**

- Solid brass
- Max. flow rate 6.6 GPM
- Quick Clean™ aerator
- Dual threaded mounting piece 3/4" NPT male, 1/2" NPT female

#### **Code Compliance**

This unit meets or exceeds the following:

- ASME A112.18.1 / CSA B125.1
- Listed by IAPMO

# LdN = 55%" 55%" 61/8"

# **Available Finishes**

Chrome	14148001
Oil Rubbed Bronze	14148621
Brushed Nickel	14148821
Rubbed Bronze	14148921


#### **Installation Notes**

 Requires either <sup>3</sup>/<sub>4</sub>" NPT female or <sup>1</sup>/<sub>2</sub>" NPT male fitting, recessed <sup>3</sup>/<sub>8</sub>" behind surface of finished wall

The measurements shown are for reference only.

Products and specifications shown are subject to change without notice.

Specification sheet revised 10/2010



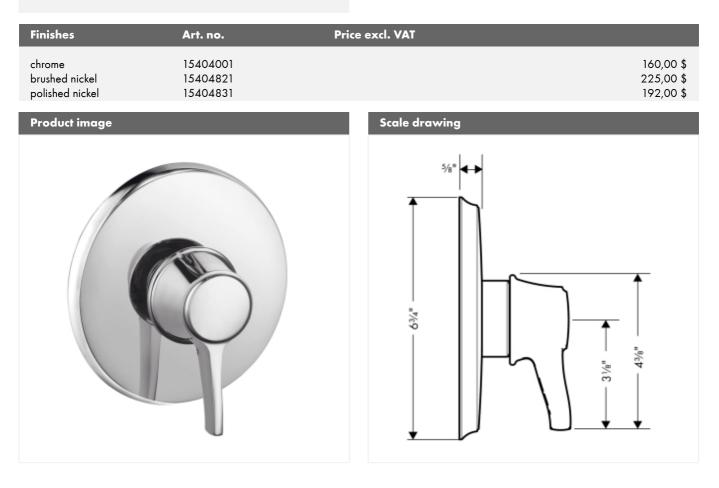
# hansgrohe

Product data sheet (PDF) C Pressure Balance Trim

#### Description

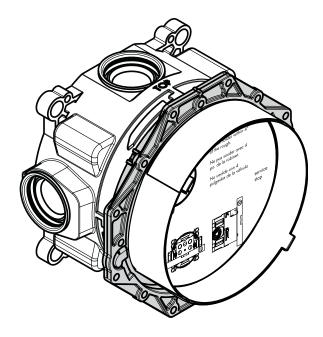
. Temperature and volume control for 1 outlet

- . Lever handle
- . Flow 6.5 GPM @ 44 PSI
- . 7/8 " shallow extension set # 13596xx0



# Rough, iBox Plus

# 01850181



# **Product Features**

- 4-port universal rough w/service stops
- <sup>3</sup>/<sub>4</sub>" inlets and outlets
- Includes three 1/2" reducers, one 3/4" plug, seal
- Rough valve for several types of shower valves: thermostatic mixer; thermostatic mixer with volume control; thermostatic mixer with volume control/diverter; pressure balance valve
- Also rough for Raindance Rainfall 28411XX1

# **Code Compliance**

This unit meets or exceeds the following (when installed with trim kit):

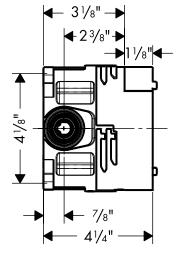
- ASME A112.18.1
- CSA B125.1
- Listed by IAPMO

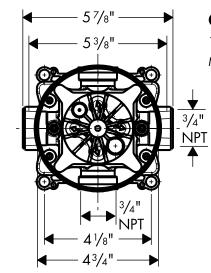
### **Required Accessories**

Trim kit – many styles available

# **Optional Accessories**

1" extension (deep rough-in)	13595000
Mounting kit	96615000





The measurements shown are for reference only.

Products and specifications shown are subject to change without notice.

Specification sheet revised 1/2010

