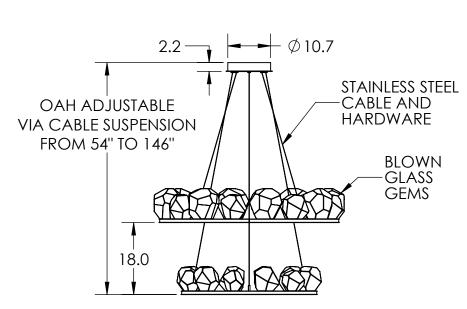
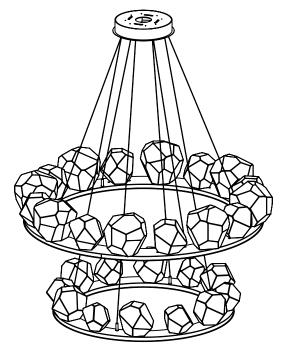
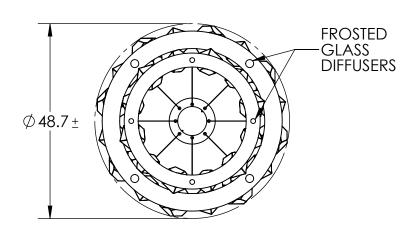
## **HAMMERTONSTUDIO**

## SPECIFICATION DRAWING

Collection: GEM Product #: CHB0039-2B







6 SMALL GEMS 5.6

5.5

14 MEDIUM GEMS 6.2

6.6

7.8

4/5/2017 (A)

Visit <u>hammertonstudio.com</u> for product options and specifications.

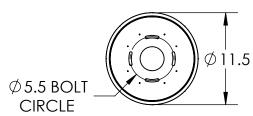
Mounting Packet: Z	Weight(lbs.): 140	Electrical Type: LED		CCT: 2700 K	
UL Location: DRY		Elec. Qty:30	Wattage	:84	Voltage: 120
Finish: SEE WEB SITE FOR OPTIONS		Source Lume	ens: Up: 3510		Down: 2735
Top Diffuser: CLOSED GLASS		Dimmable: Forward/Reverse Phase To 1%			
Bottom Diffuser: FROS	STED GLASS	CRI: 93+	Power Factor: >0.9		

All fixtures created by Hammerton are handcrafted by artisans. Dimensions may vary up to 7/8".

© Copyright 2017. All rights in design, detail or invention of this drawing are reserved as the property of Hammerton. Any imitation or adaptation without written consent is strictly prohibited.

Hammerton Inc. 217 Wright Brothers Dr. Salt Lake City, UT 84116 (801)973-8095

Mounting Detail



MOUNTS TO BUILDING STRUCTURE