SPECIFICATIONS

GENERAL

EWS3120 #14 gauge, type 304 (18-8) stainless steel scrub-up sink with 1-3/4" (44mm) radius vertical and horizontal coved corners. 1-1/2" (38mm) rolled rim. Full length 6" (152mm) high backsplash. Exposed surfaces are hand blended to a uniform satin luster finish. Underside is sound deadened. Furnished with wall hanger and stainless steel support brackets.

(CHECK MODEL SPECIFIED)

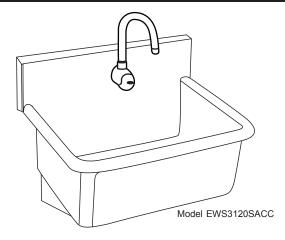
(CHECK MODEL SPECIF	MIXING		
MODEL	FAUCET	DRAIN	VALVE
EWS3120SACC	LKB722C	LK18B	NONE
EWS3120SACMC	LKB722C	LK18B	LK724
EWS3120SACTMC	LKB722C	LK18B	LK723

LKB722C Sensor-operated, non-mixing backsplash-mounted gooseneck faucet with adjustable sensor eyes. A continuous beam is emitted from sensor. The sensor facuet is activated by user placing hands under the spout. Water will flow as long as hands remain within sensor range. When hands are removed the water stops automatically based on shut off delay settings. The sensor then resets and is ready for the next user.

Chrome-plated solid brass body construction with 2.0gpm laminar flow control on spout end.

Includes water-resistant sensor control module and power cables. Features dual power options: AC plug-in and battery holder with four AA batteries. Slow-closing piston operated solenoid valve, in-line filter with clean-out trap and flexible supply hose.

Control circuit is solid state, has adjustable sensor range of 7/8" (22mm) to 6-3/4" (171mm), shut-off delay preset to 1 second and field adjustable to 2 seconds (to prevent sink overflow).



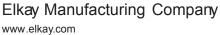
LK18B Stainless steel perforated grid strainer with 1-1/2" (38mm) O.D. stainless steel tailpiece.

LK723 Anti-scald thermostatic mixing valve with nickel-plated brass body 1/2" (13mm) SWT inlets and outlet connections, check valves on inlets and a mixed temperature range of 80°- 120°F. Certified under ASSE1016.

LK724 Mechanical mixing valve with C.P. brass body, 3/8" (10mm) compression inlets and outlet connections, and check valves on inlets.

DIMENSIONS

Dimensional																					
Model	lel A B		3	С			D		E	F		G		Н		I		J	K		L
Number	in. mm	-	mm	in.	mm	in.	mm	in.	mm	in. ı	nm ir	. mm	in.	mm	in.	mm	in.	mm		mm in.	mm
EWS3120	31 787	191/2	495	28	711	16	406	11/2	38	151/2	394	178	6	152	101/2	267	7/16	11	25/8	67 23	584
(51mm) B D C Elleor M	- (4 	F	F C A ·		83mm)) 118B DF		R	//2" (38 ULED DNT &	RIM	4-7/1 (113m 36" (91 TO FL	4mm) 3-7/8" (98mm (98mm 00R - 7/ 3/4" 14 GA S STEEL 7	6" (11mn (19mn) S TAINLES 3RACKET /16" (11m DIA. HOL	" (32mr 1 HOLI 		3/4"R 44mm)	- 13-7/ℓ (352m	m) 8" (64m ↓ ↓	2" 1/2" 1)(2" 1)(2"		1-1/8" - (29mm) - (29mm) - (29mm) - (29mm) - (29mm) - (29mm) - (29mm)	
Elkay Manufacturing Company										2222 Camden Court Printed in U.S.A.								٦.			



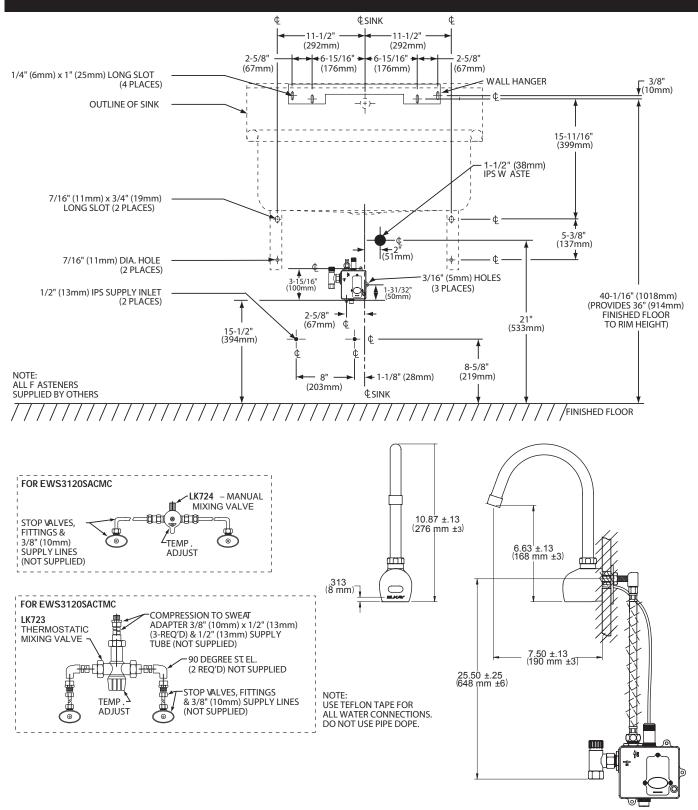
Oak Brook, IL 60523



Scrub-Up, Wall Mounted Sink With Sensor Faucet, AC/Battery Powered Models EWS3120SACC, EWS3120SACMC and EWS3120SACTMC



ROUGH-IN DIMENSIONS



Elkay Manufacturing Company

2222 Camden Court Oak Brook, IL 60523