

Project name:

Fixture type:

Date:

6" Sloped Regressed Eyeball Reflector Trim



Features	Specifications	Options	
 Sloped Reflector with Regressed Eyeball. Lamp: 75W MAX. PAR30 or R30 or LED. O.D.: 8". 			
Technical Details			
Construction:		Clear w/White Ri	ing All White
 Meticulously manufactured trim with a powder coated Integral gimbal ring holds lamp and allows for 30° inte ceiling. 		Product Numbers	
Installation: Clips securely mount trim into the housing ar	d keeps ring flush with ceiling.	ltem	Finish
Compatible Housings: EL936ICA, EL918ICA, EL918RICA, I	EL900HT, EL900RT.	EL619WW	All White
Lamp: Compatible with Medium base (E26) PAR type.		EL619CW	Clear w/White Ring

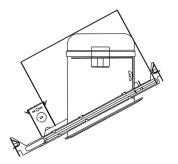
Product Number Builder Example: EL619WW

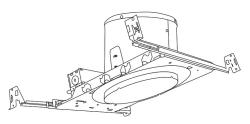
6" Sloped Reflector with Regressed Eyeball	Finish	
EL619		
	WW All White	
	CW Clear w/White Ring	

Product Custom Image

Compatible Products

6" E26 Base Sloped Ceiling Housings







.....

6" E26 Medium Base Sloped Housing **New Construction**

6" E26 Medium Base Sloped Housing **New Construction**

6" E26 Medium Base Sloped Housing Remodel

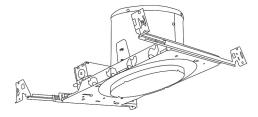
CAT NO.	SPECIFICATIONS
EL936ICA	90W Max.

CAT NO.	SPECII
EL918ICA	75W

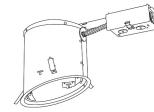
NO.	SPECIFICATIONS	CAT NO.	SPECIFICATIONS
ISICA	75W Max.	EL918RICA	75W Max.

6" E26 Base Sloped Ceiling Non-IC Housings

CAT







6" E26 Medium Base Sloped Housing Remodel

CAT NO.	SPECIFICATIONS	CAT NO.	SPECIFICATION
EL900HT	150W Max.	EL900RT	150W Max.