

Project name:

Fixture type:

Date:

5" or 6" Round LED Reflector Insert

ELCO Lighting's inserts are engineered with energy-efficient LED technology that produces even illumination with an incredible 93+ CRI. Designed to be used for New Construction, Remodel, and Retrofit applications, these inserts are rated for a life of 50,000 hours, and meet the Title 24 and Energy Star requirements. Suitable for IC and Non-IC housings manufactured by ELCO or others.



Features

- Fits ELCO 5" or 6" Dedicated LED Recessed Housings, Regular and Shallow
- Includes Medium Base Adapter (PSA30) for retrofitting existing E26 Base housings
- Soft white lens provides smooth lumen distribution and eliminates LED pixelation
- Deep set LED trim reduces glare while providing area illumination
- Energy Star Certified
- Title 24 JA8-2019 Compliant
- Life Span of 50,000 hours L70 ٠

Specifications

Wattage	12W
Lumens	800 lm
Voltage	120V
Color Temp.	2700К
Dimmable	Triac/ELV
Lamp Type	LED
CRI	93+
Wet Location	Listed

Options



Dimensions

Technical Details

Optics: Frosted polycarbonate lens diffuses light evenly throughout while reducing glare with LED Array technology.

Construction: For use in IC and non-IC housings. Spun Aluminum for greater heat dissipation. High quality powder coat finish preventing rust and paint cracking.

Installation: Includes PSA30 medium base adapter for retrofitting existing housings. Quick connect for use with ELCO housings EL570ICA, EL570RICA, EL560ICA, EL560RICA, EL56FICA. PSA30 (Medium Base Socket adapter) allows for use with EL99ICA, EL99RICA, EL99FICA, EL99A, EL99RA. PSA31 (GU10 Socket Adapter, not included) allows for use with EL49ICA, EL49A, EL49RA. PSA35 (GU24 Socket Adapter, not included) allows for use with EL99ICA-G24, EL99RICA-G24. Can be used in IC and non-IC housings.

Electrical: Driver connects to 120V power supply. High Efficiency driver with a power factor > 0.9. Start time of less than .75 seconds.

LED Technology:

- Extremely accurate color rendering with 93+ CRI.
- Lumen Maintaince of 50,000 hours L70 Life based on LM80 standardized test results.
- Superior Thermal Management by utilizing integral heat sink. ٠
- Instant On to Full Brightness.
- No LED pixelation.

Dimmability: Works with 120V Triac and ELV type dimmers. Dims down to 10%. For full list of dimmers refer to the Dimmer Compatibility List. Industry leading dimming. Dims smoothly with no hot spots or flickering.

Listings: UL Listed for Wet Location. RoHS Compliant. ENERGY STAR® Certified. Title 24 JA8-2019 Compliant.

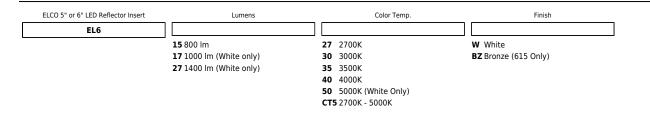
Warranty: ELCO Products are built to last with a 5-year Limited Warranty.

3' 3/1 41/2 71/2"

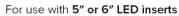
Product Number

Item	Lamp type	Lumens	сст	Watts	Voltage	Dimming	Finish
EL61527W	LED	800 lm	2700K	12W	120V	Triac/ELV	White

Product Number Builder Example: EL61527W



Compatible Products





5" Dedicated LED ICA Housings

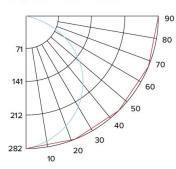
	'ICA Housing W Construction	ţ.	5" ICA Housing Remodel		re Rated 5" ICA Housing ew Construction
CAT NO.	SPECIFICATIONS	CAT NO.	SPECIFICATIONS	CAT NO.	SPECIFICATIONS
EL570ICA	17W MAX.	EL570RICA	17W MAX.	EL56FICA	22W - 7 ¾″ Height
EL570ICA-7	17W MAX, 277V			EL56FICA-7	22W - 277V
2207 0107 17				2200110,11,	
		Å			
	allow ICA Housing <mark>w Construction</mark>	5″ Sł	nallow ICA Housing Remodel		
CAT NO.	SPECIFICATIONS	CAT NO.	SPECIFICATIONS		
EL560ICA	17W MAX.	EL560RICA	17W MAX.		
EL560ICA-7	17W MAX. 277V				
6" Dedia	cated LED ICA	Housings	5	R	
	″IC Housing <mark>w Construction</mark>	e	5″ ICA Housing Remodel		re Rated 6" ICA Housing ew Construction
CAT NO.	SPECIFICATIONS	CAT NO.	SPECIFICATIONS	CAT NO.	SPECIFICATIONS
EL770ICA	24W MAX.	EL770RICA	24W MAX.	EL76FICA	22W - 7 ¾" Height
EL770ICA-7	24W MAX. 277V			EL76FICA-7	22W - 277V
				R	
	nallow IC Housing w Construction	6″ Sł	nallow ICA Housing Remodel	6″ S	-Hour Fire Rated hallow ICA Housing <mark>ew Construction</mark>
CAT NO.	SPECIFICATIONS	CAT NO.	SPECIFICATIONS	CAT NO.	SPECIFICATIONS
EL760ICA	17W MAX.	EL760RICA	17W MAX.	EL75FICAS	Shallow. 24W MAX.
EL760ICA-7	17W MAX. 277V				6 ³/16″ Height.

2042 E. Vernon Ave., Vernon, CA 90058 • Tel (323) 231-2600 Fax (323) 231-3200 • elcolighting.com © ELCO Lighting 2022. All rights reserved • Rev. 16 Feb 2022 • ELCO Lighting reserves the right to make specification and design changes without notice.

LED Reflector Insert

PHOTOMETRIC REPORT

Product #: EL61527 Wattage/Lumens: 10.1W/ 731 Lm Luminaire LPW: 72 Lm/W



CANDLE POWER SUMMARY		
Degrees Vertical	0°	
0	282	
5	280	
15	267	
25	245	
35	213	
45	172	
55	125	
65	74	
75	25	
85	1.9	
90	0	

ILLUMINANCE AT A DISTANCE

Distance to Target Plane	Footcandles Beam Center	Beam Diameter
4'	17.6	10.7'
6'	7.83	16.1'
8'	4.41	21.5'
10'	2.82	26.8'

ZONAL LUMEN SUMMARY

Zone	Lumens	% Luminaire
0-30°	217.58	29.80
0-40°	354.58	48.50
0-60°	611.22	83.60
0-90°	731.10	100.00