

Project name:	
iixture type:	
Date:	

8" Wall Wash LED Light Engine Trims (850-3000 lm)




Features

- Dimmable Triac/ELV or 0-10V.
- USA Designed and Assembled.
- Frame sold separately (see Compatible Housings).
- 2 at the end of the item number denotes Generation 2. Please note Gen 2 and Gen 1 are not cross compatible.

Specifications

Wattage	8.8W
Lumens	850 lm
Color Temp.	3500K
Lamp Type	LED
Beam Angle	60°
CRI	93+
Wet Location	Listed

Options





Technical Details

Optics: Frosted polycarbonate lens diffuses light evenly throughout while reducing glare with LED technology.

Reflector Construction: Reflector is one piece, deep, self-flanged construction spun from .05" thick High Grade Aluminum. Reflector allows for minimal glare and a strong glare cut-off. Wall wash reflector pushes light in one direction to evenly light up a wall or frame.

Installation: Must be installed on a Laurel System frame with compatible lumen rating. Frames are available for New Construction, Remodel and as a Retrofit Kit.

LED Technology:

- Extremely accurate Color Rendering Index of 93+ CRI.
- Efficacy of >90 lumens per watt.
- Lumen Maintenance of 50,000 hours L70 Life based on LM80 standardized test results.
- Superior Thermal Management by utilizing ELCO Red heat sink.
- Instant On to Full Brightness technology.
- · No LED pixilation.

Listings:

- cULus Listed for Wet Location.
- RoHS Compliant.

Warranty: ELCO Products are built to last. 5-year Limited warranty.

Dimensions



Product Number Builder Example: E811L0827W2

ELCO 8" Wall Wash	Laurel	Lumens	Color Temp.	Finish
E811	L			

08 850 lm **27** 2700K H All Haze **12** 1250 lm **30** 3000K W All White **16** 1600 lm **35** 3500K B All Black **20** 2000 lm **40** 4000K C All Chrome **30** 3000 lm **50** 5000K HW Haze w/White Ring **SD** Sunset

Generation

Gen 1

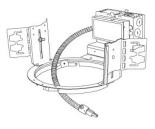
2 Gen 2

Compatible Products

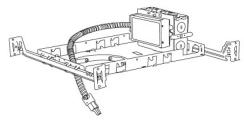


For use with **8" Laurel™ Light Engines**

8" Laurel™ Commercial LED Frames



8" Architectural Frame E8LH



8" Plaster Frame E8LF



8" Remodel Frame E8LR



8" Retrofit Kit E8LT

PRODUCT NUMBER BUILDER							
Frame Type	Voltage	Lumen	Dimming		Optional	Genera	ation
E8LH Architectural	U 120/277V	08 850 lm	D Triac/ELV/0-10V	EM1	Emergency Backup up to 700 lm output	(blank)	Gen 1
E8LF Plaster		12 1250 lm	S Sunset	EM2	Emergency Backup up to 1100 lm output	2	Gen 2
E8LR Remodel		16 1600 lm	L Lutron				
E8LT Retrofit		20 2000 lm					
		30 3000 lm					
		40 4000 lm					
		60 6000 lm					