

Project name:

Fixture type:

Date:

3" New Construction Dedicated LED IC Airtight Housing

3" new construction dedicated LED housing. Compatible with MR16 LED lamps with PSA37 or 3" LED inserts.

Features

- Single Wall IC Airtight Housing for use in insulated ceilings.
- Flicker Free LED Dimming.
- Transformer (EL390ICA-7 only): 277V to 120V stepdown transformer.
- Trims and inserts sold separately, MR16 LED with PSA37 or 3" Insert.

Technical Details

Lamp: Designed for use with ELCO 3" LED inserts, LED modules, or PSA37 with 3" MR16 trims.

Construction:

- · Single wall IC rated for direct contact with insulation, for use in IC or non-IC conditions.
- Housing adjusts in frame to accommodate up to 1 1/2" ceiling thickness.
- Airtight housing with gasket to restrict airflow in accordance with ASTM E-283 air-tight requirements.
- Steel housing for greater heat dissipation. Stamped galvanized steel frame.

Installation: Designed for ceiling plenums where 2x6 joists or taller joists are used. High strength hanger bars can easilty be nailed to joists. Maximum hole cutout is 3 5/8". Suitatble for t-grid and drop ceiling applications. See installation sheet for detailed information.

Junction Box: Positioned to accommodate straight conduit runs. Seven 1/2" trade size conduit knockouts, four 3/4" knockouts. Pry-out knockout slots. 4 Romex pryouts with strain relief.

Hanger Bars: Pre-installed hanger bars with True Nail facilitate easy installation in regular lumber, engineered lumber, and laminated beams. Integral T-bar slots for easy installation in T-bars. Spans up to 24" and can be repositioned 90°. Score lines allow for tool-free hanger bar size reduction. Integral leveling flange allows for single-person installation while aligning the housings with the joists.

Electrical: • Input Voltage: 120V AC. • Inherently protected.

Dimmability: Dimmability based on lamp.

Listings:

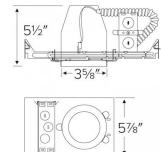
- UL Listed for Damp Location.
- · UL Listed for Wet Location with select trims.
- UL Listed for Feed Through.
- UL Listed for Direct Contact with Insulation and Combustible Material.
- Airtight per ASTM E-283.
- Install a JA8-2016-E lamp/luminaire for Title 24 Compliance.

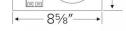
Warranty: ELCO Lighting warrants products will be free from defects in materials and workmanship for a period of 3 years.

Specifications

| Wattage | 14W |
|----------------------|--------------------------|
| Voltage | 120V |
| Wet Location | Listed with Shower Trims |
| Damp Location Listed | |

Dimensions





Product Number

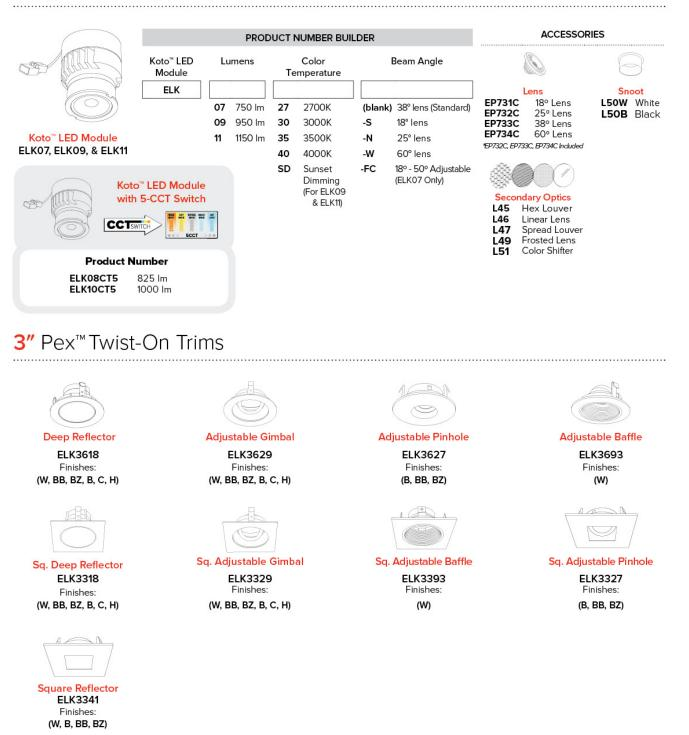
| ltem | Watts | Voltage | |
|----------|-------|---------|--|
| EL390ICA | 14W | 120V | |

Compatible Products



For use with Dedicated 3" IC LED Housings

Koto[™]LED Module



*Finishes: W - All White, BB - All Black, BZ - All Bronze, B - Black Reflector w/White Ring, C - Chrome Reflector w/White Ring, H - Haze Reflector w/White Ring

Compatible Products



For use with Dedicated 3" IC LED Housings

3" Flush Mount Trim Adaptors · For use with ELK36 & ELK33 Trims

.....





Round Flush Mount EL3FMR



3" LED Light Engines



Round Baffle



Round Reflector

CAT NO. SPECIFICATIONS EL311CT3W, BZ 9W, 700 lm, 2700K - 3500K EL311CT5W 10W, 700 lm, 2700K - 5000K

| CAT NO. | SPECIFICATIONS |
|---------------|----------------------------|
| EL312CT3W, BZ | 9W, 700 lm, 2700K - 3500K |
| EL312CT5W | 10W, 710 lm, 2700K - 5000K |



CAT NO.

EL313CT3W

EL313CT5W

| _ | |
|-------|--------|
| Round | Gimbal |
| nound | Uniber |

SPECIFICATIONS 9W, 700 lm, 2700K - 3500K 10W, 700 lm, 2700K - 5000K







Square Baffle Square Reflector Pull Down Adjustable CAT NO. SPECIFICATIONS CAT NO. SPECIFICATIONS CAT NO. SPECIFICATIONS EL331CT3W EL33230BZ EL39727W, BZ, N 12W, 700 lm, 2700K - 3500K 9W, 640 lm, 3000K 10.8W, 800 lm, 2700K EL332CT3W, BZ 9W, 700 lm, 2700K - 3500K EL39730W, B, BZ, N 10.8W, 800 lm, 3000K

*Finishes: W - All White, B - All Black, BZ - All Bronze, N - All Nickel

Accessories



Emergency Battery Backup

| CAT NO. | SPECIFICATIONS |
|----------------|----------------|
| KEM-LD5 | 8W, 120/277V |
| * Requires acc | ess from above |

| 1 | 64, | | | 1. |
|------|-----|---|---|----|
| 1 | | | | |
| - 1- | | | | |
| - 12 | 1 | | | |
| 15 | 1 | - | - | - |

Fire Cover

SPECIFICATIONS

9 3/4" H x 17" O.D.

CAT NO.

FIRECVR







CAT NO. SPECIFICATIONS FIREENCL 20 3/8" L x 14 3/8" W FIREENCL-S Shallow, 16" L x 14 3/8" W



Mica Fire Tape

| CAT NO. | SPECIFICATIONS |
|----------|----------------|
| FIRETAPE | ¾″ W × 16′ L |