


48,000 BTU/H MULTI-ZONE HEAT PUMP SYSTEM

SUBMITTAL COVER SHEET

PROJECT NAME	
LOCATION	
ARCHITECT	
ENGINEER	
CONTRACTOR	
REFERENCE	
SUBMITTED BY	DATE



PRODUCT FEATURES

- Variable speed inverter compressor
- Quiet operation
- Low ambient heating down to $-13\,^{\circ}F$
- $\bullet\,$ Low ambient cooling down to 5 $^\circ F$
- Included base pan heater
- Auto restart
- · Anti-corrosive coil coating
- Port adaptors included

CAPACIT	ΓIES	DUCTLESS	MIXED	DUCTED
	Rated ¹	48000	48500	49000
Cooling	at 5 °F³	36410	35280	34150
(BTU/hr)	Minimum	11600	15500	19400
	Maximum	49700	50350	51000
	Rated ²	48000	49000	50000
Heating	at 5 °F ⁴	27040	28180	29320
(BTU/hr)	Minimum	33000	24250	15500
	Maximum	52900	54450	56000
Nominal IDU Capacity ⁵ (Min/Max)		24000	/60000	

SYSTEM DATA	
Refrigerant Type	R-410A
Refrigerant Charge (oz.)	162
Design Pressure (PSIG)	550/340
Outdoor Coil Coating	Golden Fin Coating

EFFICIENCY DATA	DUCTLESS	MIXED	DUCTED
SEER2	21.10	20.80	20.50
EER2	11.00	10.90	10.80
HSPF2	9.50	9.60	9.70
SEER	21.00	20.75	20.50
EER	11.00	10.55	10.10
HSPF	10.50	11.00	11.50
COP at 47 °F	3.22	3.39	3.57
COP at 5 °F	1.63	1.67	1.70







48,000 BTU/H MULTI-ZONE HEAT PUMP SYSTEM

SPECIFICATIONS - DRA5U48M1B

LINE SET REQUIREMENTS			
Connection Type	Flare		
Liquid	5 x Ø1/4" (Ø6.35mm)		
Gas	3 x Ø3/8" (Ø9.52mm) 2 x Ø1/2" (Ø12.7mm)		
Refrigeration Adaptors Included	3 x 3/8"1/2" 2 x 1/2"3/8" 2 x 1/4"3/8" 2 x 1/2"5/8"		
Minimum Indoor Units Connected	2		
Pre-Charge Length	37.5'		
Maximum Length (combined IDUs)	262'		
Maximum Length (per IDU)	115'		
Minimum Length (per IDU)	10'		
Max. Height Differential between IDU and ODU	33'		
Additional Refrigerant for Ø1/4" Liquid Pipe (oz./ft)	0.161		
Additional Refrigerant for Ø3/8" Liquid Pipe (oz/ft)	0.322		

ELECTRICAL DATA	DUCTLESS	DUCTED
Voltage/Phase/Frequency	208–230V, 1 Phase, 60 Hz	
Voltage Range	187-2	253V
Recommended Breaker (Amps)	60	
Minimum Circuit Ampacity (Amps)	40	
Communication Wire Size	14*4 AWG Stranded	
Rated Current – Cooling (Amps) ¹	20	21.5
Rated Current – Heating (Amps) ²	20	18.2

¹ Measured at 95 °F.

OUTDOOR UNIT DATA		
	Width	37 1/2"
Unit Dimensions	Depth	16 5/16"
	Height	52 1/2"
	Width	43 1/8"
Carton Dimensions	Depth	19 1/2"
	Height	55 1/4"
Net Weight	225 lbs.	
Gross Weight	256 lbs.	
Cooling Operating Temperature	5 °F - 122 °F	
Heating Operating Temperature	-13 °F - 75 °F	
Airflow (CFM)	4500	
Sound Pressure (dB(A))	62	
	Low	750
Fan Chood (r/min)	Medium	800
Fan Speed (r/min)	Medium	850
	High	900
Fan Motor Current Type	DC	

COMPRESSOR	
Туре	DC Inverter Twin Cylinder Rotary
Oil Type	VG74
Oil Charge (oz.)	47 (1400 ml)

² Measured at 47 °F.

 $^{^3}$ Sensible Capacity: Indoor 80 °F DB, 67 °F WB // Outdoor 5 °F DB, 4 °F WB

⁴Maximum Capacity: Indoor 70 °F DB, 67 °F WB // Outdoor 5 °F DB, 4 °F WB

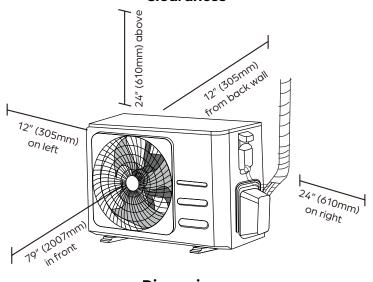
⁵ If the total indoor unit load exceeds the nominal capacity of the outdoor unit, the practical output capacity of each indoor unit will be correspondingly reduced. This situation is very evident during heating mode.



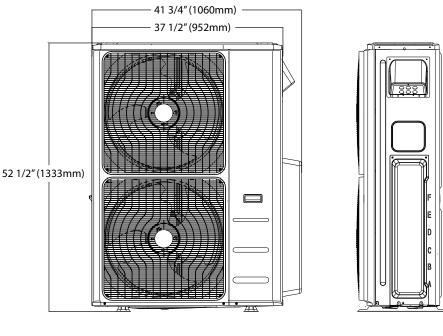
48,000 BTU/H MULTI-ZONE HEAT PUMP SYSTEM

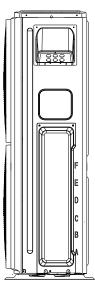
ODU DIMENSIONS - DRA5U48M1B

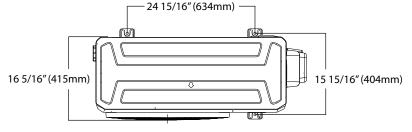
Clearances



Dimensions









NOTE

Illustrations in this document are for explanatory purposes. The actual shape of your mini-split equipment may vary slightly.

3



9,000 BTU/H CEILING CASSETTE

SUBMITTAL COVER SHEET

PROJECT NAME		
LOCATION		
LOCATION		
ARCHITECT		
ENGINEER		
CONTRACTOR		
REFERENCE		
SUBMITTED BY	DATE	

Indoor Unit (IDU): DRAC09F1A	Panel: DRACPANA1A*	Wireless Remote Control

CAPACITIES			
Cooling Capacity (BTU/hr)	Rated	9000	
Heating Capacity (BTU/hr)	Rated	10000	
ELECTRICAL DATA			
Voltage/Phase/Frequency	208-230\	208–230V, 1 Phase, 60 Hz	
LINE SET REQUIREMENTS			
Connection Type	Flare	Flare	
Liquid	Ø1/4" (Ø6	Ø1/4" (Ø6.35mm)	
Gas	Ø3/8" (Ø9	Ø3/8" (Ø9.52mm)	

Drain Port O.D. / Drain Hose I.D.	Ø1" (Ø25mm)		
INDOOR UNIT FAN DATA			
	Low	257	
Air Flow (CFM)	Medium	301	
	High	374	
Туре	DC		
RLA	0.465		
Sound Pressure (dB(A))	Low	33	
	Medium	37	
	High	41	

INDOOR UNIT DIMENSIONS		
Unit Dimensions	Width	22 7/16"
	Depth	22 7/16"
	Height	10 1/4"
Carton Dimensions	Width	26 1/16"
	Depth	26 1/16"
	Height	12 1/2"
Net Weight	32.0 lbs.	
Gross Weight	38.1 lbs.	

PRODUCT FEATURES

- Wireless Remote Control with "Follow Me" Technology
- Auto Restart
- Auto Changeover
- 24-hour Timer
- Self Clean Function

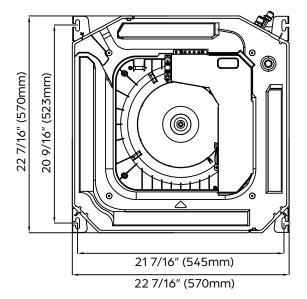
^{*}Panel sold separately

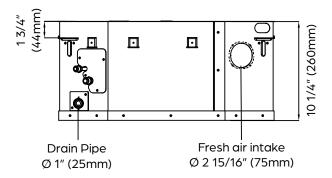




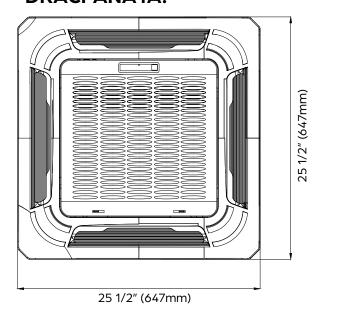


DIMENSIONS - DRAC09F1A





DRACPANA1A:





12,000 BTU/H CEILING CASSETTE

SUBMITTAL COVER SHEET

PROJECT NAME	
LOCATION	
ARCHITECT	
ENGINEER	
CONTRACTOR	
REFERENCE	
SUBMITTED BY	DATE

Indoor Unit (IDU): DRAC12F1A	Panel: DRACPANA1A*	Wireless Remote Control
	NOTIONAL TO A STATE OF THE PARTY OF THE PART	

CAPACITIES		
Cooling Capacity (BTU/hr)	Rated	12000
Heating Capacity (BTU/hr)	Rated	12000
ELECTRICAL DATA		
Voltage/Phase/Frequency 208-230V, 1 Phase, 60 Hz		

LINE SET REQUIREMENTS		
Connection Type	Flare	
Liquid	Ø1/4" (Ø6.35mm)	
Gas	Ø1/2" (Ø12.7mm)	
Drain Port O.D. / Drain Hose I.D.	Ø1" (Ø25mm)	

INDOOR UNIT FAN DATA		
	Low	261
Air Flow (CFM)	Medium	309
	High	379
Туре	DC	
RLA	0.465	
	Low	36
Sound Pressure (dB(A))	Medium	39
	High	43

INDOOR UNIT DIMENSIONS		
Unit Dimensions	Width	22 7/16"
	Depth	22 7/16"
	Height	10 1/4"
Carton Dimensions	Width	26 1/16"
	Depth	26 1/16"
	Height	12 1/2"
Net Weight	35.3 lbs.	
Gross Weight	45.5 lbs.	

PRODUCT FEATURES

- Wireless Remote Control with "Follow Me" Technology
- Auto Restart
- Auto Changeover
- 24-hour Timer
- Self Clean Function

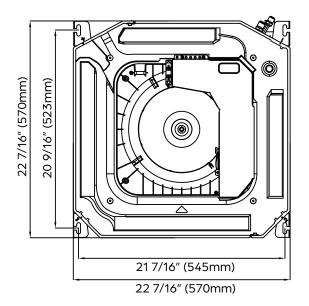
^{*}Panel sold separately

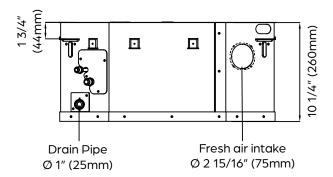




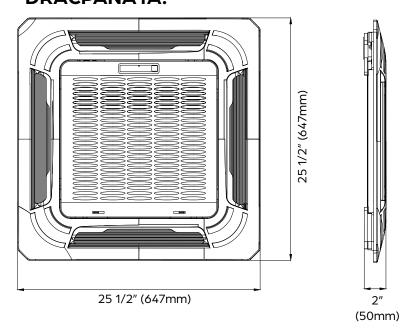


DIMENSIONS - DRAC12F1A





DRACPANA1A:





18,000 BTU/H CEILING CASSETTE

SUBMITTAL COVER SHEET

PROJECT NAME	
LOCATION	
ARCHITECT	
ENGINEER	
CONTRACTOR	
REFERENCE	
SUBMITTED BY	

Indoor Unit (IDU): DRAC18F1A	Panel: DRACPANA1A*	Wireless Remote Control
	NOTES NAMES OF THE PARTY OF THE	

CAPACITIES			
Cooling Capacity (BTU/hr)	Rated	18000	
Heating Capacity (BTU/hr)	Rated	18000	
ELECTRICAL DATA			
Voltage/Phase/Frequency	208-230V	208–230V, 1 Phase, 60 Hz	
LINE SET REQUIREMENTS			
Connection Type	Flare		
Liquid	Ø1/4" (Ø6	Ø1/4" (Ø6.35mm)	

Ø1/2" (Ø12.7mm)

Ø1" (Ø25mm)

INDOOR UNIT FAN DATA		
	Low	415
Air Flow (CFM)	Medium	483
	High	560
Туре	DC	•
RLA	0.465	
	Low	36
Sound Pressure (dB(A))	Medium	39
	High	44

INDOOR UNIT DIMENSIONS		
Unit Dimensions	Width	22 7/16"
	Depth	22 7/16"
	Height	10 1/4"
Carton Dimensions	Width	26 1/16"
	Depth	26 1/16"
	Height	12 1/2"
Net Weight	35.7 lbs.	
Gross Weight	47.0 lbs.	

PRODUCT FEATURES

- Wireless Remote Control with "Follow Me" Technology
- Auto Restart
- Auto Changeover
- 24-hour Timer
- Self Clean Function

^{*}Panel sold separately

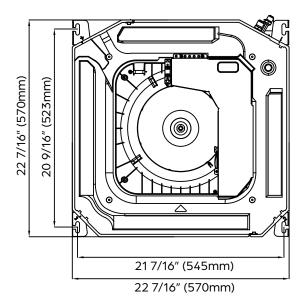


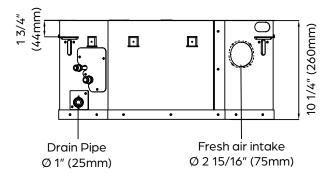


Drain Port O.D. / Drain Hose I.D.

Gas

DIMENSIONS - DRAC18F1A





DRACPANA1A:

