


# 18,000 BTU/H SLIM DUCTED IDU

SUBMITTAL COVER SHEET

PROJECT NAME		
LOCATION		
LOCATION		
ARCHITECT		
ENGINEER		
CONTRACTOR		
REFERENCE		
	<b>-</b>	
SUBMITTED BY	DATE	



CAPACITIES		
Cooling Capacity (BTU/hr)	Rated 18000	
Heating Capacity (BTU/hr)	Rated 18000	
ELECTRICAL DATA		
Voltage/Phase/Frequency 208-230V, 1 Phase, 60 Hz		Phase, 60 Hz
LINE SET REQUIREMENTS		
Connection Type Flare		
Liquid Ø1/4" (Ø6.35mm)		mm)
Gas	Ø1/2" (Ø12.7mm)	
Drain Port O.D. / Drain Hose I.D.	Ø1" (Ø25mm)	)
INDOOR UNIT DIMENSIONS		

INDOOR UNIT DIMENSIONS		
Width	34 5/8"	
Depth	26 9/16"	
Height	8 1/4"	
Width	42 1/8"	
Depth	28 9/16"	
Height	11"	
55.3 lbs.		
67.0 lbs.		
	Depth Height Width Depth Height 55.3 lbs.	

INDOOR UNIT FAN DATA		
	Low	371
Air Flow (CFM)	Medium	450
	High	530
Туре	DC	
RLA	1.2	
	Low	35
Sound Pressure (dB(A))	Medium	37
	High	39
Static Pressure (in wg)	0-0.40	

## **PRODUCT FEATURES**

- Wired Thermostat Included
- Auto Restart
- Auto Changeover
- 24-hour Timer



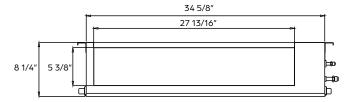


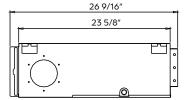


# 18,000 BTU/H SLIM DUCTED IDU

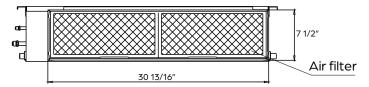
**DIMENSIONS - DRAD18F1A** 

### Unit and air outlet dimensions

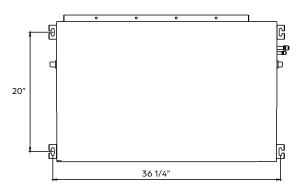




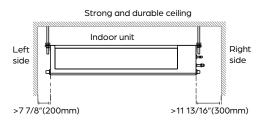
### Air inlet dimensions

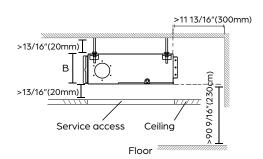


## Mounting dimensions for ceiling bolts

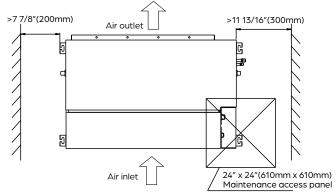


#### Installation clearances





### Maintenance access panel





# 24,000 BTU/H SLIM DUCTED IDU

SUBMITTAL COVER SHEET

PROJECT NAME	
LOCATION	
ARCHITECT	
ENGINEER	
CONTRACTOR	
REFERENCE	
SUBMITTED BY	DATE

Indoor Unit (IDU): DRAD24F1A	Wired Thermostat
	DURASTAR  AUTO COOL DRY HEAT FAN UNLY  FAN SPEED

CAPACITIES		
Cooling Capacity (BTU/hr)	Rated 24000	
Heating Capacity (BTU/hr)	Rated 24400	
ELECTRICAL DATA		
Voltage/Phase/Frequency 208-230V, 1 Phase, 60 Hz		Phase, 60 Hz
LINE SET REQUIREMENTS		
Connection Type Flare		
Liquid	Ø3/8" (Ø9.52	mm)
Gas	Ø5/8" (Ø16mm)	
Drain Port O.D. / Drain Hose I.D.	Ø1" (Ø25mm)	)
INDOOR UNIT DIMENSIONS		

INDOOR UNIT DIMENSIONS		
INDOOR CIVIT DIMENSIONS	\ \ \ \ \ \ \ \ \ \ \ \ \ \ \ \ \ \ \	/7 F /4 / II
	Width	43 5/16"
Unit Dimensions	Depth	30 1/2"
	Height	9 13/16"
Carton Dimensions	Width	51 3/8"
	Depth	31 11/16"
	Height	12 3/8"
Net Weight	90.4 lbs.	
Gross Weight	105.8 lbs.	

INDOOR UNIT FAN DATA		
	Low	435
Air Flow (CFM)	Medium	694
	High	776
Туре	DC	
RLA	1.5	
	Low	38
Sound Pressure (dB(A))	Medium	41
	High	44
Static Pressure (in wg)	0-0.64	

## **PRODUCT FEATURES**

- Wired Thermostat Included
- Auto Restart
- Auto Changeover
- 24-hour Timer






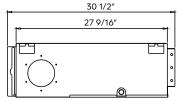




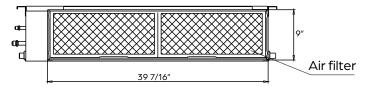
**DIMENSIONS - DRAD24F1A** 

### Unit and air outlet dimensions

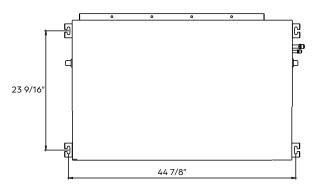




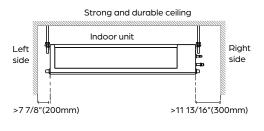
### Air inlet dimensions

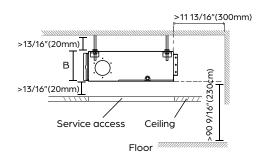


## Mounting dimensions for ceiling bolts

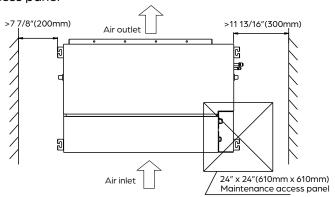


#### Installation clearances





### Maintenance access panel






# 48,000 BTU/H MULTI-ZONE HEAT PUMP SYSTEM

SUBMITTAL COVER SHEET

PROJECT NAME	
LOCATION	
ARCHITECT	
ENGINEER	
CONTRACTOR	
REFERENCE	
SUBMITTED BY	DATE



### **PRODUCT FEATURES**

- Variable speed inverter compressor
- Quiet operation
- Low ambient heating down to  $-13\,^{\circ}F$
- $\bullet\,$  Low ambient cooling down to 5  $^\circ F$
- Included base pan heater
- Auto restart
- · Anti-corrosive coil coating
- · Port adaptors included

CAPACITIES		DUCTLESS	MIXED	DUCTED
	Rated <sup>1</sup>	48000	48500	49000
Cooling	at 5 °F³	36410	35280	34150
(BTU/hr)	Minimum	11600	15500	19400
	Maximum	49700	50350	51000
	Rated <sup>2</sup>	48000	49000	50000
   Heating	at 5 °F <sup>4</sup>	27040	28180	29320
(BTU/hr)	Minimum	33000	24250	15500
	Maximum	52900	54450	56000
Nominal IDU Capacity <sup>5</sup> (Min/Max)		24000	/60000	

SYSTEM DATA	
Refrigerant Type	R-410A
Refrigerant Charge (oz.)	162
Design Pressure (PSIG)	550/340
Outdoor Coil Coating	Golden Fin Coating

EFFICIENCY DATA	DUCTLESS	MIXED	DUCTED
SEER2	21.10	20.80	20.50
EER2	11.00	10.90	10.80
HSPF2	9.50	9.60	9.70
SEER	21.00	20.75	20.50
EER	11.00	10.55	10.10
HSPF	10.50	11.00	11.50
COP at 47 °F	3.22	3.39	3.57
COP at 5 °F	1.63	1.67	1.70







# 48,000 BTU/H MULTI-ZONE HEAT PUMP SYSTEM

SPECIFICATIONS - DRA5U48M1B

LINE SET REQUIREMENTS		
Connection Type	Flare	
Liquid	5 x Ø1/4" (Ø6.35mm)	
Gas	3 x Ø3/8" (Ø9.52mm) 2 x Ø1/2" (Ø12.7mm)	
Refrigeration Adaptors Included	3 x 3/8"1/2" 2 x 1/2"3/8" 2 x 1/4"3/8" 2 x 1/2"5/8"	
Minimum Indoor Units Connected	2	
Pre-Charge Length	37.5'	
Maximum Length (combined IDUs)	262'	
Maximum Length (per IDU)	115'	
Minimum Length (per IDU)	10'	
Max. Height Differential between IDU and ODU	33'	
Additional Refrigerant for Ø1/4" Liquid Pipe (oz./ft)	0.161	
Additional Refrigerant for Ø3/8" Liquid Pipe (oz/ft)	0.322	

ELECTRICAL DATA	DUCTLESS	DUCTED
Voltage/Phase/Frequency	208–230V, 1 Phase, 60 Hz	
Voltage Range	187-253V	
Recommended Breaker (Amps) 60		0
Minimum Circuit Ampacity (Amps)	40	
Communication Wire Size	14*4 AWG Stranded	
Rated Current – Cooling (Amps) <sup>1</sup>	20	21.5
Rated Current – Heating (Amps) <sup>2</sup>	20	18.2

 $<sup>^{\</sup>rm 1}$  Measured at 95 °F.

OUTDOOR UNIT DATA		
	Width	37 1/2"
Unit Dimensions	Depth	16 5/16"
	Height	52 1/2"
	Width	43 1/8"
Carton Dimensions	Depth	19 1/2"
	Height	55 1/4"
Net Weight	225 lbs.	
Gross Weight	256 lbs.	
Cooling Operating Temperature	5 °F – 122 °F	
Heating Operating Temperature	-13 °F - 75 °F	
Airflow (CFM)	4500	
Sound Pressure (dB(A))	62	
	Low	750
Fan Speed (r/min)	Medium	800
	Medium	850
	High	900
Fan Motor Current Type	DC	

COMPRESSOR	
Туре	DC Inverter Twin Cylinder Rotary
Oil Type	VG74
Oil Charge (oz.)	47 (1400 ml)

<sup>&</sup>lt;sup>2</sup> Measured at 47 °F.

 $<sup>^3</sup>$  Sensible Capacity: Indoor 80 °F DB, 67 °F WB // Outdoor 5 °F DB, 4 °F WB

<sup>&</sup>lt;sup>4</sup>Maximum Capacity: Indoor 70 °F DB, 67 °F WB // Outdoor 5 °F DB, 4 °F WB

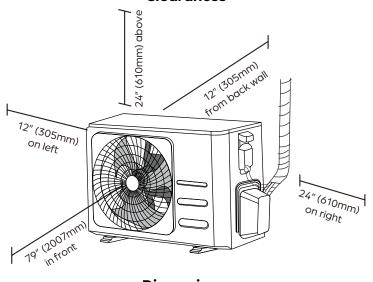
<sup>&</sup>lt;sup>5</sup> If the total indoor unit load exceeds the nominal capacity of the outdoor unit, the practical output capacity of each indoor unit will be correspondingly reduced. This situation is very evident during heating mode.



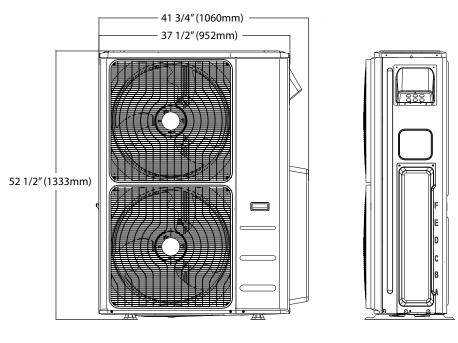
## 48,000 BTU/H MULTI-ZONE HEAT PUMP SYSTEM

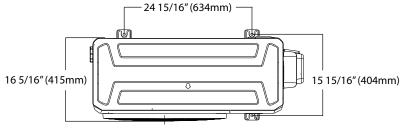
ODU DIMENSIONS - DRA5U48M1B

## Clearances



## **Dimensions**







### NOTE

Illustrations in this document are for explanatory purposes. The actual shape of your mini–split equipment may vary slightly.

3