

# 18,000 BTU/H SLIM DUCTED IDU

SUBMITTAL COVER SHEET

## PROJECT NAME \_

LOCATION \_\_


### ARCHITECT \_\_\_\_\_

### 


## CONTRACTOR

## REFERENCE \_\_\_\_

SUBMITTED BY







CAPACITIES		
Cooling Capacity (BTU/hr)	Rated	18000
Heating Capacity (BTU/hr)	Rated	18000
ELECTRICAL DATA		
Voltage/Phase/Frequency	208-230V, 1 Phase, 60 Hz	
LINE SET REQUIREMENTS		
Connection Type	Flare	
Liquid	Ø1/4" (Ø6.35mm)	
Gas	Ø1/2" (Ø12.7mm)	
Drain Port O.D. / Drain Hose I.D.	Ø1" (Ø25mm)	)
INDOOR UNIT DIMENSIONS		

Width

Depth

Height

Width

Depth

Height

55.3 lbs.

67.0 lbs.

Air Flow (CFM)	Low	371
	Medium	450
	High	530
Туре	DC	
RLA	1.2	
Sound Pressure (dB(A))	Low	35
	Medium	37
	High	39
Static Pressure (in wg)	0-0.40	

### **PRODUCT FEATURES**

Wired Thermostat Included

**INDOOR UNIT FAN DATA** 

- Auto Restart
- Auto Changeover
- 24-hour Timer



Specifications are subject to change without notice. © 2021 Ferguson Enterprises LLC www.durastar.com

Unit Dimensions

**Carton Dimensions** 

Net Weight

Gross Weight

34 5/8"

26 9/16"

8 1/4"

42 1/8"

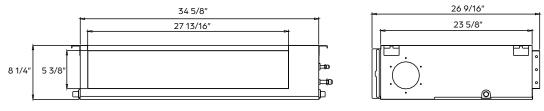
28 9/16"

11"

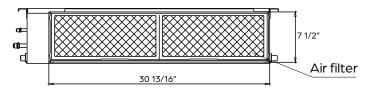


DIMENSIONS - DRAD18F1A

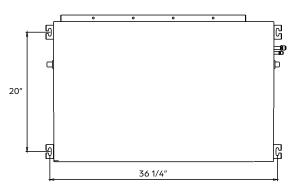
Unit and air outlet dimensions



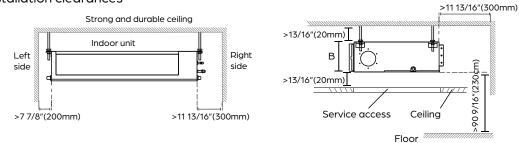
Air inlet dimensions



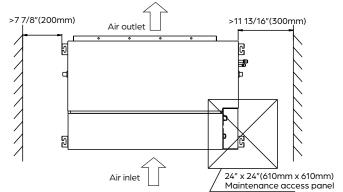
Mounting dimensions for ceiling bolts



#### Installation clearances



#### Maintenance access panel




Specifications are subject to change without notice. © 2021 Ferguson Enterprises LLC www.durastar.com



## 28,000 BTU/H MULTI-ZONE HEAT PUMP SYSTEM

SUBMITTAL COVER SHEET





#### **PRODUCT FEATURES**

- · Variable speed inverter compressor
- Quiet operation
- Low ambient heating down to -13 °F
- Low ambient cooling down to 5  $^\circ\mathrm{F}$
- Included base pan heater
- Auto restart
- Anti-corrosive coil coating
- Port adaptors included

CAPACIT	TIES	DUCTLESS	MIXED	DUCTED
	Rated <sup>1</sup>	27000	27000	28000
Cooling	at 5 °F³	21010	21615	22220
(BTU/hr)	Minimum	8500	8888	9277
	Maximum	32000	31388	30776
	Rated <sup>2</sup>	28000	28000	28000
Heating	at 5 °F4	17680	16590	15500
(BTU/hr)	Minimum	8200	8264	8388
	Maximum	35000	31934	28869
Nominal II	OU Capacity	⁵ (Min/Max)	15000/	/36000

SYSTEM DATA	
Refrigerant Type	R-410A
Refrigerant Charge (oz.)	91.7
Design Pressure (PSIG)	550/340
Outdoor Coil Coating	Golden Fin Coating

EFFICIENCY DATA	DUCTLESS	MIXED	DUCTED
SEER2	23.50	22.25	21.00
EER2	12.20	11.95	11.70
HSPF2	9.20	9.20	9.20
SEER	22.50	21.75	21.00
EER	12.00	11.60	11.20
HSPF	10.20	10.20	10.20
COP at 47 °F	3.70	3.68	3.66
COP at 5 °F	1.93	1.78	1.62







# 28,000 BTU/H MULTI-ZONE HEAT PUMP SYSTEM

SPECIFICATIONS - DRA3U28M1B

LINE SET REQUIREMENTS		
Connection Type	Flare	
Liquid	3 x Ø1/4" (Ø6.35mm)	
Gas	3 x Ø3/8" (Ø9.52mm)	
Refrigeration Adaptors Included	3 x 3/8"1/2"	
Minimum Indoor Units Connected	2	
Pre-Charge Length	22.5'	
Maximum Length (combined IDUs)	197'	
Maximum Length (per IDU)	98'	
Minimum Length (per IDU)	10'	
Max. Height Differential between IDU and ODU	49'	
Additional Refrigerant for Ø1/4" Liquid Pipe (oz./ft)	0.161	

ELECTRICAL DATA	DUCTLESS	DUCTED
Voltage/Phase/Frequency	208–230V, 1 Phase, 60 Hz	
Voltage Range	187-253V	
Recommended Breaker (Amps)	3	0
Minimum Circuit Ampacity (Amps)	24.5	
Communication Wire Size	14*4 AWG Stranded	
Rated Current - Cooling (Amps) <sup>1</sup>	11.0 11.5	
Rated Current - Heating (Amps) <sup>2</sup>	11.0 10.5	

<sup>1</sup> Measured at 95 °F.

OUTDOOR UNIT DATA		
Unit Dimensions	Width	37 1/4"
	Depth	16 1/8"
	Height	31 7/8"
	Width	42 15/16"
Carton Dimensions	Depth	19 11/16"
	Height	34 13/16"
Net Weight	139.8 lbs.	
Gross Weight	150.6 lbs.	
Cooling Operating Temperature	5 °F – 122 °F	
Heating Operating Temperature	–13 °F – 75 °F	
Airflow (CFM)	2129.4	
Sound Pressure (dB(A))	61	
Fan Speed (r/min)	Low	850
	Medium	900
	High	1050
Fan Motor Current Type	DC	

COMPRESSOR	
Туре	DC Inverter Twin Cylinder Rotary
Oil Type	VG74
Oil Charge (oz.)	21 (620 ml)

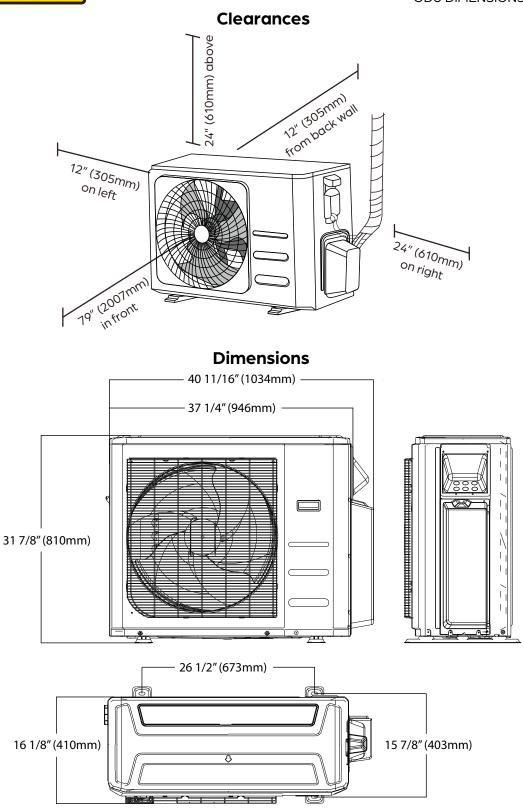
 $<sup>^{\</sup>rm 2}$  Measured at 47 °F.

<sup>&</sup>lt;sup>3</sup> Sensible Capacity: Indoor 80 °F DB, 67 °F WB // Outdoor 5 °F DB, 4 °F WB <sup>4</sup> Maximum Capacity: Indoor 70 °F DB, 67 °F WB // Outdoor 5 °F DB, 4 °F WB <sup>5</sup> If the total indoor unit load exceeds the nominal capacity of the outdoor unit, the practical output capacity of each indoor unit will be correspondingly reduced. This situation is very evident during heating mode.



## 28,000 BTU/H MULTI-ZONE HEAT PUMP SYSTEM

ODU DIMENSIONS - DRA3U28M1B



#### NOTE

Illustrations in this document are for explanatory purposes. The actual shape of your mini-split equipment may vary slightly.