

12,000 BTU/H FLOOR MOUNTED IDU

SUBMITTAL COVER SHEET


LOCATION ___

ENGINEER

CONTRACTOR

REFERENCE

SUBMITTED BY



DATE

CAPACITIES			
Cooling Capacity (BTU/hr)	Rated	12000	
Heating Capacity (BTU/hr)	Rated	12000	
ELECTRICAL DATA			
Voltage/Phase/Frequency	208-230V, 1 Phase, 60 Hz		
LINE SET REQUIREMENTS			
Connection Type	Flare		
Liquid	Ø1/4" (Ø6.35mm)		
Gas	Ø1/2" (Ø12.7mm)		
Drain Port O.D. / Drain Hose I.D.	Ø5/8" (Ø16mm)		
INDOOR UNIT FAN DATA			

Low	201		
Medium	276		
High	321		
DC			
1.0			
Low	37		
Medium	46		
High	48		
	Medium High DC 1.0 Low Medium		

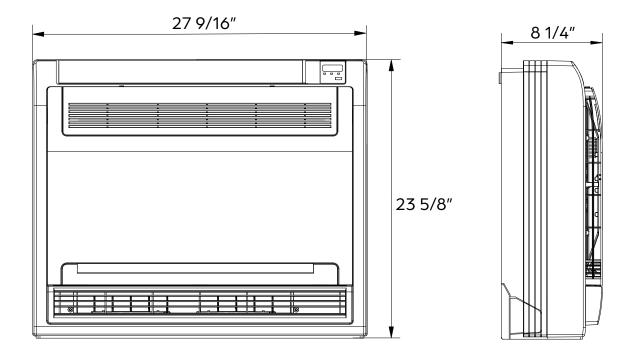
INDOOR UNIT DIMENSIONS			
Unit Dimensions	Width	27 9/16"	
	Depth	8 1/4"	
	Height	23 5/8"	
Carton Dimensions	Width	30 11/16"	
	Depth	11 13/16"	
	Height	27"	
Net Weight	32.6 lbs.		
Gross Weight	41.0 lbs.		

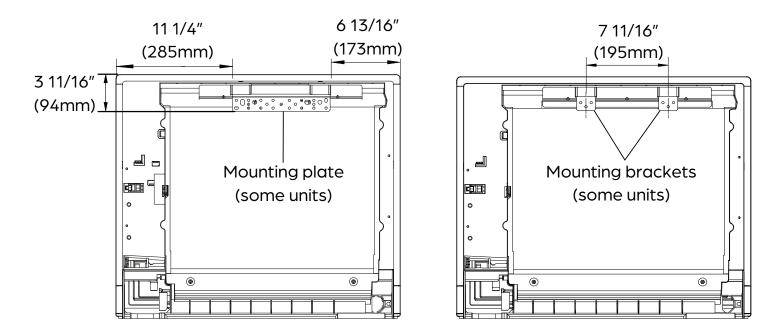
PRODUCT FEATURES

- Wireless Remote Control with "Follow Me" Technology
- Auto Restart
- Auto Changeover
- 24-hour Timer
- Self Clean Function









Specifications are subject to change without notice. © 2021 Ferguson Enterprises LLC www.durastar.com