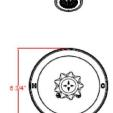
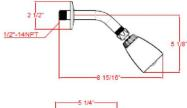


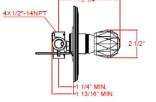
## **545939** TUB & SHOWER

## Millbridge Shower Trim With Valve Polished Chrome









## **SPECIFICATIONS**

MATERIAL:	Hybrid	WEIGHT:	2.13 lbs.
HANDLE MATERIAL:	N/A	PVD FINISH:	No
SPOUT MATERIAL:	N/A	ESCUTCHEON INCLUDED: N/A	
CARTRIDGE MATERIAL:	Washerless	VALVE INCLUDED:	Yes
WATERWAY MATERIAL:	Brass	PRESSURE BALANCED VALVE: No	
VALVE MATERIAL:	Brass	TYPE OF SHOWER HEAD:	Wall Mount
DRAIN MATERIAL:	N/A	SHOWER HEAD FUNCTIONS (QTY):	I
FAUCET TYPE:	ShowerTrim	SHOWER HEAD NOZZLE TYPE:	Flat
SPOUT REACH:	4.76"	SHOWER HEAD SHAPE: Round	
FLOW RATE:	I.8 GPM	SHOWER HEAD PUSH BUTTON: No	
LOW FLOW:	Yes	TUB SPOUT TYPE:	Slip-On
HANDLES CONFIGURATION:	Single Handle	TUB SPOUT DIVERTER INCLUDED:	Yes
HANDLE REACH:	1.23"		
QUICK ATTACH INCLUDED:	Yes		
DIMENSIONS:	48" H × 8.9" L × 6.75" D		

WARRANTY:	5-Year limited warranty		
UPC CERTIFICATION NAME:	cUPC		
ANSI CERTIFICATION:	N/A	5 YEAR	TYPE:
WATERSENSE:	Yes	A CONTRACT OF A	JOB:
ASME:	No	a tersense	ORDER CODE:
AB-1953 LEAD FREE:	No		APPROVALS:
ADA COMPLIANT:	No	of s EPA City	AITROVALS.