## MultiChoice<sup>™</sup> Universal Thermostatic Tub and Shower





Specification: (example)  □ R10000-UNWS ROUGH-IN only  • Concealed in-wall MultiChoice <sup>TM</sup> universal valve  • Back-to-back capability, Integral screwdriver stops  • Heavy Duty forged brass valve body  • 1/2" Universal inlets to accept 1/2" copper,		
1/2" iron pipe, PEX or CPVC adaptors  1/2" Male thread inlets/outlets  FINISH TRIM ONLY:  TempAssure® 17T Thermostatic cartridge	T17TH155	
Polished chrome plated finish	Engineer/Architect Approval	
<ul> <li>Lever volume control; temperature adjustment dial</li> <li>Non-removeable red/blue temperature markings</li> </ul>	Model Specified:	
and with (add product variation) with (add shower)	Approval:	Date:

TUB AND SHOWER DESCRIPTION	PRODUCT NO.		
ROUGH-IN Valve	R10000-UNWS		
FINISH TRIM only	T17TH	5	



	PRODUCT VARIATION	SHOWER	HANDLE
	<b>✓</b>		<b>✓</b>
0		Specify "0" When No Shower Outlet Required	<b>o</b>
1	Shower Valve Only	1	1
2	Tub and Shower	3-Function Touch- Clean Showerhead, Arm & Flange 2.5 USGPM (9.5 L/min.)	2
3		Touch- Clean Showerhead Arm & Flange 2.5 USGPM (9.5 L/min.)	3
4		4	4
5		Handshower, 610mm (24") S/S Grab Bar with ADA Slide 2.5 USGPM (9.5 L/min.) (1)	5 Metal Lever Volume Control Handle w/ Temperature Adjustment
6		6	6
7		7	7
8		8	8
9		9	9

Set screw shower arm flange supplied on Shower Option No. 2 and 3. Refer to www.specselect.com for individual models.

(1) Two check valves in handshower.

Flowrates are at 80 PSI.

See Page DSP-SHWA Rev. C for Add-On options available.

Note: Use this page front and back as a product submittal sheet.

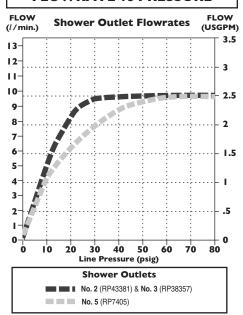


## **Approvals:**

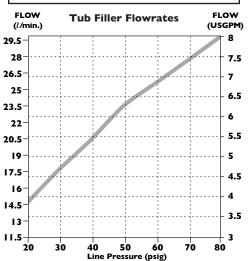
- CSA certified
- Complies to ASME A112.18.1
- Lever Handle ADA Compliant and meet Handicapped Accessibility Standard ASME A117.1 of less than 5 lbs. operating force.
- Thermostatic Valve ASSE 1016
- Handshower back flow protection provided by two integral certified check valves in series, which operate independently, ASME A112.18.3 and ASME A112.18.1 / CSA B125.1.
- IAPMO listed

(Contact Delta Representative for State and/or Local Approvals.)

#### **FLOWRATE vs PRESSURE**

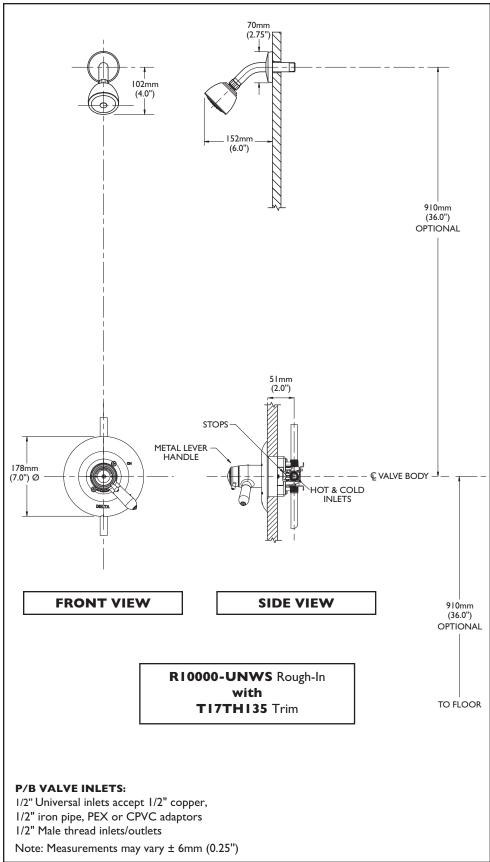


#### FLOWRATE vs PRESSURE





# MultiChoice<sup>™</sup> Universal Thermostatic Tub and Shower



Refer to www.specselect.com for individual models.

Note: Use this page front and back as a product submittal sheet.



### TO WHOM IT MAY CONCERN

Delta Faucet Company handshowers are certified as being compliant to the national consensus standard ASME A112.18.1/CSAB125.1 for Plumbing Supply Fittings. This standard is referenced in many state/provincial and city codes as well as the International Plumbing Code, the Uniform Plumbing Code and the Canadian Plumbing code.

The backflow protection provided in these hand showers is by means of two check valves which individually meet the requirements of ASME A112.18.3 Performance Requirements for Backflow Protection Devices and Systems in Plumbing Fixture Fittings, which is referenced in ASME A112.18.1/CSA B125.1. These check valves are listed as being in compliance with the ASME A112.18.3 standard, which requires that two such devices are required for suitable backflow protection in a finished product.

With this type of backflow protection these handshowers can be used with any valve which may or may not have its own backflow protection system and do not rely on additional devices such as vacuum breakers to be installed with them as the protection is integral and cannot be removed.

If you require any additional information, please contact us.

Yours sincerely,

Sally Remedios,

Manager, Product Compliance

Ph: 317 587 1270 Fax: 317 848 0750

E-mail sar@deltafaucet.com