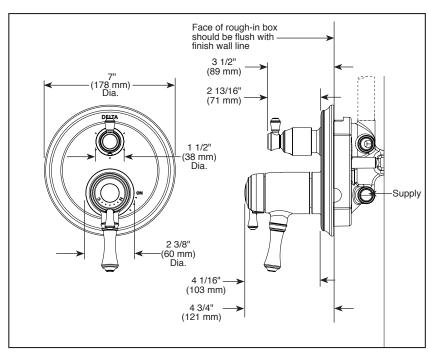


**Specific Features:** 



#### ▲ Designate Proper Finish Suffix





# INTEGRATED SHOWER DIVERTER TRIM

- Traditional Valve Trim with Three Function Diverter (T27T897)
- Traditional Valve Trim with Six Function Diverter (T27T997)
- Three Lever Handles

#### **FEATURES:**

- TempAssure® 17T Thermostatic bath mixing valve trim
- Three or six function diverter

#### **STANDARD SPECIFICATIONS:**

- Main control utilizes dual-function Thermostatic Valve cartridge
- $\blacksquare$  Thermostatic wax element maintains the outlet temperature to  $\pm 3.6\,^{\circ}\text{F}$
- For use with MultiChoice® Universal integrated shower diverter rough valve body (R22000 Series)
- Top handle controls diverter functions
- Bottom handle controls on/off and adjusts volume; dial controls temperature
- Field adjustable to limit bottom handle rotation into hot water zone
- Bottom handle 90° Maximum rotation
- Hot/cold indicator markings
- Three function diverter for 2 individual positions, 1 shared position
- For two individual functions, no shared functions, order additional RP71717
- Six function diverter for 3 individual positions, 3 shared positions
- For three individual functions, no shared functions, order additional RP71718
- 1/2" rough-in
- Cartridges included
- Standard installation allows up to 1-1/8" finished wall thickness
- Thick wall installation kit (RP90544♠) can be ordered to allow for up to 2-1/8" finished wall thickness
- Not recommended for tub spout applications

#### WARRANTY

- Lifetime limited warranty on parts (other than electronic parts and batteries) and finishes: or, for commercial users, for 5 years from date of purchase.
- 5 year limited warranty on electronic parts (other than batteries); or, for commercial users, for 1 year from the date of purchase. No warranty is provided on batteries.

#### **COMPLIES WITH:**

ASME A112.18.1 / CSA B125.1 Indicates compliance to ICC/ANSI A117.1

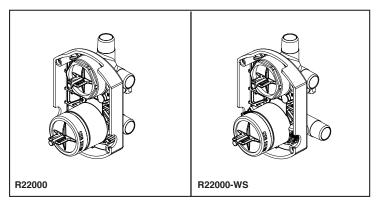
#### Maximum Flow Rate Guide

Waximum Tow Tate Guide							
Rough	Cartridge	Outlet	40 psi	60 psi	80 psi		
R22000	17T	Shower	5.9 gpm	7.2 gpm	8.3 gpm		
R22000-WS	17T	Shower	5.3 gpm	6.5 gpm	7.4 gpm		

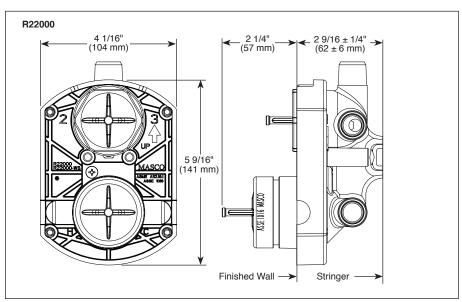
Based on 6 Setting Diverter

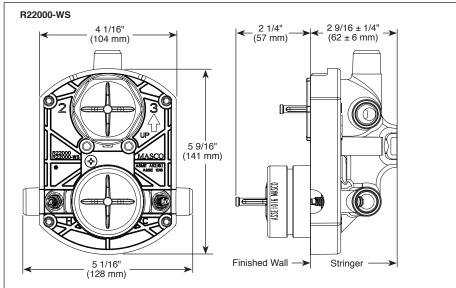


55 E 111th Street, Indianapolis, Indiana 46280 350 South Edgeware Road, St. Thomas, ON N5P 4L1 © 2016 Masco Corporation of Indiana



**Specific Features:** 







# MULTICHOICE® UNIVERSAL INTEGRATED SHOWER DIVERTER ROUGH

- R22000 (Shower Only)
- R22000-WS (Shower Only with Stops)

#### STANDARD SPECIFICATIONS:

- Forged brass body
- Back-to-Back installation capabilities
- Three port diverter.
- Can be tested with air (200 PSI) or water (300 PSI) without valve using supplied test cap
- Accepts Delta (3) three or (6) six function diverter cartridges plus all MultiChoice® cartridges.
- Plug provided for 3 setting diverter installation.
- Cartridges ship with trim
- Non-shared diverter cartridges also available (RP71717 and RP71718)
- 1/2" outlets and connections
- Universal type fitting and is 1/2" NPT male thread with 1/2" C.W.T. female sweat
- Sweat onto 1/2" C.W.T. or accepts 1/2" iron pipe, PEX or CPVC adapters
- Standard installation accommodates finished wall thickness up to 1 1/8"
- Thick wall installation kits can be ordered to allow for up to 2 1/8" finish wall thickness (order by valve type).
- 14 Series Monitor® with Diverter Trim Extension Kit available (RP90542▲)
- 17 Series Monitor® with Diverter Trim Extension Kit available (RP90543▲)
- TempAssure<sup>®</sup> Thermostatic with Diverter Extension Kit available (RP90544▲)
- Not recommended for tub spout applications
   Note: No tub outlet

Note: Should use proper fitting with each type (copper tubing, iron pipe, and pex fitting)

#### **WARRANTY**

- Lifetime limited warranty on parts (other than electronic parts and batteries) and finishes: or, for commercial users, for 5 years from date of purchase.
- 5 year limited warranty on electronic parts (other than batteries); or, for commercial users, for 1 year from the date of purchase. No warranty is provided on batteries.

#### **COMPLIES WITH:**

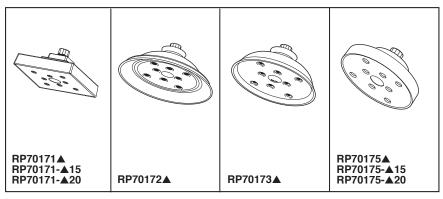
ASME A112.18.1 / CSA B125.1

Maximum Flow Rate Guide

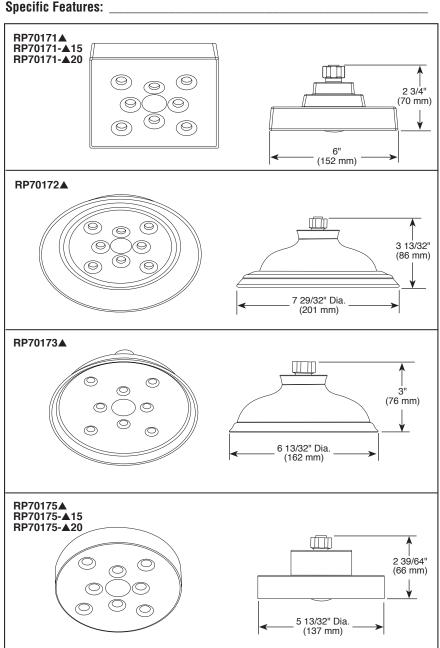
Waxiiiaiii lew rate Calde							
Rough	Cartridge	Outlet	40 psi	60 psi	80 psi		
R22000	13/14S	Shower	4.1 gpm	5.0 gpm	5.8 gpm		
	17S	Shower	4.7 gpm	5.8 gpm	6.7 gpm		
	17T	Shower	5.9 gpm	7.2 gpm	8.3 gpm		
R22000-WS	13/14S	Shower	3.9 gpm	4.8 gpm	5.6 gpm		
	17S	Shower	4.4 gpm	5.4 gpm	6.3 gpm		
	17T	Shower	5.3 gpm	6.5 gpm	7.4 gpm		

Based on 6 Setting Diverter





Submitted Model No.: **Specific Features:** 



▲ Designate Proper Finish Suffix

Delta reserves the right (1) to make changes in specifications and materials, and (2) to change or discontinue models, both without notice or obligation. Dimensions are for reference only. See current full-line price book or www.deltafaucet.com for finish options and product availability.

**O**DELTA

see what Delta can do

### WATER EFFICIENT **SHOWERHEADS**

■ H<sub>2</sub>Okinetic Technology<sup>®</sup>

#### STANDARD SPECIFICATIONS

- H<sub>2</sub>Okinetic spray
- Standard 1/2" pipe fitting
- Maximum 1.5 qpm @ 80 psi, 5.7 L/min @ 550 kPa (RP70171-▲15 & RP70175-▲15)
- Maximum 1.75 gpm @ 80 psi, 6.6 L/min @ 550 kPa (RP70171▲, RP70172▲, RP70173▲ & RP70175▲)
- Maximum 2.0 gpm @ 80 psi, 7.6 L/min @ 550 kPa (RP70171-▲20 & RP70175-▲20)

#### WARRANTY

- Lifetime limited warranty on parts (other than electronic parts and batteries) and finishes: or, for commercial users, for 5 years from date of purchase.
- 5 year limited warranty on electronic parts (other than batteries); or, for commercial users, for 1 year from the date of purchase. No warranty is provided on batteries.



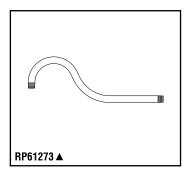
#### **COMPLIES WITH:**

- ASME A112.18.1 / CSA B125.1
  EPA WaterSense<sup>®</sup>

#### **Spray Patterns**



**Delta Faucet Company** 55 E. 111th Street, Indianapolis, IN 46280 350 South Edgeware Road, St. Thomas, ON NSP 4L1 © 2017 Delta Faucet Company





Showering Components

Submitted Model No.:\_ Specific Features: \_

# 4 1/2" (114 mm) 6 1/2 " (165 mm) 16" (406 mm)

#### STANDARD SPECIFICATIONS

- 16" long
- 1/2" IPS male threads

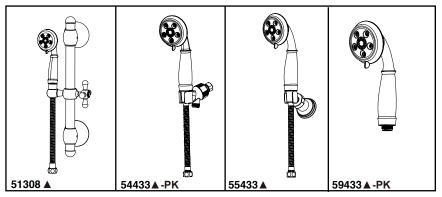
#### **WARRANTY**

- Lifetime Faucet and Finish Limited Warranty to the Original consumer purchaser to be free from defects in material and workmanship.
- 5 Year Limited Warranty for usage in all Industrial. Commercial and business applications.

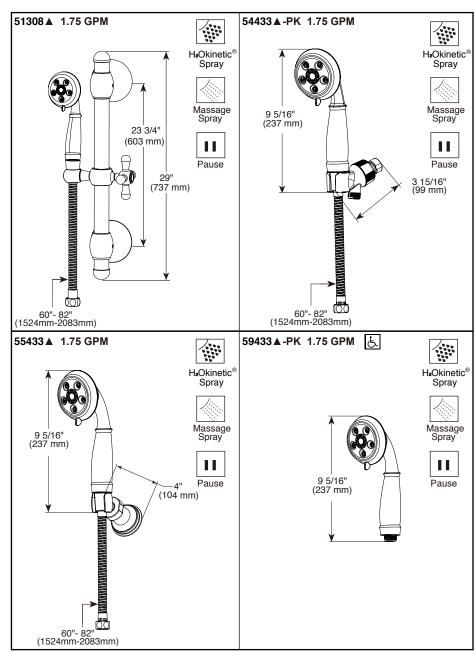
▲ Designate proper finish suffix



55 E. 111th Street, Indianapolis, Indiana 46280 350 South Edgeware Road, St. Thomas, ON N5P 4L1 © 2011 Masco Corporation of Indiana



**Specific Features:** 



▲ Designate proper finish suffix

Delta reserves the right (1) to make changes in specifications and materials, and (2) to change or discontinue models, both without notice or obligation. Dimensions are for reference only. See current full-line price book or www.deltafaucet.comfor finish options and product availability.



see what Delta can do

### **HANDSHOWER**

- H2Okinetic Technology® Handshower
- 29" Wall Bar, Wall mount or Shower Arm Mount
- Certified Dual Check Valves

#### **STANDARD SPECIFICATIONS:**

- Hand held shower with three settings –pause is a non-positive shut-off
- Adjustable shower arm mount for hands-free showering (54433-PK only)
- Wall bar with adjustable height handshower mount (51308 only)
- Adjustable wall mount of hands-free showering (55433 only)
- 60" -82" (1524 mm 2083 mm) metal stretchable hose
- Maximum 1.75 qpm @ 80 psi, 6.6 L/min @ 550 kPa
- ADA compliant hand shower when installed per accessibility guidelines of the act.

#### WARRANTY

- Lifetime limited warranty on parts (other than electronic parts and batteries) and finishes; or, for commercial users, for 5 years from the date of purchase.
- 5 year limited warranty on electronic parts (other than batteries); or for commercial users, for 1 year from the date of purchase. No warranty is provided on batteries



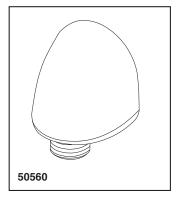
#### **COMPLIES WITH:**

ASME A112.18.1 / CSA B125.1 Indicates compliance to ICC/ANSI A117.1

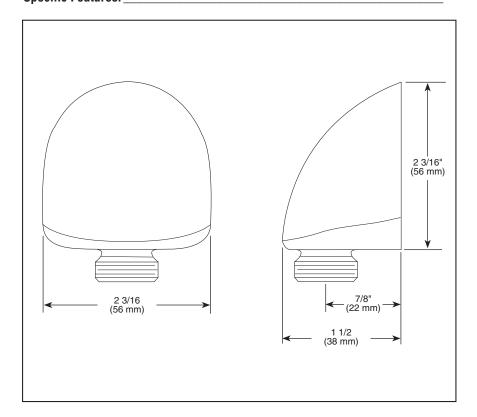
■ EPA WaterSense®

**Delta Faucet Company** 

55 E. I I I th Street, Indianapolis, IN 46280 350 South Edgeware Road, St. Thomas, ON N5P 4L1 © 2017 Delta Faucet Company







#### **STANDARD SPECIFICATIONS**

- Solid brass construction.
- 1/2" female NPT inlet.
- 1/2" male NPSM outlet for connecting to shower hoses.

#### **WARRANTY**

- Lifetime Faucet and Finish Limited Warranty to the original consumer purchaser to be free from defects in material and workmanship.
- 5 Year Limited Warranty for usage in all industrial, commercial and business applications.

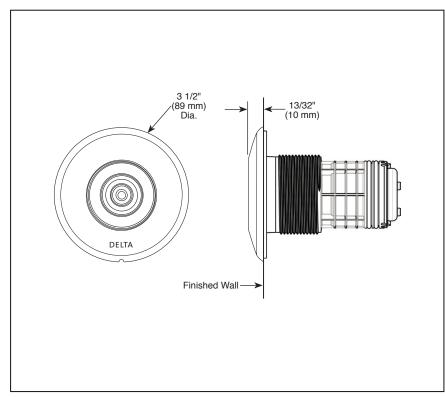
#### **COMPLIES WITH:**

• ASME A112.18.1 / CSA B125.1





Submitted Model No.:\_\_\_\_\_\_Specific Features:



▲ Designate proper finish suffix



## HYDRACHOICE™ ROUND BODY SPRAY TRIM

■ 1.0 GPM

#### **STANDARD SPECIFICATIONS**

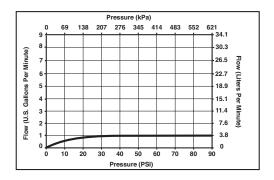
- Flush mount installation.
- Must also order rough (R50200) and spray heads (SH5000▲, SH5002▲, SH5003▲, or SH5005▲) separately.
- 1.0 gpm @ 80 PSI, 3.8 L/min @ 550 kPa.

#### **WARRANTY**

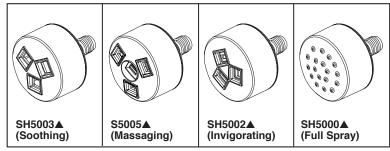
- Lifetime limited warranty on parts (other than electronic parts and batteries) and finishes: or, for commercial users, for 5 years from date of purchase.
- 5 year limited warranty on electronic parts (other than batteries); or, for commercial users, for 1 year from the date of purchase. No warranty is provided on batteries.

#### **COMPLIES WITH:**

ASME A112.18.1 / CSA B125.1

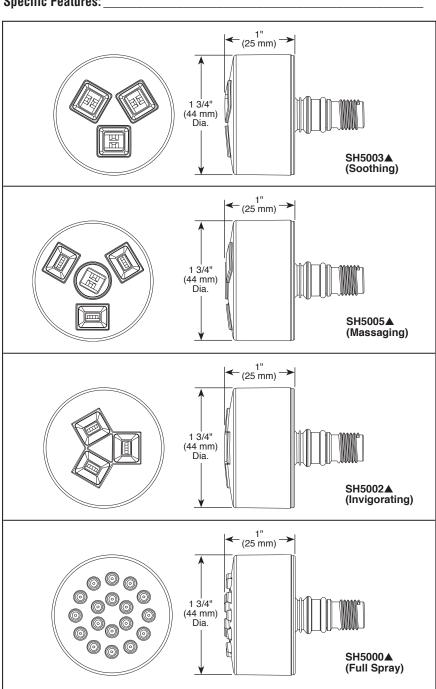








**Specific Features:** 



#### ▲ Designate proper finish suffix

Delta reserves the right (1) to make changes in specifications and materials, and (2) to change or discontinue models, both without notice or obligation. Dimensions are for reference only. See current full-line price book or www.deltafaucet.com for finish options and product availability.

#### STANDARD SPECIFICATIONS

- Must order rough (R50200) and trim (T50010▲ or T50210▲) separately.
- Spray head automatically extends 1 11/32" out of the wall when water is turned on.
- Spray heads are interchangeable by user.
- Spray heads adjust up to 50° in any direction once extended.
- HydraChoice<sup>™</sup> soothing, massaging, and invigorating spray heads feature H<sub>2</sub>Okinetic<sup>®</sup> Technology.
- HydraChoice™ full spray head features Touch-Clean® spray holes.

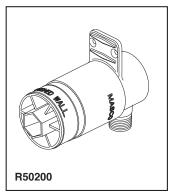
#### **WARRANTY**

- Lifetime limited warranty on parts (other than electronic parts and batteries) and finishes: or, for commercial users, for 5 years from date of purchase.
- 5 year limited warranty on electronic parts (other than batteries); or, for commercial users, for 1 year from the date of purchase. No warranty is provided on batteries.

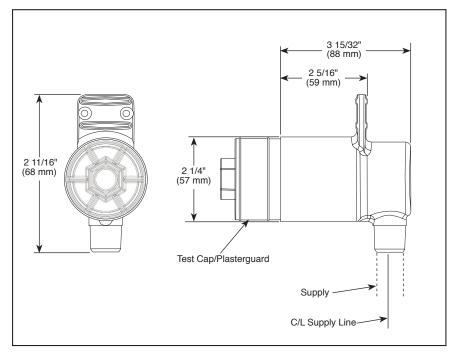
#### **COMPLIES WITH:**

ASME A112.18.1 / CSA B125.1





Submitted Model No.:	
Specific Features:	



▲ Designate proper finish suffix

# **O**DELTA

## HYDRACHOICE™ ROUGH VALVE BODY

- R50200 (Case Qty. 3)
- 1/2" Rough-In

#### **STANDARD SPECIFICATIONS**

- 2 9/16" thru hole in wall.
- Forged brass body.
- Includes test cap and plasterguard.
- Can be tested with air (200 psi) or water (300 psi) using supplied test cap.
- Accomodates up to 3" wall thickness.
- Must also order trim (T50010 ▲ or T50210 ▲) and spray heads (SH5000 ▲, SH5002 ▲, SH5003 ▲, or SH5005 ▲) separately.

#### **WARRANTY**

- Lifetime limited warranty on parts (other than electronic parts and batteries) and finishes: or, for commercial users, for 5 years from date of purchase.
- 5 year limited warranty on electronic parts (other than batteries); or, for commercial users, for 1 year from the date of purchase. No warranty is provided on batteries.

#### **COMPLIES WITH:**

ASME A112.18.1 / CSA B125.1

