

SPECIFICATIONS

The Dearborn True Blue Bath Waste shall be used in commercial and residential applications requiring a bath waste and overflow drain with integrated test features. Overflow and direct drain tee components shall come factory preassembled for added convenience. Overflow gasket shall be made of a high memory foamed rubber. Drain gasket shall be notched and undercut in order to wrap around direct drain tee and lock into place. This will prevent gasket from being knocked off during installation and remain secured to drain elbow regardless of orientation. Test plugs shall be quarter turn installation and must be removable and reusable. Overflow test plug shall be used to install the designer trim veneer with a quarter turn and will not require additional tools or screws, symmetrical design will eliminate the need for precise alignment.

APPROVALS AND LISTINGS

ASME A112.18.2-2015/CSA B125.2-15



Uniform Plumbing Code (UPC®)



`s_{м_г}

International Plumbing Code (IPC®)

National Plumbing Code of Canada

ASME A112.18.2-2015/CSA B125.2-15

Listed with Massachusetts Board of Plumbing

FEATURES AND MATERIALS

Finish Trim	Tool-Free, Screw-Free Installation
Test Plugs	Reusable, Quarter Turn Tool-Free Installation
Drain Gasket	Locking Rubber Gasket
Overflow Gasket	High Memory Foamed Rubber
Spud	Chrome Plated Brass

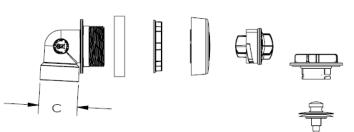
PERFORMANCE SPECIFICATIONS*

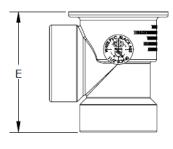
Test Plug Rating	40 FT Head, 17 PSI
Drain Flow Rate	Min. 7 GPM Max. 15.8 GPM depending on finish
Overflow Flow Rate	4.40 GPM

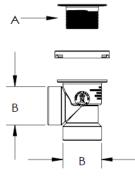
*Contact Technical@Oatey.com for specific flow rates.

Job Name Location		Item #		
Engineer	_ Contractor			
P0 #	Tag			
Representative				









DIMENSIONS

[A]:	Drain / Spud Thread	1.5" – 11.5 NPSM
[B]:	Inner Diameter	1.5" SCH 40 Pipe
[C]:	Inner Diameter	1.5" SCH 40 Pipe
[E]:	Total Height	3.505"

Access BIM/Revit content through www.oatey.com



PRODUCT SELECTOR

TRUE BLUE® BATH WASTE DIRECT DRAIN HALF KIT						
\checkmark	Product Number	Material	Stopper Style	Finish	Drain Spud Material	Test Plugs Included
	A9960CPD	ABS	UNI-LIFT	CHROME	CHROME PLATED BRASS	YES
	P9960CPD	PVC	UNI-LIFT	CHROME	CHROME PLATED BRASS	YES

Access BIM/Revit content through www.oatey.com