

# **SPECIFICATIONS**

## REEF™ SINGLE HANDLE LAVATORY FAUCET

#### Model

D222533

## **Design Features**

- · Ceramic disc valve
- 5 1/4" high spout, 3 7/8" spout length
- · Metal lever handle
- · With 50/50 touch-down drain assembly
- 4" deck plate DA607568 sold separately for single hole mounting
- 1.2gpm (4.5L/min) maximum flow rate @60 psi
- Meets CEC Requirement

#### **Standards**



NSF/ANSI 372

• NSF/ANSI 372



• ASME A112.18.1M/A112.18.1



· ADA Accessibility Guidelines for Buildings and Facilities -309.4 Operation for Operable Parts

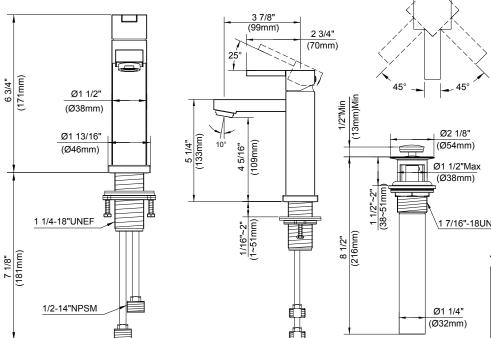
·WaterSense Pending

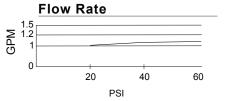
#### Warranty

Submittal Information: Job Name: .

Contractor: \_

Danze products are covered by a manufacturer's limited "lifetime" warranty for manufacturing defects.

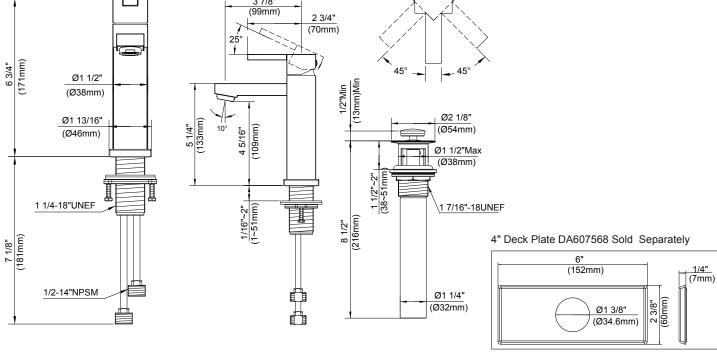






# **Finishes Available**

- · Chrome
- · Other: Refer to Price List for additional finish



Location: -

Contact #: \_