

FLOOR | WALL

KONCRETE™

GLAZED CERAMIC with REVEAL IMAGING®





Affordable Style

Bring home the perfect blend of soft cement and fabric visuals with Koncrete". This modern aesthetic offered in a balanced, neutral color palette is perfect for bringing out the softer side of minimalism. Paired with the coordinating geo-patterned Maderno or Catena accents, you'll transform your space into the perfect gathering spot for friends and family.

CONCRETE AND FABRIC CHIC

- Soft concrete and fabric looks perfectly blended in a stylish color palette
- Modern design is ideal for elevating the space on a budget

CONTEMPORARY LIFESTYLE

- Complete floor, wall, mosaic and trim offering including a 4 x 12 wall tile
- Decorative wall accent offered in two geo-pattern designs in warm and cool tones

POST-CONSUMER RECYCLED MATERIALS









REVEAL IMAGING®

All or select items within this series meet the requirements for these qualifications. For more information visit daltile.com.



Walls Floors Countertops W

GLAZED CERAMIC FLOOR TILE









2 x 2 GLAZED CERAMIC MOSAIC








WHITE KC01

BEIGE KC02

GREIGE KC03



GREY KC04

KONCRETE™

GLAZED CERAMIC with REVEAL IMAGING®

10 x 14 GLAZED CERAMIC WALL TILE










WHITE KC01

BEIGE KC02

GREIGE KC03

GREY KC04

4 x 12 GLAZED CERAMIC WALL TILE









WHITE KC01

BEIGE KC02

GREIGE KC03

4 x 12 DECORATIVE WALL ACCENTS









WARM MADERNO KC06 (Coordinates with KC02 & KC03)

COOL MADERNO KC05 (Coordinates with KC01 & KC04)

WARM CATENA KC08 (Coordinates with KC02 & KC03)

COOL CATENA KC07 (Coordinates with KC01 & KC04)

KONCRETE™

GLAZED CERAMIC with REVEAL IMAGING®

SIZES

		Thickness	Sq. Ft./ Carton	Pieces/ Carton
12 x 24 Floor Tile	(11-9/16" x 23-3/8") (29.40 cm x 59.30 cm)	3/8"	15.04	8
18 x 18 Floor Tile	(17-1/2" x 17-1/2") (44.45 cm x 44.45 cm)	5/16"	17.04	8
12 x 12 Floor Tile	(11-13/16" x 11-13/16") (30.00 cm x 30.00 cm)	5/16"	14.55	15
10 x 14 Wall Tile	(9-13/16" x 13-15/16") (24.99 cm x 35.40 cm)	5/16"	14.25	15
4 x 12 Wall Tile	(4-1/4" x 12-7/8") (10.91 cm x 32.77 cm)	5/16"	10.64	28
4 x 12 Decorative Wall Accent	(4-1/4" × 12-7/8") (10.91 cm × 32.77 cm)	5/16"	N/A	28
2 x 2 Mosaic (Dot-mounted on 12" x 24" Sheet)	(12" x 24" Sheet) (30.48 cm x 60.96 cm Sheet)	1/4"	24.00	12

APPLICATIONS

	Target DCOF wet	Suitable
Dry & Level – Interior Floor	N/A	✓ †
Wet & Level – Interior Floor	≥ 0.42	✓ †
Shower Floors (Residential or Light Commercial)	≥ 0.42	√ *
Exterior Floor Applications (including pool decking & other wet areas with minimal footwear)	≥ 0.60	
Ramps & Inclines	≥ 0.65	
Walls/Backsplashes	N/A	✓
Countertops	N/A	✓ †
Pool Linings	N/A	√ *

A DCOF value of \geq 0.42 is the standard for tiles specified for level interior spaces expected to be walked upon when wet, as stated in ANSI A1371-2012, Section 9.6. For more information about DCOF and the DCOF AcuTest", visit daltile.com/DCOF.

APPLICATION NOTES:

Suitable for exterior applications in non-freezing climates, when proper installation methods are followed.

- [†] Wall tile not suitable for this application.
- * Mosaic tile only

DESIGNED TO HELP EARN LEEDTM CREDITS. For more detailed information, visit daltilegreenworks.com.

TRIM

	Туре	Number	Size	Pieces/ Carton
	Floor Bullnose	P-43C9	3 x 12	22
	Wall Bullnose (10" side)	S-4310	3 x 10	54
	Wall Bullnose Corner	SN-4310	3 x 3	32
	Quarter Round	A-106	1 x 6	152
\bigcirc	Quarter Round Corner	UC-106	1 x 1	40
	a 12" Jolly	S-1/212J	1/2 x 11-15/16	12

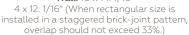
INSTALLATION

Grout Joint Recommendation Shade Variation

High (V3)

Floor: 3/16" (Overlap should not exceed 33% when installing tile with a length 15" or greater in a staggered brick-joint pattern.)

Wall: 10 x 14: 1/16"



Mosaic: 1/8"

PERFORMANCE CHARACTERISTICS

	ASTM#	Floor Result	Wall Result	Mosaic Result
Water Absorption	C373	< 7.0%	< 20.0%	< 3.0%
Breaking Strength	C648	> 250 lbs	120-230 lbs	> 250 lbs
Scratch Hardness	MOHS	7.0	4.0-6.0	7.0
Chemical Resistance	C650	Resistant	Resistant	Resistant
Abrasion Resistance	C1027	3	N/A	3

For additional information on test results, visit us at: daltile.com/information/TestResults.

NOTES

Since there are variations in all fired ceramic and natural products, tile and trim supplied for your particular installation may not match samples. Final confirmation should be made from actual tiles and trim prior to installation. Manufactured in accordance with ANSI A137.1 standards

Not for use on ramps. Water, oil, grease, improper drainage and certain footwear can create slippery conditions. Floor applications expected to be exposed to these conditions require extra caution in product selection.

For additional information refer to "Factors to Consider" at: daltile.com/Factors.

Special consideration needs to be given when installing tiles greater than 15 inches. Please refer to daltile.com/LargeTiles for more information.

7834 C.F. Hawn Freeway, Dallas, Texas 75217 | 1.800.933.TILE

To view the complete collection of Daltile® products and information, visit our website at daltile.com.

