

FLOOR

STONE LOOK

ASSEMBLE[™]

STONE ATTACHÉ[®] COLLECTION - COLORBODY[®] PORCELAIN



FLOOR ASSEMBLE[™]

STONE ATTACHÉ[™] COLLECTION - COLORBODY[™] PORCELAIN

Gather Up Glamour

With Assemble^{**}, every piece comes together to create the perfect design. This collection is comprised of stone-looks that construct unique visuals. Offered in large-format sizes and grey tones, Assemble provides a contemporary and modern expression to your space.

- DIMENSIONAL DEPTH
 - This unique look combines terrazzo an agglomerated visual to the beauty of Natural Stone
 - Floor tile offered in two different finishes
- SEAMLESS DESIGN
 - Large-format sizes in 30 x 60 and 30 x 30 generate an uninterrupted look
 - Coordinating 2 cm paver tiles in a 32 x 32 size integrate the indoors with the outdoors



L FEAT MADE IN HE U.S.A LARGE ORMAT RRA77 PAVER

**

STONE

LOOK

1-11

EE CHARTS FOR FULL

FLOOR ASSEMBLE[™]

STONE ATTACHÉ[™] COLLECTION - COLORBODY[™] PORCELAIN



COLOR PALETTE









MAGISTRATE



FLOOR TILE



MAGISTRATE AS11




EMISSARY AS12



2CM FLOOR TILE - TEXTURED




MAGISTRATE AS11



EMISSARY AS12

2 x 2 MOSAIC



PROXY AS10







MAGISTRATE AS11





EMISSARY AS12







WATERPROOF

STAINPROOF

DENTPROOF

VISIT THE WHY TILE PAGE AT WWW.DALTILE.COM FOR A COMPLETE LIST OF QUALIFICATIONS AND EXCLUSIONS.

SIZES

		Thickness	Sq. Ft./ Carton	Pieces/ Carton
30 x 60 Floor Tile	(29-1/2" x 59-1/16") (74.90 cm x 150.00 cm)	7/16"	24.22	2
32 x 32 Paver Tile	(31-5/16" x 31-5/16") (79.50 cm x 79.50 cm)	13/16" (2 cm)	6.89	1
30 x 30 Floor Tile	(29-3/8" x 29-3/8") (74.50 cm x 74.50 cm)	3/8"	12.12	2
12 x 24 Floor Tile	(11-11/16" x 23-7/16") (29.65 cm x 59.50 cm)	3/8"	11.64	6
	(11-11/16" x 11-11/16" Sheet)) (29.65 cm x 29.65 cm Sheet)	3/8"	3.88	4

APPLICATIONS

	Target DCOF wet	Suitable
Dry & Level – Interior Floor	N/A	\checkmark
Wet & Level – Interior Floor	≥ 0.42	\checkmark
Shower Floors (Residential or Light Commercial)	≥ 0.42	✓*
Exterior Floor Applications (including pool decking & other wet areas with minimal footwear)	≥ 0.60	v **
Ramps & Inclines	≥ 0.65	
Walls/Backsplashes	N/A	~
Countertops	N/A	~
Pool Linings	N/A	✓*

A DCOF value of ≥0.42 is the standard for tiles specified for level interior spaces expected to be walked upon when wet, as stated in ANSI A137.1-A326.3. For more information about DCOF and the DCOF AcuTest", visit daltile.com/DCOF.

APPLICATION NOTES:

Suitable for exterior applications in freezing and non-freezing climates, when proper installation methods are followed.

* Mosaic tile only

** 2 cm only

INSTALLATION Grout Joint Recommendation Shade Variation Floor: 1/8" (3/16" when installing tile with a length 15" or greater in a staggered brick-joint pattern; overlap should not exceed 33%.) Random (V4) Mosaic: 1/8" Random (V4)

PERFORMANCE CHARACTERISTICS

	ASTM#	Floor Result	Mosaic Result
Water Absorption	C373	< 0.5%	< 0.5%
Breaking Strength	C648	> 275 lbs > 1000 lbs (2cm)	> 275 lbs
Scratch Hardness	MOHS	8.0	8.0
Chemical Resistance	C650	Resistant	Resistant
Abrasion Resistance	C1027	N/A	N/A

For additional information on test results, visit us at: daltile.com/information/TestResults.

NOTES

Since there are variations in all fired ceramic and natural products, tile and trim supplied for your particular installation may not match samples. Final confirmation should be made from actual tiles and trim prior to installation. Manufactured in accordance with ANSI A137.1 standards.

Not for use on ramps. Water, oil, grease, improper drainage and certain footwear can create slippery conditions. Floor applications expected to be exposed to these conditions require extra caution in product selection.

For additional information refer to "Factors to Consider" at: daltile.com/Factors.

Special consideration needs to be given when installing tiles greater than 15 inches. Please refer to daltile.com/LargeTiles for more information.

Manufacturer Advisory: All tile is measured by the DCOF AcuTest" method. Tiles with DCOF values <0.42 are not recommended for use in areas with wet or slippery conditions. For more information, see ANSI standard A137.1 section 6.2.2.1.10, available at www.tileusa.com.

Special care should be taken when grouting with dark pigmented colors. A grout release is recommended to prevent finely powdered pigments from lodging in the pores of the surface. Use of a latex modified thin-set is recommended for installation.





All or select items within this series meet the requirements for these qualifications. For more product information, visit daltile.com.





7834 C.F. Hawn Freeway, Dallas, Texas 75217 | 1.800.933.TILE

To view the complete collection of Daltile[®] products and information, visit our website at daltile.com.

