

San Elijo™

Two Handle Lavatory Wall Faucet Trim Only

Features

- 25+ artisan finishes including 12 PVD finishes
- · All brass construction
- 1.2gpm (4.5 L/min) max flow rate
- · Rough valve (VL-R) sold separately



TO-V3802-7 TO-V3802X-7 TO-V3802XT-7 TO-V3802XT-7 TO-V3802-9 TO-V3802X-9 TO-V3802XT-9

Certies by ICC-ES

TO-V3802-7-SN shown

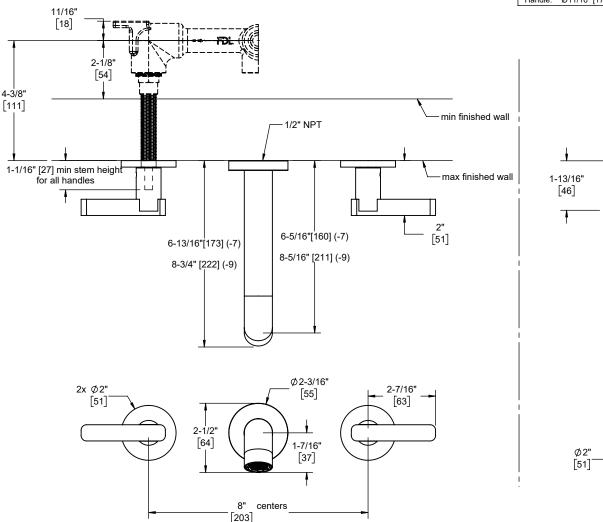
Codes/Standards Applicable

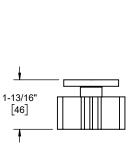
Product meets or exceeds the following:

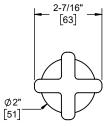
- ASME A112.18.1/CSA B125.1
- NSF 61, NSF 372, CEC & DOE
- EPA WaterSense
- · Commonwealth of MA
- · ADA compliant (lever handles only)

TO-V3802X

TO-V3802XT







Dimensions are inches, rounded to 1/16" [Dimensions in brackets are mm, rounded to 1mm]