

CONTACT ORDERING CODE



WEPLIGHT

# Canopy, Track **SW WD E26**





WEP Light (Wood Ecological Project) is designed, handcrafted in Argentina and assembled in the USA. A two-sided wood veneer section is fused with a malleable center panel for strength and flexibility to create a work of art in a variety of styles and sizes. A plethora of colors for interior and exterior of the shade are offered. Acoustic WEP lights are offered in multiple shapes and sizes and are NRC rated by a third-party lab for absorption efficiency. The natural recycled wood in many finish options, is complimented by a natural Argentinian lamb's wool inner shade for superior absorption. Factory assembly for most shades.

- Sustainable, recycled, reconstructed wood veneer
- Factory assembled shades with some exceptions due to size

- Bayonet with 108" cord, field adjustable
- Optional track mounting options: Global Trac Systems, GEO track, ECO track / HALO® Power Trac track, and Zonyx track.
- Renata 30: 2.42 lbs.
- Renata 30G: 14.77 lbs.
- Renata 32: 3.3 lbs.
- Renata 56: 5.4 lbs. - Renata 80: 8.37 lbs.
- Renata 98: 10.47 lbs.
- Renata 116: 17.63 lbs.

## LISTINGS

- ULus listed to UL1598 (suitable for indoor use and dry locations only)
- cUL listed to CSA C22.2 #250.0

ORDERING CODE			LM-79
SERIES	WEP	wep pendant	
TYPE	REN	renata	
SIZE	30 30G <sup>3,4</sup> 32 56 80 <sup>3</sup> 98 <sup>3,4</sup> 116 <sup>3,4</sup>	30 pendant, 1 x light source 30 group pendant, 7 x light source 32 pendant, 1 x light source 56 pendant, 1 x light source 80 pendant, 1 x light source 98 pendant, 3 x light source 116 pendant, 3 x light source	
LIGHT SOURCE	LE26⁵ LLED	E26 socket LED, 1000 lm	
сст	30K 35K 3018 Not applicable to	3000K, static white LED 3500K, static white LED 3000K, dim to 1800K, warm dim LED LE26 option. Do not include in LE26 ordering code.	
CRI	90 <sup>1</sup> 95 <sup>2</sup> Not applicable to	90 CRI, static white 95 CRI, warm dim LE26 option. Do not include in LE26 ordering code.	
MOUNTING OPTION	PBK PMC PWH ECOBK ECOMC ECOWH GEOBK GEOMC GEOWH ZONMC	canopy, black with black cable canopy, matte chrome with black cable canopy, white with white cable ECO/HALO black with black cable ECO/HALO matte chrome with black cable ECO/HALO white with white cable GEO black with black cable GEO matte chrome with black cable GEO matte chrome with black cable GEO watte with white cable GEO watte with white cable Zonyx matte chrome with black cable	
OUTER SHADE COLOR	ASH BCH BLU EBY GRN GYO OCH PGR PTB RED RED TRC WHT WNG YLW LPT VLT	ash beech blue ebony green grey oak ocher pale green petiribi red rose teracotta white wenge yellow light petrol violet	
INNER SHADE	ASH BCH BLU EBY GRN GYO OCH PGR PTB	ash beech blue ebony green grey oak ocher pale green petiribi	

### ORDERING CODE

COLOR

Follow the steps to specify your fixture, example: WEP - REN - 56 - LLED - 30K - 90 - ECOBK - PTB - ASH

ROS TRC WHT

WNG YLW LPT VLT

rose teracotta white

wenge yellow light petrol violet

10%

5%

- NOTES

  1. 90 CRI for static white only.

  2. 95 CRI for warm dimming only.

  3. 30G, 80, 98 & 116 available in PBK mounting only.

  4. 30G, 98 & 116 available in LE26 light source only.

  5. 15W E26 socket available, use base option code LE26-15.

### CCT AT LIGHT LEVEL (%LF) FOR WARM DIM LED %I F CCT 3000 50% 2800 25% 2300

1900

1800

# **COLOR OPTIONS**















Green

GNR



Yellow

YLW





White

WHT



Blue

BLU



Grey Oak GYO

Ebony EBY





Beech

BCH

Ash

ASH

Red

RED

Pale Green PGR



Light Petrol

LPT



Ocher

OCH



Teracotta

TRC



Rose

ROS



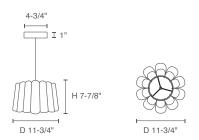


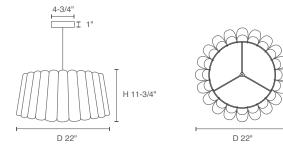
VLT

# LIGHT SOURCE

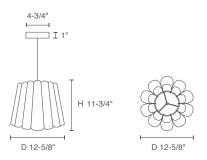
Light Source	LLED - Static White LED	LLED - Warm Dim LED	LE26 - E26 Socket
Performance			
LED	Cree CMT 1420	Luminus CDM-9	Lamp Dependant
Lumens	1150 lm	850 lm	
CCT	3000K or 3500K	3000K to 1800K	
SDCM	2-Step MacAdam Ellipse	3-Step MacAdam Ellipse	
CRI	>90	>95	
Lumen Maintenance	L <sub>90</sub> > 41,500 hours	L <sub>70</sub> > 54,000 hours	
Technical Specs			
Socket Listing	Integrated LED module	Integrated LED module	Medium E26 base socket
	ETLus Listed to UL1598, and UL1574	ETLus Listed to UL1598, and UL1574	ETLus Listed to UL1598, and UL1574
	(Suitable for dry locations only)	(Suitable for dry locations only)	(Suitable for dry locations only)
	cETL Listed to CSA C22.2 #250.0 and #9.0	cETL Listed to CSA C22.2 #250.0 and #9.0	cETL Listed to CSA C22.2 #250.0 and #9.0
	ı	1	
Mounting			
Canopy	120-277Vac, 50/60Hz input	120-277Vac, 50/60Hz input	120Vac input
	14.3W, 14.9VA	15.6W, 16.1VA	100W, 100VA (max 100W lamp)
	Tri-mode dimming (Triac, ELV and 0-10V)	Tri-mode dimming (Triac, ELV and 0-10V)	Dimmable (with compatible lamp)
Line Voltage Track	120Vac, 50/60Hz input	120Vac, 50/60Hz input	120Vac input
	14.3W, 14.9VA	15.6W, 16.1VA	100W, 100VA (max 100W lamp)
	Triac and ELV phase dimming	Triac and ELV phase dimming	Dimmable (with compatible lamp)
	Connects to line voltage adapter (ECO, GEO, Zonyx)	Connects to line voltage adapter (ECO, GEO, Zonyx)	Connects to line voltage adapter (ECO, GEO, Zonyx)
Warranty			
	5 year limited fixture warranty	5 year limited fixture warranty	1 year limited fixture warranty

## **MOUNTING OPTIONS**



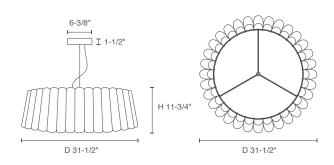


## **RENATA 30**

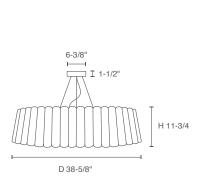


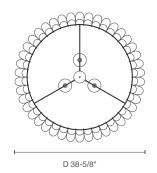
**RENATA 56** 

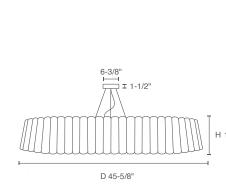
**RENATA 80** 

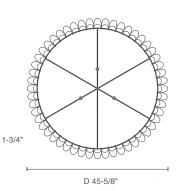


**RENATA 32** 



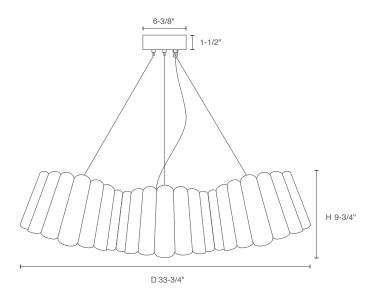






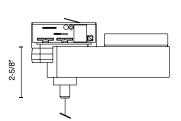
**RENATA 98** 

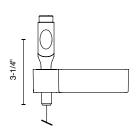
**RENATA 116** 



BRUCK







LLED-ECO

**LLED-GEO** 

**LLED-ZONMC**